函飾副面。 Bläÿneÿ

2024/25 – 2027/28 DELIVERY PROGRAM & 2024/25 OPERATIONAL PLAN

BLAYNEY SHIRE COUNCIL REPORT TO THE COMMUNITY

Acknowledgement

Here in Blayney Shire, we gather on Wiradjuri country on which members and elders of the local indigenous community and their forebearers have been custodians for many centuries and on which aboriginal people have performed age old ceremonies of celebration, initiation and renewal, we acknowledge their living culture and their unique role in the region.



Published by Blayney Shire Council Front Cover Photo by Stephanie Cook

2024/25-2027/28 Delivery Program & 2024/25 Operational Plan

Adopted 25 June 2024

For more information: 91 Adelaide St PO Box 62 BLAYNEY NSW 2799 Phone 02 6368 2104 https://www.blayney.nsw.gov.au

© Blayney Shire Council. You may copy, distribute and otherwise freely deal with this publication for any purpose, provided that you attribute Blayney Shire Council as the owner.

Disclaimer: The information contained in this publication is based on knowledge and understanding at the time of writing. However, because of advances in knowledge, users are reminded of the need to ensure that information upon which they rely is up to date and to check currency of the information with the appropriate officer of Blayney Shire Council or the user's independent adviser.

Table of Contents

OUR ELECTED MEMBERS	5
OVERVIEW OF BLAYNEY SHIRE	6
COUNCIL'S GUIDING PRINCIPLES	7
ORGANISATIONAL STRUCTURE	8
How Council Works	9
FINANCIAL SUSTAINABILITY UPDATE	
OPERATIONAL BUDGET SUMMARY	
CAPITAL BUDGET SUMMARY	
Executive Services	
Human Resources	
Rısk	
Administration & Customer Services	
FINANCE	
INFORMATION TECHNOLOGY	
VILLAGE ENHANCEMENT PROGRAM	
Tourism	
BLAYNEY SHIRE VISITOR INFORMATION CENTRE	
Blayney Shire Community Centre	
BLAYNEY OOSH SERVICES	
Blayney Library	
YOUTH DEVELOPMENT	
CENTREPOINT SPORT & LEISURE	
Sports and Oval Facilities	
Parks and Open Spaces	
ROADS	25
LOCAL ROADS – SEALED	
LOCAL ROADS – UNSEALED	
REGIONAL ROADS	
State Roads	
Street Lighting	
FOOTPATHS	
Asset Management	
SEWERAGE SERVICES	
Blayney Waste Facility	
ANIMAL CONTROL	-
TOWN PLANNING	
CEMETERIES	
HEALTH & FOOD CONTROL	
Priority Weeds	
CONTRIBUTIONS TO EMERGENCY SERVICES	
Community Financial Assistance Program – s.356 Donations	
FRAMEWORK – COMMUNITY STRATEGIC PLAN (CSP)	
Our Vision	
Our Values	
BLAYNEY SHIRE COUNCIL FUTURE DIRECTIONS	41
INTRODUCTION – WHAT IS THE DELIVERY PROGRAM?	/)
INTRODUCTION – WHAT IS THE DELIVERT I ROOMANY	

FUTURE DIRECTION 1 - MAINTAIN AND IMPROVE PUBLIC INFRASTRUCTURE AND SERVICES43
FUTURE DIRECTION 2 – BUILD THE CAPACITY AND CAPABILITY OF LOCAL GOVERNANCE AND FINANCE45
FUTURE DIRECTION 3 – PROMOTE BLAYNEY SHIRE TO GROW THE LOCAL AND VISITOR ECONOMY47
FUTURE DIRECTION 4 – ENHANCE FACILITIES AND NETWORKS THAT SUPPORT COMMUNITY, SPORT, HERITAGE AND CULTURE
FUTURE DIRECTION 5 – PROTECT OUR NATURAL ENVIRONMENT
RESOURCING STRATEGY
REVENUE POLICY
INCOME STATEMENT – 4 YEARS
HOW COUNCIL RAISES ITS REVENUE FROM RATEPAYERS73
RATES AND ANNUAL CHARGES76
Rating Structure for the 2024/25 Rating Year
APPENDIX – 2024/25 SCHEDULE OF FEES AND CHARGES

Our Elected Members



Blayney Shire Council consists of seven Councillors who equally represent the entire Local Government Area. The Mayor and Deputy Mayor are nominated and elected by their fellow Councillors.

Local Government elections were held on Saturday 4 December 2021. The next Local Government Elections are scheduled to be held on Saturday 14 September 2024. It is compulsory for all residents within the Council area to vote if their names appear on the electoral roll.

Non-resident property owners may vote if they make application for their names to be included on a non- residential roll.

Councillors are always happy to hear from members of the community about issues of interest and concern.

Overview of Blayney Shire

Blayney Shire Council encompasses the townships of Blayney, Carcoar (the third oldest inland settlement in New South Wales), the national trust designated village of Millthorpe and the smaller villages and localities of Lyndhurst, Mandurama, Garland, Kings Plains, Burnt Yards, Browns Creek, Caloola, Forest Reefs, Shaw, Gallymont, Errowanbang, Hobbys Yards, Moorilda, Panuara, Tallwood, Barry, Neville and Newbridge.

The main town in the Shire is Blayney, situated some 37km west of Bathurst, around 34.1km south of Orange and approximately a 3-hour drive to the outer suburbs of Sydney.

The Blayney Shire encompasses approximately 1,524.7 square kilometres of well-watered, gently undulating to hilly country on the Central Tablelands.

Much of the land is elevated, at over 900 metres above sea level, with the climate being partially suitable for cool climate crops and trees.

Blayney Shire is predominately rural in nature, fostering primary industries such as forestry, dairying, beef, lamb, wool, viticulture, orchards, potatoes, canola and other grains. Mining is also a key industry and the area is also home to other industrial activities such as manufacturing, transportation and food processing.

The resident population of the Blayney LGA is 7,497 (Census 2021).

Total economic output for the Blayney LGA is estimated at \$2.06B and it supports 3,495 jobs.



The Local Government Act requires Council to carry out its functions in a way to support local communities to be strong, healthy and prosperous.

The following general principles apply to the core functions of Council:

- Provide strong effective representation, leadership, planning and decision-making.
- > Carry out functions that provide the best possible value for residents and ratepayers.
- Plan strategically, using the Integrated Planning and Reporting (IP&R) framework, for the provision of effective and efficient services and regulation to meet the diverse needs of the local community.
- Apply the IP&R framework in carrying out functions to achieve desired outcomes and continuous improvements.
- Work co-operatively with other councils and the State government to achieve desired outcomes for the local community.
- Manage lands and other assets so that current and future local community needs can be met in an affordable way.
- > Work with others to secure appropriate services for local community needs.
- > Act fairly, ethically and without bias in the interests of the local community.
- Be responsible employers and provide a consultative and supportive working environment for staff.

The following principles apply to decision-making by Council:

- Recognise diverse local community needs and interests.
- Consider social justice principles.
- > Consider the long term and cumulative effects of actions on future generations.
- > Consider the principles of ecologically sustainable development.
- > Be transparent and decision-makers will be accountable for decisions.
- > Promote community participation by actively engaging with the local community.

The following principles of sound financial management apply to Council:

- Spend in a responsible and sustainable manner, aligning general revenue and expenses.
- Invest in responsible and sustainable infrastructure for the benefit of the local community.
- Have effective financial and asset management, including sound policies and processes for the following:
 - o performance management and reporting,
 - o asset maintenance and enhancement,
 - o funding decisions,
 - o risk management practices.
- Have regard to achieving intergenerational equity, including ensuring policy decisions are made after considering their financial effects on future generations and that the current generation funds the cost of its services.

Organisational Structure



Blayney Shire Council

General Manager

- Executive Services
- Councillors
- Human Resources
- Risk/WHS
- Project Management
- Community and Economic Development
- Civic Functions/Council Events
- Australia Day
- Community Engagement
- Tourism
- Media/PR and
- Communications



- Building Maintenance
- Stores
- Works Depot

8 | Page

How Council Works

The powers of Council are derived from the Local Government Act 1993 and other legislation enacted by the Parliament of NSW. The Local Government Act and its Regulations serve as an administrative and structural blueprint for all New South Wales Councils.

Local government elections were held in December 2021, electing seven Councillors to Blayney Shire Council. The next Local Government election is scheduled for 14 September 2024. These elected representatives meet regularly at formal Council meetings to make decisions on policies and other important issues. Council employees implement these decisions. There are also a number of committees that comprise of Councillors and Council employees. These committees also meet regularly and make recommendations to Council.

It is the responsibility of Councillors to make decisions on all areas of policy and budget priorities, including the level and extent of works and services to be provided throughout the year. These decisions are adopted through a majority voting system, with each Councillor having one vote.

The General Manager is the chief administrative officer and is appointed by Council. The responsibilities of this position include the overall administration of the Council organisation and employee matters, management of the Council's financial affairs, the implementation of policies and advising Council on all aspects of local government.

Council's main sources of revenue are rates, government grants, interest earned on investments, fees and other charges. This income is used to provide a range of services.

Meetings Open to the Public

Monthly Council Meetings are usually held on the third Tuesday of each month at 6.00pm. Members of the public are welcome and encouraged to attend regular Council meetings (or can view each meeting online via a livestream).

The Chairperson of the Council meetings is the Mayor, or Deputy Mayor if the Mayor is absent. The General Manager and Executive Team attend these meetings and, if needed, provide additional information on matters being considered.

Public Forums

Public forums provide an ideal opportunity for our community to raise issues with Councillors during a Council meeting regarding a specific item on the agenda.

Each speaker has five minutes to address Council.

Each year, the Delivery Program will be reviewed as part of the development of the Operational Plan and these are publicly exhibited seeking feedback and input from the community. Council welcomes feedback on the Delivery Program and Operational Plan, and the services it provides.

All community members are invited and encouraged to express their views, either in writing or by talking to Councillors or Council staff.

Financial Sustainability Update

Over a number of years Council has experienced costs increasing faster than revenue growth. Following a financial sustainability review and implementation of recommendations of this review, Council sought a Special Variation (SV) to its rates to fully address the growing forecast deficits in the Long Term Financial Plan.

It was also recognised that Council faced significant financial sustainability challenges in the General Fund and it was not possible to 'do nothing'. Council has sought to implement a range of measures to address the poor financial outlook. This was critically important because the General Fund contains provision for all Council services, apart from sewerage, and the funding available supports the maintenance and renewal of critical assets such as roads, bridges, pathways, kerbs, stormwater drains and public buildings.

To address these challenges and build Council to a position of long term financial sustainability, following community engagement in November – December 2023, Council lodged an application for a Special Variation to IPART in February 2024 of 33.1% over 3 years (or 10% p.a.).

IPART have approved Council's application for a special variation to rates. With adoption by Council, the additional revenue will be used to:

- > reduce the infrastructure renewal funding gap
- > invest additional funds in operational service delivery

Rationale

Financial sustainability for local government is critical as we are responsible for directly providing the community with a wide range of public services, community infrastructure and facilities.

This requires Council to hold and maintain a significant base of infrastructure assets. This necessitates not only substantial initial investments but also continued expenditure to maintain and renew assets over the course of their useful lives.

There are many definitions of financial sustainability. NSW Treasury Corporation defines financial sustainability as:

A local government will be financially sustainable over the long term when it is able to generate sufficient funds to provide the levels of service and infrastructure agreed with its community.

The Local Government Act 1993 sets out the following principles of sound financial management at Chapter 3, s.8B:

- a) Council spending should be responsible and sustainable, aligning general revenue and expenses.
- b) Councils should invest in responsible and sustainable infrastructure for the benefit of the local community.
- c) Councils should have effective financial and asset management, including sound policies and processes for the following:

(i) performance management and reporting,

(ii) asset maintenance and enhancement,

(iii) funding decisions,

(iv) risk management practices.

d) Councils should have regard to achieving intergenerational equity, including ensuring the following:

(i) policy decisions are made after considering their financial effects on future generations,(ii) the current generation funds the cost of its services.

All NSW councils are required under the Act to apply these principles in order to ultimately achieve a financially sustainable position.

Application of these principles means that:

- Council must maintain sufficient cash reserves;
- Council must have an appropriately funded capital works program;
- Council must maintain its asset base;
- > Expenditure on assets should be driven by Asset Management Plans.

Operational Budget Summary

The 2024/25 budget has been informed by the LTFP taking the following into account:

- The current financial outlook;
- The activities contained in the Delivery Program 2024-2028, which provides for the community aspirations for future growth of the Blayney Shire;
- > Asset renewal funding requirements identified in the Ten Year Capital Works program.

Further details on the above areas are contained in the Revenue Policy section within this document and Council's Resourcing Strategy. The 2024/25 budget includes a consolidated operating deficit of \$1.55m.

Council's 2024/25 budget includes the approved special variation of 10% and provides for a higher allowance of expenditure relating to Council's infrastructure assets in an attempt to reduce Council's backlog and ensure the assets remain in a satisfactory condition, which extends the life and timing of required renewals.

With the adoption of the approved special variation over years 2 and 3 and other assumptions in the LTFP coming to fruition, a more financially sustainable outcome for Council over the life of the Long Term Financial Plan (LTFP).

	Surplus / (Deficit) ('000)
Fund	
General Fund	(\$1,681)
Sewer Fund	\$133
TOTAL	(\$1,548)

Capital Budget Summary

Council is committed to investing in infrastructure that supports the needs of the community, both now and in the future, and drives further investment and population growth across our region. However, this commitment is balanced against the need to ensure that existing assets are maintained and that, as far as possible, asset renewal outcomes are optimised through the budget process.

A summary of the Capital Budget by fund is shown below:

	Surplus / (Deficit) ('000)	
Fund		
General Fund	\$10,788	
Sewer Fund	\$620	
TOTAL	\$11,408	

The 2024/25 Capital Budget includes infrastructure projects encompassing scheduled and ongoing asset renewal investment. Many projects are partially funded through State and Commonwealth funding grants, allowing Council to undertake major projects that will protect and grow our region. These projects are governed by the terms of the funding agreement including completion dates and have had to be prioritised for this reason. Council's Capital Expenditure Program within the Revenue Policy Section of this document identifies projects proposed with project funding disclosed under the heading 'Source'.



Executive Services

The General Manager's office is responsible for all aspects in relation to the management and leadership of the organisation. The General Manager must efficiently and effectively manage the organisation and without undue delay implement the decisions of the Council.

In particular, the General Manager is responsible for ensuring that Council meets all legislated compliance and reporting requirements including the IP&R framework.

Executive Services supports the elected body of Councillors who represent the diverse interests of the town, villages, rural and business communities of the Shire. Budgets are allocated to ensure Councillors are able to undertake their civic duties effectively.

The Blayney Shire Community Strategic Plan and Resourcing Strategy are undertaken as part of the Integrated Planning and Reporting framework.

Human Resources

Council's Human Resources (HR) division coordinates and administers all aspects of the Council's human resources including:

- Human Resource Strategy
- Workforce Planning
- Recruitment
- Employee Training and Development
- > Performance Management
- Compliance with statutory requirements
- Leadership Development

- Equality & Diversity Management
- Work-Life Balance
- Industrial and Employee Relations
- Workers Compensation & Injury Management
- > Work, Health & Safety & Welfare
- Employee Assistance Program

HR is an internal service provider with a strong focus on ensuring that Council has the people and performance capabilities necessary to fulfil its corporate objectives.

It aims to provide quality and timely information and support services in all aspects of Council's HR function. Council's annual training budget is developed by HR, in consultation with relevant departmental Directors and Managers to ensure that Councillors and staff are suitably trained and skilled to proactively deliver the full range of services that Council provides to its community and other stakeholders.

A key document that is prepared by HR is the Workforce Management Plan, which forms part of the Resourcing Strategy.

Risk

The WHS & Risk Coordinator facilitates the development, review and implementation of Council's Risk Management Strategy and processes. This includes leading and encouraging a culture of risk awareness across all aspects of Council's operations. A part of Council's Risk Management is the development, implementation and review of Work Health and Safety (WHS) programs, policies and procedures to ensure continuous improvement and compliance with WHS Legislation.

Council is a member of Statewide Mutual and participates in their risk management program and improvement program which enables Council to implement Risk Management initiatives to reduce Council's exposure to risk.

The StateCover WHS financial incentive is provided to Council to fund improvements in WHS performance particularly in areas identified by the StateCover Self-Audits and reviews. Council receives a participation incentive bonus and rebates based on claims experience.

Incentive bonus improvement rebates for this forecast period will be subject to the current economic conditions and Council satisfying any performance criteria required to be met. Rebates received are for the provisions of improvements within Council on Risk and WHS matters.

Administration & Customer Services

Council's Administration and Customer Services team is responsible for the provision of support to departmental staff within Council. It is also responsible for ensuring that the organisation meets statutory reporting requirements and the delivery of efficient and effective customer services to both Council and the community.

These services include the provision of:

- First point of contact customer enquiry services including prompt and accurate cashier services encompassing receipt of payments for rates, debtors, development applications, certificates and miscellaneous payments;
- Secretarial support, incorporating compilation of meeting agendas, minute taking, preparation of correspondence and draft reports;
- Document control and record keeping including scanning, registration and allocation of all correspondence to responsible staff; and
- > Access to Council information services.

Finance

Council's Finance team is responsible for the management of all financial aspects of Council's business. This includes daily functions such as accounts payable, accounts receivable, rating, payroll, general ledger administration, cash management, investment management, and tax compliance (GST and FBT). In addition, there are a number of major projects undertaken including the preparation of Council's Budget, Long Term Financial Plan, Financial Statements, Quarterly Budget Review Statements and other Integrated Planning and Reporting Framework requirements.

Finance is a support function for the Council team and is essential in ensuring that the provision of services by Council is cost effective, efficient, and financially sustainable in the long term. Finance is also responsible for aspects of financial governance and is the principal contact for both internal and external audit.

Information Technology

Council's Information Technology (IT) team provides a professional service that supports the needs of staff and Councillors to deliver the IT Strategic Plan and functions within the allocated budget. This includes cyber security, telephone, software licensing, hardware, mobile devices, internet services and infrastructure renewal. New technology initiatives and innovation are also facilitated through IT for preliminary assessment and ongoing support. Third party IT consultants are engaged to deliver various projects including infrastructure upgrades, external websites, telephone and GIS services.

Council continues to investigate and implement smart technology across its sites which include recycled water, lighting, and access control.

Village Enhancement Program

The Village Enhancement Program budget is allocated to local community infrastructure improvement and renewal projects throughout the Shire. Council works with the Village Committees, Progress Associations and Hall Committees to determine those projects funded and completed, in consultation with Council's Asset Management Plans; strategies and respective Town/Village Community Plans.

The completion of individual Town and Village Community Plans, enables each Town and Village to determine a project list of community, tourism, heritage, cultural, public infrastructure, economic growth and environmental based projects.

Through the program Council currently supports both Blayney Town Association and Millthorpe Village Committee for the reimbursement of Association incorporation expenses, Public Liability Insurance and administration costs.

Tourism

Council previously endorsed the Orange Region Destination Management Plan 2022-2026 which aims to promote Blayney Shire as part of the Orange Region to grow the local and visitor economy.

Council funds a Manager Tourism and Communications who coordinates activities across Blayney Shire and develops proactive strategies to build the visitor economy in the region. The role has the responsibility of working with businesses, tourism operators, volunteers, Council committees and community groups to develop a program of activities to promote the region, increase visitation and drive economic growth.

Council plays an active role in driving visitor numbers through a multi-level collaborative strategy with key stakeholders. These stakeholders include local volunteers, individual tourism operators, community and village progress groups, Orange360, Central NSW Tourism, Destination Network Central West, Destination NSW and tourism industry associations.

Council is a member of regional tourism groups including Central NSW Tourism which covers 10 Local Government Areas across the Central West.

Blayney Shire Council is committed to contribute to destination marketing organisation for the region through Orange360 which is a partnership with Blayney, Orange and Cabonne Councils with the primary Key Performance Indicator to drive the value of our visitor economy by increasing visitor numbers and visitor dispersal to the villages during their stay.

Ongoing tourism promotions and marketing includes social media, Australian Tourism Data Warehouse listings, e-newsletters, media relations, marketing material such as brochures, posters, tourism videos, maps, banners, tourism billboards, community notice boards, tourism infrastructure including village beautification, TASAC and navigational signage, promotions, events and workshops.

Blayney Shire Council has a Tourism Development Program which provides support to both notfor-profit entities and local businesses to host events, produce marketing projects and create tourist attractions aimed to promote and grow the visitor economy in the Blayney Shire.

Council more broadly also supports the Blayney Shire visitor economy with community development and event management support, financial assistance and promotions of key events.

Blayney Shire Visitor Information Centre

Blayney Shire Council works with a team of volunteers from the Blayney Shire Arts and Crafts Council to oversee and manage community and visitor information services at 'The Cottage' at 97 Adelaide Street, Blayney.

Council supports volunteers with training, familiarisations, marketing material, information sheets, flyers, souvenirs, insurance costs and general support to help promote Blayney and its historic villages. Council supports the volunteer activities of the Information Centre (VIC) and maintains the building and grounds at The Cottage.

The Blayney Shire Visitor Information Centre is also leased, in part, to a local commercial café operation.

Blayney Shire Community Centre

The Community Centre is a multipurpose, fully accessible function centre used for a variety of events including weddings, balls, school and sporting events, meetings, conferences, training and exhibitions. The facility can accommodate a range of different events up to 400 people. Facilities include a commercial kitchen, bar facilities, toilet amenities, stage and dance floor, audio/visual and Grand Piano.

The Community Centre may be configured into two separate meeting rooms (Chambers and Cadia Room) or half hall (Stage Room), if required. Wi-Fi is available to conference and event hirers. Off-street car parking is also available.

The Community Centre is regularly booked by various businesses, government agencies, community groups, schools, sporting groups and individuals.



Blayney OOSH Services

After School Care or Out of School Hours (OOSH) service is operated in the Blayney Shire at Blayney Public School and is delivered by Cabonne Shire Council.

It operates 5 days a week from 3.00pm to 5.30pm during school terms at Blayney Public School. Council makes an annual contribution of \$5,000 to assist its retention and sustainability in the Blayney Shire. The service is largely funded by the Australian Department of Education, Skills and Employment via the Childcare Subsidy and administration charges from parents.

Blayney Library

Council maintains the Blayney Library, located at 48 Adelaide Street, Blayney through its partnership with the Central West Libraries, that also delivers library services across Central West NSW in the Cowra, Cabonne, Forbes and Orange local government areas.

Council receives an annual subsidy as part contribution for provision of library services from the State Library of NSW. The library service has grown to provide more than just books to borrow, with modern libraries becoming a vital community asset where all ages can research information, access online book, magazine and audio apps, on-demand streaming video platforms, the internet and obtain social interaction.

Blayney Library carries a range of services for adults and children including:

- Fiction books
- Non-fiction books
- > Audio books and magazines
- > Online books and magazines
- On-demand streaming video platform
- Large print materials
- Newspapers
- Film collection
- Talking books and music CD's
- Local Studies and family history resources

A ready reference collection suited to homework and general needs.

A number of activities and programs are conducted through the Central West Libraries service to help promote the library services. Membership of the Blayney Library provides access to all Central West Libraries branches and online services.



Youth Development

The Youth Development Program is responsible for encouraging, engaging and empowering youth across the shire, for the continued enhancement of long-term social, economic, and environmental conditions of their community. The Youth Development program focusses on developing and building upon a culture of a positive youth community.


Council is able to raise community awareness of youth through local community youth-led action by:

- Engaging the youth in community decision making processes
- Advocating with and for young people relating to youth issues
- Identifying and addressing service gaps
- Creating connections between the youth of the Shire
- > Working with young people at a community leadership level

A major focus each year is the facilitation of youth activities to celebrate Youth Week across the Shire, funding of which is provided jointly by the NSW Government and Council. The allocation for Youth Week is offset by a 50% subsidy each year and is dedicated to the Youth Week Grants program. This program enables community organisations across the local government area to seek grants for worthy projects that engage youth and provide young people with an opportunity to express their views and act on issues that impact on their lives.

CentrePoint Sport & Leisure

Significant upgrades have occurred in recent years to the Blayney CentrePoint Sport and Leisure Centre (CentrePoint). A \$4.8 million aquatic upgrade to renew the swimming pools, associated plant infrastructure and amenities was completed in 2020. This was followed by Stage 2 works of \$1.8 million in 2021 aiming to make the facility more environmentally sustainable and save on operating costs.



Blayney Shire now hosts one of the most modern and accessible aquatic facilities in regional NSW. The facility is fast becoming a destination, attracting patrons from Blayney, its villages and the wider region.

In 2020 Council appointed YMCA to provide the operational management of the facility with an option for 2021/22. YMCA have provided industry specialist guidance and expertise in managing leisure and aquatic facilities.

In 2022 Council resolved not to invite tenders for the operational management of CentrePoint due to extenuating circumstances (COVID 19 public health order impacts and stage 2 roof closure impacts) and to extend the current Management Agreement with YMCA, for a period of 2 years until 30 June 2024.

Tenders were called on Tuesday 26th March 2024 seeking submissions from interested parties to operate the facility for 5 years, from 1 July 2024 to 30 June 2029 with the possibility of a 1 year extension.

Sports and Oval Facilities

Council maintains many recreational facilities that allow for the enjoyment of community and sporting associations. The level of service may vary depending on the season and number of sporting events held. In summer months, irrigated sporting fields have increased mowing requirements for example.

There are varying levels of amenities for sports and ovals throughout the shire. The following table describes the varying amenities provided:

Facility	Service	Classification	Annual Cost	Council Subsidy
King George (Oval P	remier	\$158K	93.6%
	and Facilities vided	What is Council		nsible for?
 Turf wicket 2 grandstands Track and Field facilities Lighting 	 Canteen Toilets Changerooms Scoreboard 	Weekly 2 irrigated fields – su period Mowing Ground preparation Line marking Irrigation inspection maintenance Toilets / Change roo cleaning Generally se subject to booked ever	and ms erviced	amendments zer/Top-dress)

Facility	Service Clas	sification An	nual Cost	Council Subsidy
Redmond Ov	val Premi	ier	\$112K	94.6%
	and Facilities ovided	What	is Council respons	ible for?
 Lights 1 irrigated field Synthetic wicket 2 Practice nets Lighting Canteen Toilets Change rooms BBQ's 	 Playground Beginner and Advanced Skate Park 2 Tennis Courts Exercise equipment 	Weekly Mowing Ground preparation Line marking Irrigation inspection and maintenance Change rooms 	Daily Toilet cleaning Generally serviced weekly, more subject to booked events	Annually Soil amendments (Fertilizer/Top-dress)

Facility	Service Classification A	nnual Cost	Council Subsidy
Napier Oval	Main	\$51K	98.5%
Amenities and Facilities provided	What is Council responsible for?		
 2 irrigated fields Lighting 	Weekly	Fortnightly	
 Toilets Change rooms 	 Mowing Ground preparation Line marking Irrigation inspection and maintenance Change rooms Toilets Toilet cleaning Change rooms Toilet cleaning Change rooms 		

Facility	Service Classification		Annual Cost	Council Subsidy
Dakers Oval	Mair	1	\$35K	98.2%
Amenities and Fa provided	cilities		What is Council	l responsible for?
 1 field Synthetic Wicket 3 practice nets Toilets Change rooms 			nge room viced fortnightly, o booked events	Monthly Mowing Ground preparation

Facility	Service Classi	Service Classification A		Council Subsidy
Blayney Showground	Main \$232K		\$232K	90.2%
Amenities and Facilities What is Council			at is Council responsible	e for?
 1 irrigated field Multiple playing fields Toilets Showers Canteen Kitchen Harness racing track Pavilion area Stables 	 Central West Equestrian and Livestock Centre encompassing: covered equestrian and livestock arena outdoor dressage and equestrian arenas Various equine and agriculture show facilities. 	Weekly Toilets Equestrian arena preparation on an as needs basis 	 Fortnightly/Monthly Mowing Ground preparation Line marking Irrigation inspection and maintenance Bi-monthly: Mowing and inspections main surrounds/livestock and equestrian areas 	Annually Maintenance to trotting track surface Generally serviced monthly, more subject to booked events and season. Equestrian arena preparation on an as needs basis.

Facility	Service Classification		Annual Cost	Council Subsidy
Carcoar Sportsground	Local		\$40K	98.7%
Amenities and provide		What is Council responsible for?		responsible for?
 Lighting Toilets 		Weekly		Monthly
 Change rooms Multi-purpose court Playground BBQ 		Toilets		Mowing Generally serviced monthly, more subject to season, line marking dependent upon booked events

Facility	Service Classification		Annual Cost	Council Subsidy
Lyndhurst Recreation	Local		\$45K	99%
	ies and Facilities What is Counci		cil responsible for?	
 1 field Synthetic wicket 2 practice nets Multi-purpose court Playground Toilets Canteen Dump Point BBQ 		Weekly ≻Toilets		Monthly Mowing Septic Tank emptied when required Generally serviced monthly, more subject to booked events



User Agreements are entered into with individual sporting clubs / associations for each facility identifying the period / time of use and fees paid in accordance with Council's fees and charges.

User fees are determined based upon Council's pricing principle for partial cost recovery of the annual operations cost for the individual facility whilst also seeking to ensure activities remain affordable for the community. Each facility is highly subsidised by Council with the Council subsidy disclosed in the table above for each facility.



Parks and Open Spaces

Council manages a total of 15 Parks and 16 Open Spaces across the Shire. Council focuses its efforts on parks, with cleaning of amenities, maintenance of play equipment, soft fall, tree pruning, weed management, and mowing.

Carrington Park, Redmond Oval and Heritage Park are inspected weekly. All others are inspected quarterly.

Council's secondary focus following its established parks is the maintenance of the various open spaces across the Shire. Council's maintenance of these areas consists of mowing/slashing, tree pruning, and weed management. Council endeavours to keep these areas tidy, as they are often located towards the entrances of town. Due to the varying growth rates depending on the given season, and the ability to access these during wet periods, areas may go unmaintained for a number of months as Council focuses on its Parks and Sporting facilities.

Cleaning of toilets, BBQs and removal of rubbish is undertaken on a daily or weekly basis on weekdays only. Any weekend or additional cleaning is on an as needed basis subject to special events, where Council has been notified and suitable arrangements put in place.

Environmental plantings and regeneration programs are an important component of many of the town and village parks, along creeks, adjoining native vegetation areas and open reserves including Pound Flat in Carcoar, cemeteries and the open space corridors from Dakers Oval to Heritage Park.

Street verges across the Shire are the responsibility of the property owner to maintain. Depending on the growth rate through the season, and availability of resources, Council may undertake some maintenance of verges throughout the Shire on an ad-hoc basis, or verges which are directly correlated with a Council asset.

This work is specifically excluded in Council's annual plan and is only undertaken as resources allow.

Trees are inspected and audited with pruning undertaken on an annual basis where required. New trees are regularly watered and community support is essential with watering for longevity and survival of new plantings.

Location	Cleaning and Maintenance	Parks and Open Space	Playgrounds	Public Toilets and/or BBQs
	Daily			Heritage ParkCarrington Park
	Weekly	 Heritage Park Carrington Park CentrePoint Hobbys Yards Road Council office precinct Goose Park Belubula River Walk Blayney Tennis Court Surrounds 	 Heritage Park Carrington Park 	
Blayney	Monthly	 Albert Cook Innes Park Gilchrist Street Billy Soo Church Hill Frog Hollow Medway Street Cowra Road Bathurst Road Orange Road Industrial Area Depot Presidents Walk 		

Town or Village and Service Regime

Location	Cleaning and Maintenance	Parks and Open Space	Playgrounds	Public Toilets and/or BBQs
Millthorno	Daily			Redmond OvalRailway Station
Millthorpe	Weekly	Mill GreenRedmond Oval	Redmond Oval	
Neville	Weekly	Memorial Park	Memorial Park	Memorial Park
Newbridge	Weekly	Showground	Showground	Showground
Barry	Weekly	Community Hall	Community Hall	Community Hall
Mandurama	Weekly	Recreation Ground	Recreation Ground	Recreation Ground
Carcoar	Weekly	 Sportsground Kurt Fearnley RFS Fire Shed River Park Pound Flat Carcoar Dam 	 Sportsground RFS Fire Shed 	 Sportsground Kurt Fearnley RFS Fire Shed Carcoar Dam
Lyndhurst	Weekly	 Capital Park Recreation Ground 	Capital Park	Capital ParkRecreation Ground

Roads

Council has responsibility for 3 categories of roads:

- Regional Roads;
- Local Roads Sealed; and
- Local Roads Unsealed.

State Roads (highways) within the Blayney Shire LGA are the responsibility of Transport for NSW. Roads withing the shire maintained by Council are subject to the road classification and condition hierarchy and service level.

Council uses a 6 level road hierarchy based on the Local Government Functional Road Classification (Institute of Public Works Engineering Australasia), which determines the road class based on:

- Regional Road Classification
- > Function within the road network
- Number of heavy vehicles
- School bus routes; and

Typical traffic volumes

> Level of connectivity it provides

Council's Road Hierarchy, Renewal and Maintenance Policy sets the framework outlines Council's levels of service for road renewal and maintained activities.

Local Roads – Sealed

Blayney Shire Council has full responsibility for maintenance of local roads with funding sourced from the Federal Financial Assistance Grant's (FAG's) Roads Component, Federal Roads to Recovery and Council Rates. In addition to these recurrent funding sources, Council also seeks

and receives grant funding for specific projects from State and Federal Governments, and industry partners.

There is 339km of sealed Local Roads in Blayney Shire, the major ones being Forest Reefs Road, Vittoria Road, Newbridge Road, Barry Road, Errowanbang Road, Cadia Road, Tallwood Road, and Browns Creek Road. In 2019/20 Council undertook a condition assessment of the entire local sealed road network. The assessment determined the condition of the underlying pavement and the road seal condition. The next condition assessment is scheduled for September 2024.



The pavement conditions within Council's sealed road network assessed in late 2019 were as follows:

		% of Road	Total
Rating	What does this mean	Network	km
1	As New: New or recently constructed pavement.	28.4	95.5
2	Good: Requires only minor maintenance (pothole patching) plus planned maintenance (drainage).	65.4	220.4
3	Fair:: Requires ongoing significant maintenance (heavy patching / sealing)	5.0	17.1
4	Poor: Significant renewal (structural rehabilitation / extensive heavy patching) required and sealing.	1.0	3.4
5	Very Poor: Requires full rehabilitation / reconstruction drainage and seal).	0.2	0.5

The seal conditions within Council's network were assessed as follows:

		% of Road	
Rating	What does this mean	Network	Total
1	As New: New or recently placed seal.	70.4	236.2
2	Good: Requires only minor maintenance (pothole patching)	16.1	54
3	Fair: Requires ongoing significant maintenance (pothole patching) and resealing required in short term.	6.3	21.7
4	Poor: Significant renewal (new seal) required	4.8	16
5	Very Poor: requires full rehabilitation. Likely to require pavement rehabilitation also).	2.4	7.9

The condition assessment is programmed to be undertaken again as part of the 2024/25 Operational Plan, and on a three yearly cycle thereafter.

Between cycles, Council regularly undertakes inspections of the network to review priorities based upon the road segment condition for pavement and seal. This further enables Council to better target renewal/ rehabilitation works that may include:

Rehabilitation/reconstruction

Resealing

Heavy patching

Line marking

The objective of Council's Operational Plan is to ensure that the condition of the overall network is rated as 3 or better.

In 2023/24, Council reviewed the Roads Strategy to improve its identification/prioritisation of capital renewal/rehabilitation works. The Roads Strategy assesses and rates roads according to the following factors:

- > Road hierarchy
- Traffic volume; including Heavy Vehicle Usage
- Road width
- > Whether it is a bus/school bus route
- Road crash data and risk profile
- Strategy Routes (i.e. Major freight routes, Major through roads, Tourist routes etc.)
- Speed environment, and
- Road condition, including maintenance costs

Planned maintenance is used to minimise any decline in the condition ratings across the network. Routine works include:

- > Pothole patching
- > Tree maintenance
- > Slashing
- Guidepost replacement

- Sign maintenance
- Drainage maintenance
- Culvert maintenance
- Shoulder maintenance

In 2024/25, Council has allocated funding for the works as disclosed in the Capital Expenditure Program section of this document.

Local Roads – Unsealed

Council has full responsibility over Local Unsealed Roads, with funding sources including the Federal FAG's Roads Component, Federal Roads to Recovery funding and Council Rates. There is 348km of unsealed Local Roads in Blayney Shire the major ones being Neville-Trunkey Road, Old Lachlan Road, Beneree Road, Gap Road and Village Road.

The capital works program of sealing the unsealed roads which have been determined as strategically significant is generally funded from additional Government grants.

The sealing of unsealed urban roads is not considered in the Roads Strategy, but annually by Council on a case-by-case basis.

Similar to the sealed network, Council regularly undertakes inspections to assess each roads ride quality, percentage of gravel remaining, and the cross-section profile of the road. These three factors are aggregated to determine the overall condition of the road. Given the sometimes rapidly changing condition of an unsealed road due to factors such as persistent heavy rain, works are

determined on an ongoing basis utilising the best information available at that time. To minimise the cost of constantly moving equipment around the Shire, Council crews also conduct maintenance works in the nearby vicinity as a proactive 'stop gap' measure before they reach the intervention level. However, this does not necessarily mean that all roads in an area will receive maintenance at that time.

Council allocates funding on an annual basis for the maintenance grading of unsealed roads and gravel re-sheeting. This money is predominately utilised for the gravel re-sheeting works across the network and Council is able to deliver approximately 100 kilometres of gravel re-sheeting and 350 kilometres of maintenance grading throughout the year. Council commits one full time Road Maintenance crew, which includes a grader, roller, water cart and traffic control support as required.

Whilst there is no set frequency for grading, generally it would vary from once every 3-4 months for a major route, to potentially up to 3-4 years for some of the minor roads. Council's methodology for maintenance of unsealed roads is to intervene when a road reaches a particular condition level, depending on the classification. To facilitate this, Council undertakes routine inspections of its gravel road network, with inspection times varying from 2 to 6 months.

Specific complaints regarding road conditions prompts a reinspection, so Council encourages property owners to report a hazard or deterioration of a gravel road so that repair works may be scheduled. Road safety is a key priority of Council and staff continually conduct regular Maintenance works and look for innovative ways to improve the quality of our roads whilst striving to find efficiencies that add value for money to our rate dollar.



Regional Roads

There are 44.2km of Regional Roads of which the maintenance, and repair is funded by the NSW Government and some contribution from Council. These roads are the arterial roads between regional centres, and heavy freight routes. Council's Regional Roads are Hobbys Yards Road, Belubula Way, Marshalls Lane and Gerty Street (serving the intermodal facility).

Council receives contributions for these roads which cover a proportion of the required expenditure, with Council funding the balance, for maintenance on these roads. This money covers pothole patching, slashing, sign and guidepost maintenance, heavy patching, reseals, and contributes to larger reconstruction projects.

There is also an annual competitive funding program for reconstruction projects. Council submits proposals to this program in most years with funding awarded based on a value system.

Council's Roads Strategy includes the appraisal of the Regional Roads network.

State Roads

Council does not maintain the State Roads within the Blayney Shire Council area. Both the Mid-Western Highway, and Orange Road are managed and maintained by Transport for NSW.

Street Lighting

Council is responsible for the operational costs associated with street lighting within the Blayney Local Government Area. The asset and maintenance of the street lighting network are the responsibility of the electricity network provider, Essential Energy. The street lighting luminaires are LED and provide a more sustainable and greener solution to traditional luminaires.

Footpaths

Council maintains a 39km network of footpaths and shared paths, which increased by 1.9kms over the last year. Minor maintenance repairs include; concrete grinding, minor slab replacements and vegetation control. The objective of these maintenance activities is to remove trip and slip hazards, control vegetation encroachment and minimise edge drops within a pathway segment.

The whole footpath network is inspected annually to identify maintenance issues and provide a condition rating for each segment of footpath. The CBD areas of Blayney and Millthorpe are assessed twice yearly. Maintenance issues are assessed and repaired on a risk management basis, in accordance with the Statewide Mutual Best Practice Manual; Footpaths (nature strips, medians and shared paths). Maps of each village and town identifying strategic projects are presented in Council's long term Active Movement Strategy.

Asset Management

The Assets section is responsible for the development, implementation and maintenance of Council's Asset Management Policy, Strategy and individual Asset Management Plans for Infrastructure Assets, including Transportation (roads, bridges, culverts, footpaths, kerb and gutter, urban stormwater and roadside furniture, including signs and crash barriers), buildings and other structures, including pools, sewer for Blayney and Millthorpe, and parks and gardens assets.

The section plays a critical role in strategic planning for the delivery of services for the Blayney Community, by developing key strategies and delivery programs for roads, footpaths and the Blayney and Millthorpe main streets. Risk management and policy development are important aspects of the work undertaken to minimise Council's exposure to liability and includes development of condition and defect inspections for maintenance and renewal works. Asset class revaluations, required under Australian Accounting Standards are also undertaken on a minimum 5 yearly basis.

Sewerage Services

Blayney Shire Council has sewerage networks in both Blayney and Millthorpe. These systems currently service a population of approximately 5,000 people.

It is the Council's responsibility to ensure both human health and the environment are protected from wastewater produced through our sewerage system. The NSW Environmental Protection Authority (EPA) require Council to have a license to enable discharge of the sewage to the environment. However, the sewage must go through a treatment process and meet key criteria prior to discharge into the environment. The EPA Licence outlines the criteria the treatment process and the locations for discharge.

The Blayney Sewerage Treatment Plant (STP) is located on the southeastern outskirts of Blayney on Hobbys Yards Road. The STP receives sewage from both Blayney and Millthorpe sewerage networks. Over the last year the STP treated an average of 1,570 kilolitres per day.

The original STP was constructed in 1966 and included a biological filter (trickling filter) with a capacity of 2,100 equivalent persons (EP). The old system was replaced by an Intermittently Decanted Extended Aeration, activated sludge treatment plant in 1989, with a capacity to extend to 7,000 EP. The STP fully treats all predicted inflows to comply with the EPA licence targets, and has excess capacity based on future design load.

Once treated the sewage is known as treated effluent, and subject to relevant approvals and treatment processes can be reused for a variety of purposes. Council, under an agreement previously supplied treated effluent to Newcrest, however in 2019 this agreement ceased and Council redeveloped the old wetlands to further treat the effluent before discharging to the Belubula River. Council is finalising approvals for its recycled water treatment plant that further processes the treated effluent and provides recycled water for construction purposes and irrigation water to Napier and King George Ovals.

Each year, Council is required to submit an annual report to EPA on performance and compliance of the STP and sewer network, in accordance with its licence conditions. A fee is charged to property owners within the area serviced by the system, to enable Council to deliver this service to the community. Fees are identified in Council's Annual Fees & Charges.

In 2014, Council completed a Strategic Business Plan (SBP) for the sewerage services of the Shire. This plan helps to identify the level of service, management and financial planning to operate and maintain the sewerage network. The SBP identifies a 30 year Capital Works Program to renew ageing infrastructure. A new Strategic Business Plan is currently underway and programmed for completion in 2024/25.

Blayney Waste Facility

There is one operational waste facility within the Shire, the Blayney Waste Facility, which is located at 4165 Mid-Western Highway, Blayney. The Blayney Waste Facility is open 7 days a week, excluding Christmas Day, New Year's Day, Good Friday and Easter Sunday.

Fees and charges for both domestic and commercial waste collection, tipping fees and waste management levy are presented in the Fees and Charges sections later in this document. The

operational management of Blayney Waste Facility is under contract to Hadlow Earthmoving until 30 June 2028.

In July 2018, a Waste Management Levy was introduced to all properties which more equitably shares the operational cost for Waste Management Services across the Blayney Shire to all ratepayers. The levy contributes towards costs of operating the Blayney Waste Facility, processing of materials, disposal of rubbish in public litter bins, Village recycling bins and the cost increase to process recyclable materials, being incurred not only at a local but global level.

The Waste Collection Service (WCS) comprises of a weekly waste collection service and a fortnightly recycling collection service to 3,048 premises (both domestic and commercial) throughout the Shire. An annual Bulky Waste collection is also provided to the properties that have the WCS. The WCS is provided to Blayney and all villages throughout the Shire and rural premises along the collection runs between each village and is currently contracted to JR Richards until April 2026.

Council must meet all environmental compliance standards and guidelines for all waste facilities and collection services which is licenced and regulated by the NSW Environmental Protection Authority (EPA).

Council is a member of NetWaste, formed as a voluntary regional waste group in 1995 to provide a collaborative approach to waste and resource management. NetWaste comprises 25 member councils. NetWaste oversees various regional waste related contracts including; landfill monitoring, timber and green waste mulching, e-waste collection, chemical collection, recyclables collection and steel metal collection on an as needs and project basis.

Waste Services operates on a full cost recovery basis from user charges to fund all operating and capital expenditure, in addition to provision for future landfill remediation expenses.

Animal Control

Council operates an animal pound to service the Shire. The Animal Control function is coordinated by Council's Ranger who undertakes a wide range of duties including animal control, daily operation and maintenance of the pound and regulation of companion animals and off-leash areas.



Town Planning

Council's Planning & Development team are responsible for leading, planning, delivering and managing development control in the Blayney Shire. The overarching legislation for planning in NSW is the Environmental Planning and Assessment Act. In 2023, Council received, assessed and determined, 186 applications with a combined value of \$44.4m.

During 2023, Council responded to 572 preplanning enquires and issued 304 planning certificates: 147 drainage diagrams and 48 outstanding notices.

The Planning & Development team are also responsible for strategic planning, which includes preparation of key strategic planning documents including; Planning Proposals, Blayney, Cabonne & Orange Subregional Rural and Industrial Lands Strategy, Blayney Settlement Strategy, Local Strategic Planning Statement, Community Participation Plan and Development Control Plan.



Cemeteries

Council is responsible for the management of 7 cemeteries, with niche walls located for ashes in 6 sites. Council is also responsible for the maintenance, interments, record keeping and liaising with funeral directors in relation to these cemeteries.

Cemeteries are mown once a month and is increased depending on season and subject to funerals as required with a more flexible approach provided to meet residents and family needs.

Cemeteries cared for and maintained by Council include Blayney, Millthorpe, Carcoar, Lyndhurst, Hobbys Yards, Neville and Newbridge. Council also maintains Shaw cemetery that is no longer in service.

Health & Food Control

Council employs staff who specialise in environmental health activities to carry out a broad range of inspections from an educational and enforcement perspective. Council has been a part of the NSW Food Regulation Partnership which was introduced in NSW in 2003. The Partnership defines the responsibilities of the New South Wales Food Authority and NSW Councils in relation to food safety issues.

Blayney Shire Council, as a Category B Council, is required to conduct inspections of retail food businesses to ensure compliance with the Food Act 2003 and Food Safety Standards 3.2.2 and 3.2.3

Priority Weeds

Central Tablelands Weeds Authority are responsible for weed control and management in the Blayney Shire. Central Tablelands Weeds Authority is a single purpose local government authority, established under s.387 of the Local Government Act 1993, as the control authority for biosecurity weed threats (formerly known as noxious weeds) that also encompass the areas of Bathurst Regional, Lithgow City and Oberon Councils.

The County Council covers a region of approximately 13,500 square kilometres with a population of over 77,000 people in a very diverse area which includes productive agricultural lands, forests and large areas of national park. Council has developed a three year plan to control roadside priority weeds. This involves the treatment of approximately one third of Council rural roadside each year so all rural roadsides are treated at least once every three years.

Contributions to Emergency Services

Blayney Shire Council contributes to the NSW Fire and Rescue, Rural Fire Service (RFS) and the State Emergency Service (SES) for their role within the Local Government Area. This is as part of a partnership with various government agencies in relation to disaster planning and emergency response.

Council has a Local Emergency Management Committee that is currently chaired by Council's Director Infrastructure Services, who also provides executive support to the Committee as the Local Emergency Management Officer (LEMO). The role of the LEMO is to advise, support and assist the Local Emergency Operations Controller, to monitor, control and coordinate emergency response operations as necessary.

Community Financial Assistance Program – s.356 Donations

Blayney Shire Council has developed the Community Financial Assistance Program to assist the not- for-profit groups that offer a significant contribution to the social, economic and/or environmental well-being of the community. Under s.356 of the Local Government Act, Council may, in accordance with a resolution of Council, contribute money or otherwise grant financial assistance to persons for the purpose of exercising its functions.

Financial assistance to community organisations is provided in 3 categories:

a) **Recurrent Annual Donations:** These are donations made to community organisations on an annual basis to assist financially with specified outgoings (such as public liability insurance), the waiver of Council rates and charges, a school activity, or the holding of a regular community event or cultural activity.

The amount of these donations for each organisation or event is approved by the Council in its annual budget contained in the Operational Plan, as listed later. The General Manager may approve other donations to an organisation or event under delegated authority, provided the donation is consistent with the guidelines, within budget and reported to Council via the next available Financial Assistance Committee meeting.

- b) One-off financial assistance: This assistance is provided for projects involving the construction, maintenance or repair of community facilities, purchase of equipment, or organising and conducting of local events and functions. In each case having demonstrated broad community benefit and support. Under this category community organisations are eligible to receive Council funding via a competitive submission process. Applications are called in November and May via a public notice published in the local newspaper and on Council's website / social media channels.
- c) **Flagship Funding:** An amount of up to \$25,000 is set aside to provide financial assistance for a major project(s) to be undertaken by a community group(s). Partial matching funding (in cash or kind) is desirable for major project(s). This will usually entail capital works such as ground works, building construction, building repairs, refurbishment or renovation, and/or major equipment purchases. Funding for such a project is non-recurrent and is subject to the applicant entering into a management agreement for the facility with Blayney Shire Council or the Crown with Council's support. Applications are called in November and May via a public notice published in the local newspaper and on Council's website / social media channels.

Council has budgeted \$145,000 towards the Community Financial Assistance Program. An amount is allocated per the following table of financial assistance for 2024/25 while the balance is proposed for distribution in the 2 rounds to be offered in 2024/25.

Community Financial Assistance Program – 2024/25

The below legend relates to the types of s.356 financial assistance proposed.

<u>Legend</u>

D = Waste Service Charges	S = Sewer Connection Charge
W = Waste Levy/Availability charge	S (50%) = 50% Sewer Connection Charges
R = Council Rates	I = Financial Assistance for Public Liability Insurance
E = Events support	O = Other



Insurance Assistance

Recipient	Туре	Contributions
Barry Progress Association	I	700
Blayney Shire Arts & Craft Inc.	I	730
Blayney Shire Community Mens Shed (50% contribution)	I	470
Carcoar Community Association	I	770
Hobbys Yards Community Association	I	1,120
Lyndhurst Soldiers Memorial Hall	I	1,180
Millthorpe & District Historical Society	I	550
Millthorpe School of Arts	I	610
Newbridge Progress Association	I	870
		\$7,000

School Awards & Sporting Related Assistance

Recipient	Туре	Contributions
Blayney High School	А	100
Blayney Public School	А	100
Carcoar Public School	А	100
Lyndhurst Public School	А	100
Millthorpe Primary School	А	100
Neville Public School	А	100
Sporting Related Financial Assistance	А	1,000
St Josephs Primary School Blayney	А	100
		\$1,700

Rates and Charges Contributions

Recipient	Туре	Contributions
Anglican Church Blayney	S (50%)W	445
Anglican Church Millthorpe	S (50%)W	515
Carcoar Dam Sailing Club Incorporated	RW	630
Carcoar Historic Reserve Trust (Carcoar Courthouse)	RW	1,100
Carcoar Historical Society	RW	1,000
Carcoar P& H Society	W	62
Carcoar School of Arts	RW	815
Catholic Church Blayney	S (50%)W	445
Catholic Church Blayney (Old Church)	W	194
Dover Park Crown Reserve Manager2	W	124
Hobbys Yards Hall	RW	820
Lyndhurst Soldiers Hall	RW	855
Mandurama CWA	RW	805
Mandurama Public Hall Reserve	W	194
Millthorpe & District Historical Society	RSW	5,220
Millthorpe CWA	RSW	2,116
Millthorpe School of Arts	RSW	2,460
Neville Hall Trust	W	194
Neville Prebsyterian Church - Neville	W	62
Orange RSL (Blayney RSL Hall)	RSW	2,075
Presbyterian Church Blayney	S (50%)W	508
St Andrews Prebsyterian Church - Mandurama	W	62
St David's Prebsyterian Church - Moorilda	W	62
St Paul's Carcoar Community Facility	W	194
Stringybark Craft Cottage/ Gladstone Hall	RW	995
Tallwood Hall	RW	965
Uniting Church Blayney	S (50%)W	575
Uniting Church Millthorpe	S (50%)W	508
		\$24,000

Recipient	Туре	Contributions
Bathurst Broadcasters (Blayney Sports Awards)	0	1,000
Bathurst Old Boys Rugby Union (Carcoar Sportsground)	E	535
Blayney A&P Association (Meeting venue hire)	E	627
Blayney A&P Association (Waste Services)	E	570
Blayney Community Baptist Church (Carols at Carrington)	E	1,000
Blayney Floral Art & Garden Club (Meeting venue hire)	E	171
Blayney Local and Family History Group (Meeting venue hire)	E	627
Blayney Red Cross (Meeting venue hire)	E	627
Blayney Shire Arts & Craft Inc. (Meeting venue hire)	E	627
Blayney Shire Community Mens Shed (Licence rental)	0	600
Blayney Woolcraft and Hobby Group (Meeting venue hire)	E	1,140
Can Assist (Meeting venue hire)	E	627
Can Assist Fundraisers (3 events) (Community Centre hire)	E	984
Carcoar P&H Association (Mowing & Waste Services - Show)	E	2,717
CWA Central West Group - Schools Public Speaking Competition	0	300
Heritage Schools Art Show (Meeting venue hire)	E	618
Inner Wheel Club of Blayney Inc. (Meeting venue hire)	E	627
Lifeline Central West	0	500
Lyndhurst RSL - Anzac Day (Band)	E	700
Lyndhurst RSL - Remembrance Day (Band)	E	200
MillFest (Waiver of Council fees)	E	1,680
Millthorpe Fire Festival (Waiver of Council fees)	E	970
Millthorpe Markets (2 events - Waiver of Council fees)	E	2,000
Neville Showground Trust (Mowing services - Horse Sports event)	E	1,730
Neville Showground Trust (Mowing services - Show)	E	1,790
Newbridge Arts Festival Acquisitive Prize	E	1,000
Newbridge Progress Association (Winter Solstice - Portaloo hire)	E	1,950
Newbridge Winter Solstice (Waiver of Council services)	E	1,650
Orange RSL / Lyndhurst RSL (Traffic Management)	E	7,900
Probus Club of Blayney (Meeting venue hire)	E	627
St Joseph's Primary School - Grandparents Day (Comm. Centre hire)	E	206
Textures of One Acquisitive Prize	E	1,000
		\$37,300
τοται		\$70.000

Community Events/Cultural Activities Recipient

TOTAL


\$70,000

Council also has the following programs that offers assistance in the form of grants:

\succ	Tourism Events Development Fund	\$10,000
\geqslant	Youth Week Grants Program	\$ 6,000
	Llaritana Assistance Fund	¢10,000

Heritage Assistance Fund \$12,000

Previous projects and events funded by the Community Financial Assistance Program



Newbridge Winter Solstice - by Cazeil Creative



FRAMEWORK – Community Strategic Plan (CSP)

The Community Strategic Plan (CSP) is a community document with priorities and aspirations for the future of the Shire for the next 10 years.

The vision established for Blayney Shire acknowledges our communities; of the town, villages and settlements as supportive and welcoming to those who live here and also those who visit. With beautiful and productive landscape, a showcase of how agriculture, mining and industry can work together for the greatest good. An area where there is both space and time to make and live your dreams!

Sourced from local level Town and Village Community Plans, Council's Local Strategic Planning Statement, Settlement Strategy, Sports and Recreation Masterplan, Active Movement Strategy, many other Council strategic planning documents and the 319 respondents to our Council Services survey in 2021, the collective aspirations and objectives are grouped into a number of overarching strategies categorised under the themes of:

- 1. Maintain and Improve Public Infrastructure and Services
- 2. Build the Capacity and Capability of Local Governance and Finance
- 3. Diversify and Grow the Blayney Shire Local and Visitor Economy
- 4. Enhance facilities and networks that support Health and Wellbeing of the Community, Sport, Heritage and Cultural interests
- 5. Protect Our Natural Environment

The CSP essentially addresses four key questions for the community:

- Where are we now?
- Where do we want to be in ten years' time?
- How will we get there?
- How will we measure success?

The CSP, belongs to the community and is endorsed by Council to address civic leadership, social, environmental and economic issues.

It is important to note that while Council is the custodian of the CSP, it may not be responsible for the delivery of all the activities the Plan identifies. To this end, the CSP identifies what role Council plays and how other partners such as State agencies, non-government organisations, business partners and community groups may be included.

Projects which Council has a role in delivering are found in the Delivery Program with specific timeframes, and responsibilities which are actioned by specific projects and delivered services/programs/activities in the Operational Plan. At the end of each Council term a report is prepared by Council to the community which examines what progress has been made towards the achievement of outcomes identified in the CSP.

Our Vision

A busy, vibrant and thriving rural shire – a friendly and open place where people choose to live with a strong sense of community spirit and cohesiveness. With positive population growth, employment opportunities, increased diversity of industry and economic growth, Blayney Shire's township, villages and settlements will be dynamic and prosperous, welcoming those who live here and also those who visit. Our families and homes will continue to be safe within our caring and inclusive communities.

Irrespective of ability we will all enjoy the outdoors and facilities, improving our health and lifestyle whilst participating in a range of sporting and recreational activities. Growth will be achieved in a sustainable manner with industry, coexisting with productive farming land, open space, protecting the environment and restoring as a feature our built and natural heritage.

As the quintessential rural shire with Indigenous and European settlers influencing our architecture, agricultural and mining heritage we will celebrate our history, culture and rural lifestyle in style. As a picturesque, conveniently located area of the beautiful Central West of NSW we are a significant contributor to the visitor economy of the region; with a creative and artistic culture, food and wine, historic villages and four seasons. Blayney Shire will be engaged, proactive and acknowledged for undertaking major projects and delivering valuable services, collaborating at a regional, state and national level.

Our Values

The people who live in Blayney Shire are friendly, hardworking, loyal and very community focused. With a generosity of spirit and willingness to welcome visitors and new residents, the residents, business and industry will unite and rally together to assist families in need. We support diversity of interests, backgrounds and access to public amenities and services for all residents on an equitable and shared basis.

We are resourceful; our innovative thinking and competitive spirit supported by the contribution of volunteers working together collaboratively and sharing resources has produced great outcomes.

We back ourselves and look forward positively and strategically with a can do attitude. We ask questions and expect transparency, balance, equity and accountability of our local, state and federal governments.

Most importantly we value honesty and respect for each other, our natural and built heritage and our valuable resources as we strive to achieve our future directions for our local villages and town within the shire and the whole region. We will make informed decisions by consulting and engaging with stakeholders whilst considering environmental, social and economic impacts.

BLAYNEY SHIRE COUNCIL Future Directions

Following the ordinary election of Councillors, Council is required to develop or review and endorse a Community Strategic Plan (CSP) then prepare and adopt a Resourcing Strategy, a 4 year Delivery Program (DP) and annual Operational Plan (OP) by 30 June the following year.

The CSP is a community document with priorities and aspirations for the future of the Shire covering a period of at least 10 years. The Resourcing Strategy is the means by which Council implements the strategies established in the CSP which Council is responsible for delivering. The Resourcing Strategy includes a 4 year Workforce Management Plan, a 10 year Asset Management Plan and 10 year Long Term Financial Plan. The CSP is developed by the community, endorsed by Council and must address civic leadership, social, environmental and economic issues.

A list of community projects, aspirations and objectives were grouped into an overarching strategy and listed in order of collective priority as determined by the community forums. The strategies are categorised under the themes of:



Maintain and Improve Public Infrastructure



Build the Capacity and Capability of Local Governance and Finance



Promote Blayney Shire to grow the Local and Visitor Economy



Enhance Facilities and networks that supports Community, Sport, Heritage and Culture

Protect Our Natural Environment

Introduction – What is the Delivery Program?

The Delivery Program 2024/25-2027/28 is one layer of the Integrated Planning and Reporting framework that all NSW Councils must develop to meet the requirements of the Local Government Act. It outlines the work Council can do to achieve the Future Directions identified by the community in the Community Strategic Plan.

The three tiered planning process ensures that there are clear links between the long term goals of the community and the activities of Council. The Delivery Program is a vital tool for the ongoing planning of services and programs of the Blayney Shire community.

Introduction – What is the Operational Plan?

The 2024/25 Operational Plan completes the planning documents and details the activities to be undertaken and the financial requirements to deliver the commitments of the Community Strategic Plan and Delivery Program.

This three tiered process ensures that there are clear links between the long term goals of the community and the activities of Council.

The diagram below demonstrates their linkages:

Community Strategic Plan 10 years

Vision what we want the Shire to be	Delivery Program 4 years	
Values to guide future choices and behaviour	Where Council has a role supported by the Resource Strategy: Long Term Financial Plan,	
Council's Role Provider, Facilitator, Advocate	Asset Management Plans and Workforce Plan	Operational Plan 12 months
Future Directions	Strategies	Actions
Strategic Objectives	Programs and Projects Budget	Programs and Projects Budget



Annual Budget

Future Direction 1 - Maintain and Improve Public Infrastructure and Services

\$ 5.9m Income

\$ 12.3m

Expenses

Strategic Objectives/Strategies	Actions	
1.1 Plan and develop integrated transport networks, providing choices that enable people and freight to move and travel, in a safe, accessible and efficient manner		
Sealed roads and unsealed roads, bridges and culverts will be maintained in accordance with agreed service levels Deliver the Blayney Shire Roads Strategy Lobby and advocate for the re-opening of the Blayney-Demondrille Railway Line Deliver the Active Movement Strategy priorities to provide safe and accessible connecting pathway networks Plan for future transport and road infrastructure to service future needs	Maintain Transport infrastructure in accordance with Road Hierarchy, Renewal and Maintenance Policy and the Pathways in accordance with Councils' Pathway Hierarchy, Standard and Maintenance Policy. Develop and implement a Bridge and Culvert Renewal and Maintenance Policy. Prioritise road rehabilitation and upgrade works in line with the Blayney Shire Roads Strategy. Deliver heavy patching, culvert renewal, initial sealing, resealing and gravel resheeting programs in accordance with budgetary allocations. Undertake reconstruction and rehabilitation on Forest Reefs and Hobbys Yards Roads in accordance with budgetary allocations. Undertake construction of Belubula River Walk Stages 3 and 4 , pathways in Trunkey Street, Newbridge, Coombing Street , Carcoar, Elliott Street, and Glenorie Road , Millthorpe, and pathways within the King George Oval Pedestrian Project Attendance at and involvement in advocacy activities.	

1.2 The Blayney health service; medical centres, aged care providers, primary and ancillary support and emergency service agencies provided in the Shire meet the future needs of the community

Advocate to both NSW and Federal Government Ministers of Health, to ensure that Aged Care Services are maintained in Carcoar (Uralba) and Blayney (Lee Hostel), and the Blayney Health Services Clinical Services Plan is delivered Provide support for emergency management in Blayney Shire in accordance with State Emergency and Rescue Management (SERM) Act Advocate to NSW Police and Emergency Services agencies for appropriate service levels.	Attendance at and involvement in advocacy activities. Provide oversight of construction of new RFS Station Blayney and refurbishment of Blayney Fire and Rescue Station, facilitate meetings with zone commanders and local brigade captains Chair the Local Emergency Management Committee. Participate in the development and implementation of the Blayney Shire Local Emergency Management Plan. Attendance at and involvement in NSW Police Chifley District Command and other emergency services agencies meetings.
1.3 The community is provided with access to quality	lifelong education and training
Advocate on behalf of the community to Government to support accessible quality local education Work with registered training organisations, key business and employment service agencies to support traineeships, trade apprenticeships and skills development	Attendance at and involvement in advocacy activities. Engage with Schools Infrastructure NSW. Council encourage nominations to the Skillset Limited skills-based Board from the Blayney LGA Work with training organisations as opportunities arise to achieve national recognised training outcomes
1.4 Residents and business have access to reliable ut across the Shire	ilities, information and communication technologies
Lobby the Federal Government for improved internet and mobile phone access to all our villages to facilitate growth Investigate and support emerging communication technologies that support our community Ensure appropriate utility services (electricity, gas, water) are available in the Blayney Shire	Attendance at and involvement in advocacy activities. Support applications for funding for improved communications infrastructure, as required. Utilise smart technology and expand Council smart hub systems




Future Direction 2 – Build the Capacity and Capability of Local Governance and Finance

Annual Budget	\$ 14.4m Income	\$ 4.4m Expenses
Strategic Objectives/Strategies Actions 2.1 Council is recognised as a valuable partner with government and private business stakeholders		
between NS organisation communities	two-way communication and engagement W and Federal Governments, regional as, business, industry, stakeholders and s of interest the efficient and effective administration	Attendance at and involvement in advocacy activities. Develop Implementation Plan to deliver recommendations from Financial Sustainability Review. Audit, Risk and Improvement Committee meetings held. Implementation of Strategic Internal Audit Plan. Development of Service Plans and Service Review Framework. Participation in State Records annual recordkeeping monitoring exercise. Pursue partnerships and Grant funding opportunities to deliver projects identified in Asset Management Plans and Integrated Planning and Reporting documents.
2.2 Respor Shire	nsible management practices, delivery of se	ervices and renewal of assets across the Blayney
-	implement improvement opportunities to uncil's financial sustainability	Implement Building and Other Structures Asset Management Plan.
Term Finance Government Significant C prior to lodge Council is an	ncil's financial performance in the Long cial Plan and report against Office of Local t Financial Performance Ratios Capital Projects are assessed and reviewed ment and/or allocation of funding n employer of choice anagement of land under Council control	 Finalise Financial Sustainability Review. Reporting to Audit Risk and Improvement Committee. Annual Financial Statements finalised and audited. All proposed projects are considered and assessed in accordance with Capital Projects Operating Guideline and / or Capital Expenditure Review Guideline. Implement Workforce Management Plan strategies.
		Finalisation of Crown Lands Plans of Management Program.

Regular meetings with Crown Land.

Strategic Objectives/Strategies	Actions	
2.3 Town Associations, Village Committees and local organisations are capable, resilient, and involved in		
decision making about issues that impact their own community		
Facilitate constructive and timely communication between Council and the Town & Village Committees /Progress Associations	Engagement with town and village communities on priorities for allocation of VEP funding.	
Continue to support local community infrastructure projects via the Community Financial Assistance	Community Financial Assistance Program funding rounds called biannually and funding allocated.	
Program and Village Enhancement Plan (VEP) allocations	Attendance at and involvement in Orange360 activities.	
Support the development and implementation of improvement projects for the local Halls, School of Arts	Increase social media presence and interaction with community.	
and other community facilities Work proactively with community groups to support local	Facilitation of Event Management Applications and support of event organisers.	
events 2.4 The community and ratepayers have confidence in	and are engaged with Blavney Shire Council	
Deliver Councils Community Engagement Strategy	Review Community Engagement Strategy Review.	
utilising various channels and methods to enhance community awareness and participation in Council	Community Participation Plan Investigate Online.	
services and decision making	Investigate Online. Rates Tool.	
Information is delivered effectively and efficiently	Increase e-newsletter distribution list.	
Encourage sound governance practice and build the capacity and capability of local leaders within community organisations	Promote Online Planning and Customer Request platforms.	
	Seek training opportunities to build capacity and capability of local leaders.	





Future Direction 3 – Promote Blayney Shire to grow the Local and Visitor Economy

ual get	\$ 152k	\$ 453k	
Annual Budget	Income	Expenses	

Strategic Objectives/Strategies	Actions
3.1 A viable and productive agricultural sector	
Support the growth of the Shire while preserving productive agricultural land and integrate sustainable industries into the future Ensure local planning instruments and strategies support the agricultural sector	Ensure Land Use conflict is minimised and/or mitigated where on or adjoining agricultural lands and operations. Manage the water supply bores in rural locations to provide a secure 'non-potable' supply of water to the Shire
Maintain the availability and quality of water for use in rural areas	Participate in Central NSW Water Utilities Alliance
3.2 A responsible and prosperous mining industry that the improvement of the Shire	It is engaged with the community, working towards
Engage and advocate on behalf of the community on the corporate and environmental responsibilities of the mining sector	Attend Community Consultative Committee meetings Attend Mining and Energy Related Councils meetings Advocate to the NSW Government for continuation of the Resources for Regions funding program
3.3 Growing and connected tourism networks that advillages and tourism product within the Shire	d value to the vision and appeal of our heritage
Implement the Orange Region Destination Management Plan	Work with Orange 360 to support Orange Region Destination Marketing activities
Work with, and support Orange360 and Central NSW Tourism	Provide support to the Blayney Visitor Information Centre
Provide support to local businesses and event organisers	Attend meeting with Central NSW JO and Orange360 Share relevant grant opportunities and
Continue to support the Tourism Development Fund	training/networking events with local businesses and event organisers Assist with promotion of events
	Allocate funding through the Tourism Development Program

Strategic Objectives/Strategies	Actions
3.4 An attractive shire for employment opportunities with industrial, business, tourism and planned housing residential growth	
Implement the Blayney Mainstreet and Millthorpe Village Centre Masterplans Facilitate the development of new residential housing in Blayney and Villages	Deliver High Pedestrian Activity Areas. Develop projects and identify funding opportunities for Blayney Mainstreet and Millthorpe Village Centre Masterplan projects
Seek opportunities to build a vibrant local retail and business sector	Work with stakeholders and partners to identify affordable housing opportunities
Regularly review and update, planning instruments, strategies and policies	Support business opportunities Review Infrastructure Contributions Plan Commence Millthorpe Settlement Strategy Addendum Commence a Planning Proposal to update the Blayney Local Environmental Plan 2012 in response to the Blayney Flood Study (Storm 2022)





Future Direction 4 – Enhance facilities and networks that support Community, Sport, Heritage and Culture

ual get	\$ 183k	\$ 4.0m
Annual Budget	Income	Expenses

Strategic Objectives/Strategies	Actions
4.1 We are an inclusive, diverse and welcoming comn	nunity
Engage with young people to facilitate and progress activities within the Shire Implement the Disability Inclusion Action Plan Facilitate engagement of key stakeholders of the local community services sector	Allocate funding through Youth Week Grants program Six monthly and annual reporting on outcomes from Disability Inclusion Action Plan Engagement of Disability Inclusion Action Plan Working Group
	Support Blayney Interagency meetings and networks
4.2 Provide facilities that support increased participat	
Sporting events are supported by Council, volunteers and state sporting bodies so that they are coordinated and well resourced Implement Blayney Shire Sports and Recreation Masterplan to enhance and improve sporting facilities CentrePoint Sport and Leisure Centre is managed in a manner to maximise patronage and participation in fitness activities	 Implement Councils' Parks and Recreation Asset Management Plan Deliver sports lighting at <i>Stillingfleet netball</i> and <i>Lyndhurst Recreation Ground tennis court</i> <i>Deliver Redmond Oval, Millthorpe cricket nets</i> <i>upgrade.</i> <i>Install new electronic scoreboard at King George</i> <i>Oval, Blayney.</i> Deliver carpark improvements at King George Oval, Blayney. Delivery Blayney Showground Masterplan Coordinate User Group meetings for sporting facilities and major projects Ensure fitness programs and services maximise patronage and participation at CentrePoint

Strategic Objectives/Strategies	Actions				
4.3 Heritage and First Nations significant sites in the natural and built environment are protected					
Identify items of natural and built heritage in Blayney Shire Heritage Advisory services continue to be provided to owners of heritage items ensuring heritage is preserved whilst allowing development to occur Ensure the Shire's 8 heritage listed cemeteries are maintained and protected	Ongoing engagement with Orange Local Aboriginal Lands Council Facilitate and provide Heritage Architect Advisory service Allocate funding through Local Heritage Assistance Program Finalisation of the Blayney Shire Cemeteries				
4.4 The shire is a centre for cultural interest, arts, per	Vegetation Plan				
Encourage the use of the Blayney Shire Community Centre as a facility for events	Number of events that utilise Blayney Shire Community Centre				
Provide effective and consumer friendly library services in the Blayney Shire	Music Scholarship program and maintain Council's support of Regional Music Programs				
Maintain partnerships with local arts and cultural groups	Maintain and operate Blayney Library via Service Level Agreement in place with Orange City Council Continued support of Arts OutWest, Platform Arts Hub				
	and local museums				



Future Direction 5 – Protect Our Natural Environment

Annual Budget \$ 2.2m Income \$ 3.2m

Expenses

Strategic Objectives/Strategies	Actions
5.1 Retain and enhance open spaces; with a focus on	regeneration of native vegetation
Ongoing liaison, support and participation with Local Land Services, Landcare and as a constituent Council Upper Macquarie County Council Maintain and strengthen partnerships with organisations responsible for natural resource management and feral pest control Review the Roadside Vegetation Management Plan to ensure high environmental value vegetation is protected, road safety outcomes maintained and any clearing is undertaken following agreed principles and guidelines Support Council's native tree planting program and community engagement	Attendance at and involvement in advocacy activities. Prepare concept plan for Presidents Walk Implement Develop a Parkland Tree Planting design, replacement and expansion program Detailed design for Beaufort Street Park Cemeteries Vegetation Management Plan Native Tree Planting Program
5.2 The Belubula River, waterways and tributaries tha supply sources are clean, healthy and biodiverse	t flow into our regional water catchments and water
 supply sources are clean, healthy and biodiverse Prepare a shire wide onsite sewerage waste-water strategy Clean up waterways throughout the Shire including removal of willow trees, other noxious species, creating wildlife habitat Stormwater Management Plans are prepared for Blayney, Millthorpe and Carcoar and projects scoped for funding Ensure provision of Sewerage Treatment and Recycled Water Treatment Plant is adequate for the growth of the Shire and promotes Residential Development 	Finalise and implement Blayney Shire Onsite Sewerage Management Policy Sewerage Strategic Business Plan Stormwater Management Plan for Blayney Local Flood Study for Blayney Township Progress Millthorpe Stormwater Management Plan study

5.3 We are on the path to achieving net zero emissions and adapting to climate change risks and	I
opportunities	

Facilitate new energy sources, sustainable development and farming practices within the Shire	Finalise Business Case and Capital Expenditure Review for Blayney Solar Farm
Implement the Blayney Shire Renewable Energy Action Plan Continue to investigate and challenge emerging renewable energy sources	Lodge Development Application for Blayney Solar Farm Investigate behind the meter battery/solar solutions Develop Fleet strategy for electric/hybrid vehicle solutions

5.4 Recycling and innovative diversion of waste will reduce the volume deposited in Council's Landfill	

Ensure Waste Management Services are delivered	Review Village Recycling Station Service Support
in a financially sustainable manner	Promote Garage Sale Trail
Develop and promote programs with NetWaste that increase recycling and reuse	Review Bulky Waste Collection Service
Review services and introduction of a Green Bin in Waste Collection Services	Investigate voucher system for Blayney Waste Management Facility
Investigate establishment of 'return and earn' opportunities within the Shire	Review of Street Cleaning program



Resourcing Strategy

The Resourcing plans should be read in conjunction with the Delivery and Operational Plans. As part of the Integrated Planning and Reporting Framework councils are also required to develop resourcing plans that support the achievement of activities and tasks within the Delivery and Operational Plan.

These plans include:

Long Term Financial Plan

The Long Term Financial Plan is an important part of Council's strategic planning process. This is the point where long-term community aspirations and goals are tested against financial realities. It is also where Council and the community may decide what resources councils need to influence and work with other parties so that they might deliver on responsibilities.

Asset Management Plans

The Asset Management Policy is a Council endorsed policy which sets the broad framework for undertaking asset management in a structured and coordinated way. It outlines why and how asset management will be undertaken. It provides a clear direction for asset management and defines key principles that underpin asset management for the council.

Workforce Management Plan

Council's Resourcing Strategy documents can be accessed from its website: https://www.blayney.nsw.gov.au/council/council-information/plans-and-strategies#resourcing.

An effective workforce strategy aims to provide Council with the people best able to inform its strategic direction, develop innovative approaches to complex issues and deliver appropriate services effectively and efficiently.

Revenue Policy

Council is required to include in its Operational Plan Council's annual statement of revenue policy.

The Revenue Policy includes details of:

- Estimated income and expenditure (Income statement and capital expenditure)
- Ordinary rates and special rates
- Proposed fees and charges
- > The Council's proposed pricing methodology
- Proposed borrowings

The Local Government Act 1993 prescribes that Council may raise revenue in a number of different ways. These include rates, charges, fees, grants, borrowings and investments.

Included in this Revenue Policy is Council's income statements and capital expenditure program (4 years), rating structure, pricing policy, proposed borrowings and schedule of Fees and Charges.

Income Statement – 4 Years

come Statement = 4 Tears	Projected Years			
INCOME STATEMENT – CONSOLIDATED	2024/25 \$'000	2025/26 \$'000	2026/27 \$'000	2027/2 \$'00
Income from Continuing Operations				
REVENUE				
Rates & Annual Charges	14,055	15,668	17,451	17,920
User Charges & Fees	1,772	1,893	1,922	2,09
Other Revenues	278	286	293	30
Grants & Contributions provided for Operating Purposes	5,907	5,189	5,322	5,450
Grants & Contributions provided for Capital Purposes	5,760	3,131	1,191	10,384
Interest & Investment Revenue	863	818	798	739
Other Income:				
Net gains from the disposal of assets	-	41	6	8
Joint Ventures & Associated Entities	25	25	25	2
Total Income from Continuing Operations	28,660	27,050	27,008	36,998
EXPENSES FROM CONTINUING OPERATIONS				
Employee Benefits & On-Costs	8,249	8,617	8,907	9,219
Borrowing Costs	173	156	139	12 ⁻
Materials & Contracts	6,479	6,725	7,204	7,136
Depreciation & Amortisation	8,363	8,529	8,699	8,866
Other Expenses	1,180	1,256	1,206	1,23
Net Losses from the Disposal of Assets	5	-	-	
Joint Ventures & Associated Entities	-	-	-	
Total Expenses from Continuing Operations	24,449	25,283	26,156	26,573
Operating Result from Continuing Operations	4,212	1,767	852	10,42
Net Operating Result before Grants and Contributions provided for Capital Purposes	(1,548)	(1,363)	(339)	4

Projected				
	2024/25	2025/26	2026/27	2027/28
INCOME STATEMENT – GENERAL	\$'000	\$'000	\$'000	\$'000
Income from Continuing Operations				
REVENUE				
Rates & Annual Charges	12,431	13,988	15,713	16,121
User Charges & Fees	1,407	1,500	1,486	1,582
Other Revenues	278	286	293	301
Grants & Contributions provided for Operating Purposes	5,907	5,189	5,322	5,456
Grants & Contributions provided for Capital Purposes	5,620	2,989	1,048	4,443
Interest & Investment Revenue	582	544	505	491
Other Income:				
Net gains from the disposal of assets	-	41	6	80
Joint Ventures & Associated Entities	25	25	25	25
Total Income from Continuing Operations	26,251	24,562	24,397	28,499
	20,201	24,302	24,337	20,433
EXPENSES FROM CONTINUING OPERATIONS				
Employee Benefits & On-Costs	7,904	8,257	8,536	8,834
Borrowing Costs	151	140	129	118
Materials & Contracts	5,484	5,717	6,042	6,030
Depreciation & Amortisation	7,588	7,739	7,893	8,044
Other Expenses	1,180	1,256	1,206	1,231
Net Losses from the Disposal of Assets	5	-	-	-
Joint Ventures & Associated Entities	-	-	-	-
Total Expenses from Continuing Operations	22,312	23,109	23,807	24,258
Operating Result from Continuing Operations	3,939	1,453	591	4,241
Net Operating Deputt before Operate and Operative time				
Net Operating Result before Grants and Contributions provided for Capital Purposes	(1,681)	(1,536)	(457)	(202)

	Projected Years				
	2024/25	2025/26	2026/27	2027/28	
INCOME STATEMENT – SEWER	\$'000	\$'000	\$'000	\$'000	
Income from Continuing Operations					
REVENUE					
Rates & Annual Charges	1,624	1,680	1,738	1,799	
User Charges & Fees	365	392	436	511	
Other Revenues	-	-	-	-	
Grants & Contributions provided for Operating Purposes	-	-	-	-	
Grants & Contributions provided for Capital Purposes	140	141	143	5,941	
Interest & Investment Revenue	280	274	293	248	
Other Income:					
Net gains from the disposal of assets	-	-	-	-	
Joint Ventures & Associated Entities	-	-	-	-	
Total Income from Continuing Operations	2,409	2,488	2,610	8,499	
EXPENSES FROM CONTINUING OPERATIONS					
Employee Benefits & On-Costs	345	359	371	384	
Borrowing Costs	21	16	9	3	
Materials & Contracts	995	1,008	1,162	1,106	
Depreciation & Amortisation	775	790	806	822	
Other Expenses	-	-	-	-	
Net Losses from the Disposal of Assets	-	-	-	-	
Joint Ventures & Associated Entities	-	-	-	-	
Total Expenses from Continuing Operations	2,136	2,173	2,349	2,315	
Operating Result from Continuing Operations	273	315	261	6,184	
Net Operating Result before Grants and Contributions provided					
for Capital Purposes	133	173	118	243	

Income Statement: By Activity

	Operating	Operating	Net Cost of
NET COST OF SERVICES 2024/25	\$'000	Expenditure \$'000	Service \$'000
Administration & Support Services			
Governance	86	1,205	(1,119)
Executive Support Services	13	749	(736)
Corporate Support Services	184	2,074	(1,890)
Engineering Support Services	152	2,060	(1,908)
Environmental Support Services	5	417	(412)
Public Order & Safety			
Rural Fire Services	50	683	(633)
Animal Control	14	136	(122)
Emergency Services		59	(59)
Health Health/Food Control	-		(())
Environment	9	20	(11)
			(4.44)
Noxious Plants	-	141 1,326	(141)
Domestic Waste Management	1,181 621		<u>(145)</u> 9
Other Waste Management Street Cleaning	021	612 188	(188)
Urban Stormwater Drainage	-	216	(188)
Community Services & Education	-	210	(210)
Community Services Administration	-	10	(10)
Families & Children Services		5	(10)
Youth Services	3	6	(3)
Housing & Community Amenities	0	Ū	(0)
Public Cemeteries	78	100	(22)
Public Conveniences	7	192	(185)
Street Lighting	25	88	(63)
Town Planning	142	360	(218)
Sewer Supplies			
Sewerage Services	2,269	2,136	133
Recreation & Culture			
Public Libraries	85	283	(198)
Blayney Shire Community Centre	19	205	(186)
Public Halls (Villages and CWA)	2	29	(28)
Other Cultural Services	-	7	7)
CentrePoint Sports & Leisure Centre	-	1,184	(1,184)
Sporting Grounds	22	439	(417)
Parks & Gardens	-	1,161	(1,161)
Showground	23	232	(209)
Manufacturing & Construction			-
Building Control	261	209	52
Quarries & Pits Transport & Communication	383	419	(36)
	0.500	E 000	(0.400)
Local Roads	2,506	5,669	(3,163)
Regional Roads	348 2	284 549	(547)
Local Bridges	2	549	(547)

NET COST OF SERVICES 2024/25	Operating Income \$'000	Operating Expenditure \$'000	Net Cost of Service \$'000
Footpaths	-	176	(176)
Kerb & Guttering	-	185	(185)
Other Transport & Communication	135	189	(54)
Economic Affairs			
Tourism & Area Development	37	334	(297)
Industrial Development Promotion	13	36	(23)
Private Works	102	82	20
Real Estate	(2)	16	(17)
General Purpose Revenue			
Net Rates & Annual Charges	10,903	(30)	10,934
Financial Assistance Grant	2,625	-	2,625
Interest on Investments	564	-	564
Joint Ventures	25	-	25
	22,895	24,442	(1,548)

	Operating		Net Cost of
NET COST OF SERVICES 2025/26		Expenditure	Service
Administration & Support Services	\$'000	\$'000	\$'000
Governance		4 000	(4.404)
Executive Support Services	89	1,283	(1,194)
Corporate Support Services	13	782	(768)
Engineering Support Services	189	2,098	(1,909)
Environmental Support Services	172	2,267	(2,095)
Public Order & Safety	6	432	(427)
Rural Fire Services	50	698	(649)
Animal Control	14	141	(648)
	14	60	(127)
Emergency Services Health		60	(60)
Health/Food Control	9	20	(44)
Environment	9	20	(11)
Noxious Plants		4 4 4	(4.4.4)
		144	(144)
Domestic Waste Management	1,188	1,374	(186)
Other Waste Management Street Cleaning	628	634	(6)
U	-	195	(195)
Urban Stormwater Drainage Community Services & Education	-	221	(221)
Community Services Administration	-	10	(10)
Families & Children Services		5	(10)
Youth Services	3	6	(3)
Housing & Community Amenities		0	(3)
Public Cemeteries	80	104	(24)
Public Conveniences	7	200	(192)
Street Lighting	25	91	(66)
Town Planning	146	375	(229)
Sewer Supplies		0.0	(===;
Sewerage Services	2,347	2,173	173
Recreation & Culture		_,	
Public Libraries	87	293	(206)
Blayney Shire Community Centre	20	211	(191)
Public Halls (Villages and CWA)	2	30	(28)
Other Cultural Services	-	7	(7)
CentrePoint Sports & Leisure Centre	-	1,150	(1,150)
Sporting Grounds	23	453	(430)
Parks & Gardens	-	1,199	(1,199)
Showground	23	239	(216)
Manufacturing & Construction			
Building Control	269	218	51
Quarries & Pits	445	487	(42)
Transport & Communication			. /
Local Roads	1,726	5,821	(4,095)
Regional Roads	355	294	62
Local Bridges		552	(552)
Footpaths	-	180	(180)

59 | Page

NET COST OF SERVICES 2025/26	Operating Income \$'000	Operating Expenditure \$'000	
Other Transport & Communication	139	192	(54)
Economic Affairs			
Tourism & Area Development	38	349	(311)
Industrial Development Promotion	13	37	(24)
Private Works	106	85	20
Real Estate	(3)	13	(16)
General Purpose Revenue			
Net Rates & Annual Charges	12,455	(31)	12,486
Financial Assistance Grant	2,709	-	2,709
Interest on Investments	520	-	520
Joint Ventures	25	-	25
	23,919	25,283	(1,363)

	Operating	Operating	Net Cost of
NET COST OF SERVICES 2026/27	Income \$'000	Expenditure \$'000	Service
Administration & Support Services	\$ 000	\$ 000	\$'000
Governance	92	1,225	(1,133)
Executive Support Services	13	803	(790)
Corporate Support Services	195	2,155	(1,960)
Engineering Support Services	193	2,135	(1,900)
Environmental Support Services	6	447	(442)
Public Order & Safety	0		(++2)
Rural Fire Services	50	715	(665)
Animal Control	15	145	(130)
Emergency Services	10	62	(62)
Health		02	(02)
Health/Food Control	10	21	(11)
Environment	10	21	(11)
Noxious Plants	_	138	(138)
Domestic Waste Management	1,223	1,421	(198)
Other Waste Management	634	656	(22)
Street Cleaning		202	(202)
Urban Stormwater Drainage	-	225	(225)
Community Services & Education			()
Community Services Administration	-	11	(11)
Families & Children Services	-	5	(5)
Youth Services	3	6	(2)
Housing & Community Amenities			• •
Public Cemeteries	83	108	(25)
Public Conveniences	8	207	(199)
Street Lighting	28	94	(66)
Town Planning	150	386	(236)
Sewer Supplies			
Sewerage Services	2,468	2,349	118
Recreation & Culture			
Public Libraries	89	297	(208)
Blayney Shire Community Centre	20	217	(196)
Public Halls (Villages and CWA)	2	31	(29)
Other Cultural Services	-	8	(8)
CentrePoint Sports & Leisure Centre	-	1,122	(1,122)
Sporting Grounds	23	467	(443)
Parks & Gardens	-	1,235	(1,235)
Showground	24	246	(222)
Manufacturing & Construction			
Building Control	277	225	53
Quarries & Pits	399	446	(48)
Transport & Communication			
Local Roads	1,745	5,971	(4,227)
Regional Roads	357	304	53
Local Bridges	-	555	(555)
Footpaths	-	184	(184)

NET COST OF SERVICES 2026/27	Operating Income \$'000	Operating Expenditure \$'000	Net Cost of Service \$'000
Kerb & Guttering	-	193	(193)
Other Transport & Communication	143	196	(53)
Economic Affairs			
Tourism & Area Development	39	361	(322)
Industrial Development Promotion	14	38	(25)
Private Works	109	88	21
Real Estate	(5)	10	(15)
General Purpose Revenue			
Net Rates & Annual Charges	14,147	(32)	14,179
Financial Assistance Grant	2,775	-	2,775
Interest on Investments	496	-	496
Joint Ventures	25	-	25
	25,816	26,156	(339)

	Operating	Operating	Net Cost of
NET COST OF SERVICES 2027/28		Expenditure	Service
Administration & Support Services	\$'000	\$'000	\$'000
Administration & Support Services		1.070	
Governance	94	1,270	(1,176)
Executive Support Services	14	832	(818)
Corporate Support Services	200	2,225	(2,025)
Engineering Support Services	194	2,411	(2,218)
Environmental Support Services	6	463	(457)
Public Order & Safety			(0.0.4)
Rural Fire Services	50	731	(681)
Animal Control	15	150	(135)
Emergency Services		63	(63)
Health	1	_	
Health/Food Control	10	22	(12)
Environment			
Noxious Plants	-	141	(141)
Domestic Waste Management	1,259	1,463	(205)
Other Waste Management	641	680	(39)
Street Cleaning	-	209	(209)
Urban Stormwater Drainage	-	230	(230)
Community Services & Education			
Community Services Administration	-	11	(11)
Families & Children Services	-	5	(5)
Youth Services	4	6	(2)
Housing & Community Amenities			
Public Cemeteries	85	111	(26)
Public Conveniences	8	214	(206)
Street Lighting	29	97	(60)
Street Lighting	-		(69)
Town Planning Sewer Supplies	154	399	(245)
Sewerage Services	0.550	0.045	0.40
Recreation & Culture	2,558	2,315	243
			(2.1.2)
Public Libraries	92	305	(213)
Blayney Shire Community Centre	21	223	(202)
Public Halls (Villages and CWA)	2	32	(30)
Other Cultural Services	-	8	(8)
CentrePoint Sports & Leisure Centre	-	1,146	(1,146)
Sporting Grounds	24	481	(457)
Parks & Gardens	-	1,272	(1,272)
Showground	25	254	(229)
Manufacturing & Construction			
Building Control	285	232	53
Quarries & Pits	462	516	(53)
Transport & Communication			
Local Roads	1,829	6,126	(4,296)
Regional Roads	359	314	45
Local Bridges	-	558	(558)
Footpaths	-	187	(187)

NET COST OF SERVICES 2027/28	Operating Income \$'000	Operating Expenditure \$'000	
Kerb & Guttering	-	196	(196)
Other Transport & Communication	147	200	(53)
Economic Affairs			
Tourism & Area Development	41	370	(329)
Industrial Development Promotion	14	39	(25)
Private Works	113	92	22
Real Estate	(7)	7	(14)
General Purpose Revenue			
Net Rates & Annual Charges	14,522	(33)	14,555
Financial Assistance Grant	2,888	-	2,888
Interest on Investments	451	-	451
Joint Ventures	25	-	25
	26,614	26,573	41

Capital Expenditure Program – 4 Years

Capital Expenditure Program	Project Funded By				/	
2024/25	Original Budget 2024/25	General	Grants & Contributions	Restriction/ Borrowings*	Other	
Buildings						
Council Buildings & Public Halls						
Building Renewal Work	51,750	51,750				
Buildings Renewals – SV Sustainability Model	582,250	,			582,250	
Total Buildings	634,000	51,750	-	-	582,250	
Other Structures						
Public Cemeteries						
Infrastructure Works	11,550	11,550				
Blayney Rotary Lookout**			138,000			
Parks, Recreation & Sporting Grounds	157,560	19,560	136,000			
Village Enhancement Program**	101 110	404 440				
Total Other Structures	121,440	121,440	400.000			
**General allocation is funded via the Village Enhancer	290,550 nent Program	152,550	138,000	-	-	
Plant & Equipment	-					
Information Technology						
Councillors - iPad Replacement/Accessories	16,500	16,500				
Mobile Device Replacements	5,000	5,000				
Mobile Phone Replacements	5,000	5,000				
Server Replacement	11,000	11,000				
PC Replacements	60,000	60,000				
Network Switches 10GB Upgrades	8,000	8,000				
UPS Battery Back up	7,000	7,000				
Assetfinda Field App	13,000	13,000				
Airlock Project	18,000	18,000				
Fleet Replacement Program**	10,000	10,000				
Minor Plant & Tools Replacement	33,259	33,259				
Light Vehicle Replacement	404,517	324,479		80,038		
P660 - Dynapac CA3500	156,832	, -		156,832		
P661 - Dynapac CA3500	156,832			156,832		
P663 - Dynapac CA500PD	205,504			205,504		
P40 - Isuzu NH Rigid Haul Truck	86,528			86,528		
P601 - Hino 500 Series	125,466			125,466		
P602 - Hino 500 Series	125,466			125,466		
P603 - Hino 500 Series	125,466			125,466		
P77 - John Deere 6095MC	81,120			81,120		
P78 - John Deere 6095MC	81,120			81,120		
Minor Plant & Equipment				,•		
Minor Assets - Administration Office	3,650	3,650				
Minor Assets – Community Centre	6,250	6,250				
Minor Assets – Blayney Library	18,446	0,200	18,446			
Total Plant & Equipment	1,753,956	511,138	18,446	1,224,372	_	

Capital Expenditure Program			Project Fu	nded By	
2024/25	Original Budget 2024/25	General	Grants & Contributions	Restriction/ Borrowings*	Other
Infrastructure	202-123	General	Contributions	Borrowings	Other
Urban Stormwater					
Renewals	69,400	69,400			
Renewals – SV Sustainability Model	126,600	03,400			126,600
Shared Pathways & Footpaths	120,000				120,000
Footpath Renewals	51,204	51,204			
Design Works – Three Brothers Road to Accessible Amenities at Newbridge					
Showground**	10,000	10,000			
Heritage Pavement for Millthorpe Village - Victoria St - Montgomery St	280,644		280,644		
Charles St - FP - Adelaide St - Osman St (Blayney AMP 8)	51,142	51,142			
Hawke St - FP - Stirling PI - Ewin St (Blayney AMP 21)	30,442	30,442			
Ewin St - FP - Existing - Palmer Street (Blayney AMP 18)	24,354	24,354			
Naylor St - FP - Stoke Ln - Bridge (Carcoar AMP Ad2)	27,427	27,427			
Kerb & Gutter					
Network Renewals	66,000	66,000			
Road Rehabilitation Local Roads					
Browns Creek Road	600,000		600,000		
Richards Lane	1,246,000		1,246,000		
Hobbys Yards Road	2,000,000		2,000,000		
LRCI4 - Forest Reefs Road Heavy Patching - Cowriga Creek Bridge to Carcoar Road Intersection	309,927		309,927		
Spring Hill Road - Preliminary Design Works	60,000	60,000			
Gravel Resheeting Program	417,778	417,778			
Heavy Patching Program	800,000	262,699	537,301		
Reseal Program	455,271	455,271			
Renewals - SV Sustainability Model	-				-
Bridges & Culverts					
Culvert Renewal Program	172,828	172,828			
Brady Rd Culvert - Investigation	10,000	10,000			
Newbridge Rd Culvert	233,543		233,543		
Coombing St Crossing*	1,000,000		1,000,000		
Carcoar Dam Rd Culvert	67,172	67,172			
Total Infrastructure	8,109,731	1,775,716	6,207,415	-	126,600
Sewerage Infrastructure					
Network Assets					
Step Screen – Replacement	90,456			90,456	
Recycle Water Treatment Plant	30,000			30,000	
Pump Replacement Program	50,000			50,000	
Lining/replacement of Sewer Mains	450,000			450,000	
Total Sewerage Infrastructure	620,456	-	-	620,456	-
TOTAL CAPITAL EXPENDITURE	11,408,693	2,491,154	6,363,861	1,844,828	708,850

* Funding source and project scope is subject to change dependent on whether grant funding opportunities become available ** Represents gross replacement value of new fleet which is partially funded by sale of existing asset

Capital Expenditure Program		Project Funded By			
2025/26	Original Budget 2025/26	General	Grants & Contributions	Restriction/ Borrowings*	Other
Buildings					
Council Buildings & Public Halls					
Building Renewal Work	53,561	53,561			
Renewable Energy Project – Community Centre*	20,000		20,000		
Buildings Renewals – SV Sustainability Model	594,439				594,439
Total Buildings	668,000	53,561	20,000	-	594,439
Other Structures					
Public Cemeteries					
Infrastructure Works	11,850	11,850			
Parks, Recreation & Sporting Grounds					
Village Enhancement Program	157,500	157,500			
Total Other Structures	169,350	169,350	-	-	-
Plant & Equipment					
Information Technology					
Councillors - iPad Replacement/Accessories	2,500	2,500			
Mobile Device Replacements	5,000	5,000			
Mobile Phone Replacements	5,000	5,000			
Fleet Replacement Program**					
Minor Plant & Tools Replacement	34,590	34,590			
Light Vehicle Replacements	975,258	853,773		121,485	
P43 - Isuzu NPR55-155 MWB	104,612			104,612	
P52 - Grader Cat 12M	518,932			518,932	
P630 - Isuzu watercart	309,338			309,338	
P72 - John Deere 5725 awd bucket	95,613			95,613	
LC005 - Flail mower	37,121			37,121	
LC006 - Flail mower	37,121			37,121	
LC007 - Flail mower	22,497			22,497	
LC008 - Flail mower	22,497			22,497	
Sewer jetting trailer	95,613			95,613	
Minor Plant & Equipment					
Minor Assets - Administration Office	3,750	3,750			
Minor Assets – Community Centre	6,400	6,400			
Minor Assets – Blayney Library	18,907		18,907	•	
Total Plant & Equipment	2,294,749	911,013	18,907	1,364,829	-

Capital Expenditure Program			Project Fu	nded By	
2025/26	Original Budget 2025/26	General	Grants & Contributions	Restriction/ Borrowings*	Other
Infrastructure					
Urban Stormwater					
Renewals	71,000	71,000			
Renewals – SV Sustainability Model	130,000				130,000
Shared Pathways & Footpaths					
Footpath Renewals	52,484	52,484			
Medway St - Kerb Blisters - Somers PI - Highway (Blayney AMP 7)	8,915	8,915			
Carcoar St - FP - Ogilvy St - Carcoar St (Blayney AMP 15)	8,737	8,737			
Burns St FP - Existing - Henry St (Blayney AMP AD11)	12,481	12,481			
Kurt Fearnley Park - Flood Plain Access (Carcoar AMP AD1)	23,774	23,774			
Blake St/George St FP - Park St - Existing (Millthorpe AMP AD11)*	365,600	40,000	325,600		
Trunkey St FP - Caloola St - New Bus Shelter (Newbridge AMP AD2)	12,481	12,481			
Toomey St Kerb Ramps - Toomey St - Trunkey St (Newbridge AMP 2)	1,997	1,997			
Blayney St - FP - Caloola St - Railway Bridge (Newbridge AMP 3)	50,638	50,638			
Road Rehabilitation Local Roads					
Forest Reefs Road	781,042	781,042			
RLRRF - Tallwood Road Pavement Renewal - Slatteries Creek to Dicksons Lane	761,197		761,197		
RLRRF - Garland Road Heavy Patching - Leabeater Street to Shire Boundary	761,197		761,197		
Tallwood Road Pavement Renewal	812,900				812,900
Gravel Resheeting Program	432,400	432,400			
Heavy Patching Program	587,620	587,620			
Reseal Program	471,205	471,205			
Renewals - SV Sustainability Model	812,903				812,903
Bridges & Culverts					
Barry Road Bridge Structural Upgrade	180,000	180,000			
Total Infrastructure	6,338,572	2,734,775	1,847,994	-	1,755,803
Sewerage Infrastructure					
Network Assets					
Odour Control Blower	28,275			28,275	
Electrical Replacements	217,532			217,532	

TOTAL CAPITAL EXPENDITURE 1,845,636 9,951,478 3,868,699 1,886,901 2,350,242

235,000

480,807

* Funding source and project scope is subject to change dependent on whether grant funding opportunities become available ** Represents gross replacement value of new fleet which is partially funded by sale of existing asset

Lining/Replacement of Sewer Mains

Total Sewerage Infrastructure

-

235,000

480,807

-

-

Capital Expenditure Program		Project Funded By			
2026/27	Original Budget 2026/27	General	Grants & Contributions	Restriction/ Borrowings	Other
Buildings					
Council Buildings & Public Halls					
Building Renewal Work	55,436	55,436			
Visitor Information Centre – Verandah Replacement	70,000	70,000			
Buildings Renewals – SV Sustainability Model	386,564				386,564
Parks, Recreation & Sporting Grounds					
Renewable Energy Project – Blayney Showground*	30,000		30,000		
Napier Oval Kiosk Upgrade*	150,000		150,000		
Total Buildings	692,000	125,436	180,000	-	386,564
Other Structures					
Public Cemeteries					
Infrastructure Works	12,150	12,150			
Parks, Recreation & Sporting Grounds		,			
Village Enhancement Program	164,500	164,500			
Total Other Structures	176,650	176,650	-	-	-
Plant & Equipment					
Information Technology					
Councillors - iPad Replacement/Accessories	2,500	2,500			
Mobile Device Replacements	5,000	5,000			
Mobile Phone Replacements	5,000	5,000			
Supply and Install of Storage Area Network (SAN)	25,000	25,000			
CCTV Cameras	10,000	10,000			
Fleet Replacement Program**					
Minor Plant & Tools Replacement	35,973	35,973			
Light Vehicle Replacements	416,471	416,471			
PHV001 Isuzu Dual Cab Tipper	107,627			107,627	
PSV001 Hino Streetsweeper	375,525			375,525	
PSV002 Isuzu Patching Truck	380,204			380,204	
HP004 - CAT 432F2 Backhoe	245,670			245,670	
P89 Trimax Mower - Winged	23,397			23,397	
P208 - Road broom	52,644			52,644	
Minor Plant & Equipment					
Minor Assets - Administration Office	3,850	3,850			
Minor Assets - Blayney Library	19,380		19,380		
Minor Assets - Community Centre	6,550	6,550			
Blayney Community Centre – Commercial Freezer	5,000	5,000			
Total Plant & Equipment	1,719,791	515,344	19,380	1,185,067	-

Capital Expenditure Program			Project Fu	nded By	
2026/27	Original		Crente 9	Destriction	
	Budget 2026/27	General	Grants & Contributions	Restriction/ Borrowings	Other
Infrastructure				5	
Urban Stormwater					
Renewals	72,800	72,800			
Renewals – SV Sustainability Model	132,200				132,200
Shared Pathways & Footpaths					
Footpath Renewals	53,796	53,796			
Osman St FP - Existing - Martha St (Blayney AMP AD7)	14,073	14,073			
Mt Errol St FP - Polona St - Mt Errol St Existing (Blayney AMP 12)	36,552	36,552			
Crowson St - Pearce St - Montgomery St (AMP 9C)	46,056	46,056			
Blake St/George St FP - Park St - Existing (Millthorpe AMP AD11)*	91,417	10,000	81,417		
Road Rehabilitation Local Roads					
Renewals	1,359,795	1,359,795			
Hobbys Yard Road*	900,000	450,000	450,000		
Gravel Resheeting Program	447,534	447,534			
Heavy Patching Program	608,187	608,187			
Reseal Program	487,697	487,697			
Renewals - SV Sustainability Model	-				_
Bridges & Culverts					
Culvert Renewal Program	267,500	267,500			
Naylor Street Bridge – Abutment Repairs	100,000	100,000			
Total Infrastructure	4,617,607	3,953,990	531,417	-	132,200
Sewerage Infrastructure					
Network Assets					
Electrical Replacements	40,835			40,835	

TOTAL CAPITAL EXPENDITURE 7,501,258 4,771,420 730,797 1,480,277 518,764

14,375

240,000

295,210

-

* Funding source and project scope is subject to change dependent on whether grant funding opportunities become available ** Represents gross replacement value of new fleet which is partially funded by sale of existing asset

Fencing

Lining/Replacement of Sewer Mains

Total Sewerage Infrastructure

14,375

240,000

295,210

-

2027/28 Original Budge 2027/28 Grants & Contributions Restriction/ Borrowings Other Buding Budge Concil Buildings & Public Halls Other Contributions Restriction/ Borrowings Other Borrowings Building Renewal Work 57.376 57.376 57.376 57.376 Building Renewal Work 57.376 57.376 57.376 57.376 Building Renewals – SV Sustainability Model 579,624 579,627 579,627 Total Buildings 707,000 97.376 30,000 579,627 Other Structures 12,500 12,500 12,500 12,500 Parks, Recreation & Sporting Grounds 12,500 12,500 12,500 12,500 Village Enhancement Program 172,000 172,000 172,000 172,000 172,000 Park & Recreation & Sporting Grounds 2,500 2,500 2,500 2,500 12,500 12,500 12,500 12,500 12,500 12,500 12,500 12,500 12,500 12,500 12,500 12,500 12,500 12,500 12,500 12,500 12,500 12,5	Capital Expenditure Program		Project Funded By			
Council Buildings & Public Halls Image: Council Building Renewal Work S7.376 S7.376 <th< td=""><td>2027/28</td><td>Budget</td><td>General</td><td></td><td></td><td>Other</td></th<>	2027/28	Budget	General			Other
Building Renewal Work 57,376 57,376 30,000 30,000 Renewable Energy Project - Blayney Library* 30,000 40,000 40,000 40,000 579,62 579,62 Buildings Renewals - SV Sustainability Model 579,62 579,62 579,62 579,62 Other Structures 707,000 97,376 30,000 579,62 579,62 Other Structures 707,000 97,376 30,000 579,62 579,62 Other Structures 707,000 97,376 30,000 579,62 579,62 Other Structures 72,000 12,500 12,500 12,500 12,500 12,500 12,500 100,000	Buildings	i de la companya de l				
Building Renewal Work 57,376 57,376 30,000 30,000 Renewable Energy Project - Blayney Library* 30,000 40,000 40,000 40,000 579,62 579,62 Buildings Renewals - SV Sustainability Model 579,62 579,62 579,62 579,62 Other Structures 707,000 97,376 30,000 579,62 579,62 Other Structures 707,000 97,376 30,000 579,62 579,62 Other Structures 707,000 97,376 30,000 579,62 579,62 Other Structures 72,000 12,500 12,500 12,500 12,500 12,500 12,500 100,000	Council Buildings & Public Halls					
Renewable Energy Project – Blayney Libray* 30,000 30,000 S0,000 Blayney Shire Community Centre – Carpet Replacement 40,000 40,000 579,62 Buildings Renewals – SV Sustainability Model 579,62 579,62 579,62 Other Structures 707,000 97,376 30,000 - 579,62 Other Structures 707,000 97,376 30,000 - 579,62 Infrastructure Works 12,500 12,500 - - - Parks, Recreation & Sporting Grounds 12,500 172,000 - - - Village Enhancement Program 172,000 100,000 - - - Flant & Equipment Information Technology 244,500 - - - Information Technology 2,500 5,000 - - - Councillors - iPad Replacements 5,000 5,000 - - - Mobile Ponce Replacements 5,000 20,000 20,000 - - - Councillor		57.376	57.376			
Blayney Shire Community Centre - Carpet Replacement 40,000 40,000 40,000 Buildings Renewals - SV Sustainability Model 579,624 579,624 579,624 Other Structures 707,000 97,376 30,000 579,624 Other Structures 12,500 12,500 12 12 Public Cemeteries 12,500 12,500 12 12 Village Enhancement Program 172,000 100			- ,	30.000		
Buildings Renewals – SV Sustainability Model 579,624 0 579,62 Total Buildings 707,000 97,376 30,000 - 579,62 Other Structures 12,500 12,500 - - Public Cemeteries 12,500 12,500 - - - Village Enhancement Program 172,000 172,000 - - - Village Enhancement Program 172,000 172,000 - - - Total Other Structures 284,500 284,500 - - - Plant & Equipment - - - - - - Information Technology 2,500 - - - - - Councilors - iPad Replacements 5,000 5,000 - - - - Mobile Device Replacements 5,000 5,000 - - - - Corporate Management System upgrade 350,000 - - - -	Blayney Shire Community Centre - Carpet		40 000			
Total Buildings 707,000 97,376 30,000 579,62 Other Structures	•		10,000			579 624
Other Structures Public Cemeteries Infrastructure Works 12,500 Infrastructure Works 12,500 12,500 Parks, Recreation & Sporting Grounds 172,000 172,000 Village Enhancement Program 172,000 172,000 Heritage Park – Shade Sail Replacement 100,000 100,000 Total Other Structures 284,500 2 Plant & Equipment Information Technology Q Councillors - iPad Replacement/Accessories 2,500 5,000 Mobile Device Replacements 5,000 5,000 350,000 250,000 Councillors - iPad Replacements 5,000 5,000 350,000 20,000 East Structure Mobile Device Replacements 5,000 6,000 20,000 East Structure 350,000 PC Replacement/Additions 65,000 65,000 20,000 East Structure 30,416 HP001 - Loader Cat 950 407,579 407,579 407,579 407,579 HP003 - Grader Cat 12M 571,827 171,827 171,827 171,827 HV002 - Worksh			97,376	30.000	_	
Public CemeteriesImageImageImageImageInfrastructure Works12,50012,500ImageImageParks, Recreation & Sporting Grounds172,000172,000ImageWillage Enhancement Program172,000100,000ImageTotal Other Structures284,500284,500ImageTotal Other Structures284,500284,500ImagePlant & EquipmentImage284,500ImageCouncillors - IPad Replacement/Accessories2,500ImageMobile Device Replacements5,0005,000ImageCorporate Management System upgrade350,000ImageCouncillors - IPad Replacements5,00020,000ImageCorporate Management System upgrade350,000ImageImageCouncillors - IPad Replacements5,000ImageImageCouncillors - IPad Replacements5,000ImageImageCouncillors - IPad Replacements5,000ImageImageCouncillors - IPad Replacements350,000ImageImageCouncillors - IPad Replacements350,000ImageImageCouncillors - IPad Replacements353,855923,43930,416Heital Imagery20,00020,000ImageImageInfor Plant & Tools Replacements953,855923,43930,416HP003 - Grader Cat 950ImageImageImageHP003 - Grader Cat 950ImageImageImageHV002 - Workshop Truck130,182Im		101,000	01,010	00,000		010,024
Public CemeteriesImageImageImageImageInfrastructure Works12,50012,500ImageImageParks, Recreation & Sporting Grounds172,000172,000ImageWillage Enhancement Program172,000100,000ImageTotal Other Structures284,500284,500ImageTotal Other Structures284,500284,500ImagePlant & EquipmentImage284,500ImageCouncillors - IPad Replacement/Accessories2,500ImageMobile Device Replacements5,0005,000ImageCorporate Management System upgrade350,000ImageCouncillors - IPad Replacements5,00020,000ImageCorporate Management System upgrade350,000ImageImageCouncillors - IPad Replacements5,000ImageImageCouncillors - IPad Replacements5,000ImageImageCouncillors - IPad Replacements5,000ImageImageCouncillors - IPad Replacements350,000ImageImageCouncillors - IPad Replacements350,000ImageImageCouncillors - IPad Replacements353,855923,43930,416Heital Imagery20,00020,000ImageImageInfor Plant & Tools Replacements953,855923,43930,416HP003 - Grader Cat 950ImageImageImageHP003 - Grader Cat 950ImageImageImageHV002 - Workshop Truck130,182Im	Other Structures					
Parks, Recreation & Sporting Grounds 172,000 172,000 Village Enhancement Program 172,000 100,000 100,000 Total Other Structures 284,500 284,500 - - Plant & Equipment 284,500 2,500 - - - Plant & Equipment 5,000 2,500 - - - - Mobile Device Replacements 5,000 5,000 -						
Parks, Recreation & Sporting GroundsImage: Constraint of the structuresImage: Constraint of the structuresImage	Infrastructure Works	12,500	12,500			
Village Enhancement Program 172,000 172,000 172,000 Heritage Park - Shade Sail Replacement 100,000 100,000 100,000 Total Other Structures 284,500 284,500 100,000 Plant & Equipment 284,500 284,500 100,000 Mobile Device Replacement/Accessories 2,500 2,500 100,000 Mobile Device Replacements 5,000 5,000 100,000 Corporate Management System upgrade 350,000 350,000 100,000 PC Replacements 65,000 65,000 100,000 100,000 PIet Replacement System upgrade 350,000 20,000 100,000 100,000 PIet Replacement Program** 100 100,000 100,000 100,000 Hinor Plant & Tools Replacement 37,412 37,412 100,000 100,000 Light Vehicle Replacements 953,855 923,439 30,416 100,182 HV002 · Workshop Truck 130,182 130,182 130,182 130,182 HV003 · Mack Tipper 377,162 377,162	Parks, Recreation & Sporting Grounds	,	,			
Heritage Park – Shade Sail Replacement 100,000 100,000 Total Other Structures 284,500 284,500 - Plant & Equipment - Information Technology 2,500 2,500 - Councillors - iPad Replacement/Accessories 2,500 2,500 - - Mobile Device Replacements 5,000 5,000 - - Mobile Phone Replacements 5,000 5,000 - - Corporate Management System upgrade 350,000 20,000 20,000 - - Fleet Replacement/Additions 65,000 20,000 20,000 - - Fleet Replacement Program** - - - - - HP001 - Loader Cat 950 407,579 407,579 - 407,579 HP003 - Grader Cat 12M 571,827 571,827 - 571,827 HV002 - Workshop Truck 130,182 - 377,162 - 377,162 LC012 - Toro GM 3310 Front Deck Mower SD 82,732 82,732 82,732	· · ·	172.000	172.000			
Total Other Structures284,500284,500Plant & EquipmentInformation TechnologyCouncillors - iPad Replacement/Accessories2,5002,500Mobile Device Replacements5,0005,000-Mobile Phone Replacements5,0005,000-Mobile Phone Replacements5,00065,000-Corporate Management System upgrade350,0000-PC Replacement/Additions66,00065,000-Aerial Imagery20,00020,00020,000Fleet Replacement Program**Minor Plant & Tools Replacement37,41237,412Light Vehicle Replacements953,855923,43930,416HP003 - Grader Cat 12M571,827571,827HV002 - Workshop Truck130,182130,182HV003 - Mack Tipper377,162377,162TR001 - Sloanbuilt Dog Trailer109,499109,499LC012 - Toro GM 3310 Front Deck Mower SD82,73282,732P74 - McCormick Tractor91,24991,249P174 Amenity Trailer97,33297,332P175 Site Van72,99972,999P168 - VMS Message Board26,15826,158Minor Assets - Administration Office3,950-Minor Assets - Sommunity Centre6,7006,700Blayney Community Centre - Commercial5,5005,500						
Plant & Equipment Information Technology 2,500 Councillors - iPad Replacement/Accessories 2,500 Mobile Device Replacements 5,000 Mobile Phone Replacements 5,000 Mobile Phone Replacements 5,000 Corporate Management System upgrade 350,000 Corporate Management System upgrade 350,000 PC Replacement/Additions 65,000 Aerial Imagery 20,000 Fleet Replacement Program**				-	-	-
Information TechnologyImage: style			,		11	
Councillors - iPad Replacement/Accessories 2,500 2,500 4 4 Mobile Device Replacements 5,000 5,000 5 </td <td>Plant & Equipment</td> <td></td> <td></td> <td></td> <td></td> <td></td>	Plant & Equipment					
Councillors - iPad Replacement/Accessories 2,500 2,500 4 4 Mobile Device Replacements 5,000 5,000 5 </td <td>Information Technology</td> <td></td> <td></td> <td></td> <td></td> <td></td>	Information Technology					
Mobile Device Replacements5,0005,0006,000Mobile Phone Replacements5,0005,000350,000Corporate Management System upgrade350,00065,00066,000PC Replacement/Additions65,00020,00020,000Aerial Imagery20,00020,00020,000Fleet Replacement Program**060,001Minor Plant & Tools Replacement37,41237,412Light Vehicle Replacements953,855923,43930,416HP001 - Loader Cat 950407,579407,579HP003 - Grader Cat 12M571,827407,579HV002 - Workshop Truck130,182130,182HV003 - Mack Tipper377,162377,162TR001 - Sloanbuilt Dog Trailer109,499109,499LC013 - Toro GM 3310 Front Deck Mower SD82,73282,732P74 - McCormick Tractor91,24991,249P174 Amenity Trailer97,33297,332P175 Site Van72,99920,50826,158Minor Assets - Administration Office3,9503,950109,864Minor Assets - Administration Office3,9503,950100,000Minor Assets - Community Centre6,7006,700100,000Blayney Community Centre - Commercial5,5005,500100,000		2,500	2,500			
Mobile Phone Replacements5,0005,0000000Corporate Management System upgrade350,00065,00065,000665,00000PC Replacement/Additions65,00020,00020,00020,00010000Fleet Replacement Program**0000000Light Vehicle Replacement Sols Replacement37,41237,41237,412000HP001 - Loader Cat 950407,5790407,579407,5790000HV002 - Workshop Truck130,182571,827571,827571,827130,182130,1820130,1820130,1820130,1820109,49900	·					
Corporate Management System upgrade 350,000 350,000 PC Replacement/Additions 65,000	Mobile Phone Replacements					
PC Replacement/Additions 65,000 65,000 20,000 20,000 Aerial Imagery 20,000 20,000 20,000 1 1 Fleet Replacement Program** 0 0 0 1 1 Minor Plant & Tools Replacement 37,412 37,412 1 1 1 Light Vehicle Replacements 953,855 923,439 30,416 1 1 HP001 - Loader Cat 950 407,579 1 407,579 1 130,182 130,182 130,182 HV002 - Workshop Truck 130,182 377,162 377,162 1 130,182 HV003 - Mack Tipper 377,162 377,162 82,732 1 109,499 LC012 - Toro GM 3310 Front Deck Mower SD 82,732 82,732 82,732 1 101,493 LC013 - Toro GM 3310 Front Deck Mower SD 82,732 82,732 1 1 1 1 1 1 1 1 1 1 1 1 1 1 1 1 1 1<	Corporate Management System upgrade				350,000	
Aerial Imagery20,00020,000endendFleet Replacement Program**Imagery37,412ImageryImage	PC Replacement/Additions		65,000			
Minor Plant & Tools Replacement37,41237,41237,41237,412Light Vehicle Replacements953,855923,43930,416HP001 - Loader Cat 950407,579407,579HP003 - Grader Cat 12M571,827571,827HV002 - Workshop Truck130,182571,827HV003 - Mack Tipper377,162377,162TR001 - Sloanbuilt Dog Trailer109,499109,499LC012 - Toro GM 3310 Front Deck Mower SD82,73282,732LC013 - Toro GM 3310 Front Deck Mower SD82,73282,732P74 - McCormick Tractor91,24991,249P175 Site Van72,99997,332P168 - VMS Message Board26,15826,158Minor Assets - Administration Office3,9503,950Minor Assets - Blayney Library19,86419,864Minor Assets - Community Centre6,7006,700Blayney Community Centre - Commercial Freezer5,5005,500	Aerial Imagery	20,000	20,000			
Light Vehicle Replacements 953,855 923,439 30,416 HP001 - Loader Cat 950 407,579 407,579 HP003 - Grader Cat 12M 571,827 571,827 HV002 - Workshop Truck 130,182 130,182 HV003 - Mack Tipper 377,162 377,162 TR001 - Sloanbuilt Dog Trailer 109,499 109,499 LC012 - Toro GM 3310 Front Deck Mower SD 82,732 82,732 LC013 - Toro GM 3310 Front Deck Mower SD 82,732 82,732 P74 - McCormick Tractor 91,249 91,249 P175 Site Van 72,999 72,999 P168 - VMS Message Board 26,158 26,158 Minor Assets - Administration Office 3,950 3,950 Minor Assets - Blayney Library 19,864 19,864 Minor Assets - Community Centre 6,700 6,700 Blayney Community Centre - Commercial Freezer 5,500 5,500	Fleet Replacement Program**					
HP001 - Loader Cat 950 407,579 407,579 HP003 - Grader Cat 12M 571,827 571,827 HV002 - Workshop Truck 130,182 130,182 HV003 - Mack Tipper 377,162 377,162 TR001 - Sloanbuilt Dog Trailer 109,499 109,499 LC012 - Toro GM 3310 Front Deck Mower SD 82,732 82,732 LC013 - Toro GM 3310 Front Deck Mower SD 82,732 82,732 P74 - McCormick Tractor 91,249 91,249 P175 Site Van 72,999 72,999 P168 - VMS Message Board 26,158 26,158 Minor Assets - Administration Office 3,950 3,950 Minor Assets - Community Centre 6,700 6,700 Blayney Community Centre - Commercial Freezer 5,500 5,500	Minor Plant & Tools Replacement	37,412	37,412			
HP003 - Grader Cat 12M 571,827 571,827 HV002 - Workshop Truck 130,182 130,182 HV003 - Mack Tipper 377,162 377,162 TR001 - Sloanbuilt Dog Trailer 109,499 109,499 LC012 - Toro GM 3310 Front Deck Mower SD 82,732 82,732 LC013 - Toro GM 3310 Front Deck Mower SD 82,732 82,732 P74 - McCormick Tractor 91,249 91,249 P174 Amenity Trailer 97,332 97,332 P175 Site Van 72,999 72,999 P168 - VMS Message Board 26,158 26,158 Minor Assets - Administration Office 3,950 3,950 Minor Assets - Community Centre 6,700 6,700 Blayney Community Centre - Commercial Freezer 5,500 5,500	Light Vehicle Replacements	953,855	923,439		30,416	
HV002 - Workshop Truck 130,182 130,182 HV003 - Mack Tipper 377,162 377,162 TR001 - Sloanbuilt Dog Trailer 109,499 109,499 LC012 - Toro GM 3310 Front Deck Mower SD 82,732 82,732 LC013 - Toro GM 3310 Front Deck Mower SD 82,732 82,732 P74 - McCormick Tractor 91,249 91,249 P174 Amenity Trailer 97,332 97,332 P175 Site Van 72,999 72,999 P168 - VMS Message Board 26,158 26,158 Minor Assets - Administration Office 3,950 3,950 Minor Assets - Community Centre 6,700 6,700 Blayney Community Centre - Commercial Freezer 5,500 5,500	HP001 - Loader Cat 950	407,579			407,579	
HV003 - Mack Tipper 377,162 377,162 377,162 TR001 - Sloanbuilt Dog Trailer 109,499 109,499 109,499 LC012 - Toro GM 3310 Front Deck Mower SD 82,732 82,732 LC013 - Toro GM 3310 Front Deck Mower SD 82,732 82,732 P74 - McCormick Tractor 91,249 91,249 P174 Amenity Trailer 97,332 97,332 P175 Site Van 72,999 97,332 P168 - VMS Message Board 26,158 26,158 Minor Plant & Equipment 91,849 19,864 Minor Assets - Administration Office 3,950 19,864 Minor Assets - Community Centre 6,700 6,700 Blayney Community Centre - Commercial Freezer 5,500 5,500	HP003 - Grader Cat 12M	571,827			571,827	
TR001 - Sloanbuilt Dog Trailer 109,499 109,499 LC012 - Toro GM 3310 Front Deck Mower SD 82,732 82,732 LC013 - Toro GM 3310 Front Deck Mower SD 82,732 82,732 P74 - McCormick Tractor 91,249 91,249 P174 Amenity Trailer 97,332 97,332 P175 Site Van 72,999 72,999 P168 - VMS Message Board 26,158 26,158 Minor Plant & Equipment 91,849 19,864 Minor Assets - Administration Office 3,950 3,950 Minor Assets - Community Centre 6,700 6,700 Blayney Community Centre - Commercial Freezer 5,500 5,500	HV002 - Workshop Truck	130,182			130,182	
LC012 - Toro GM 3310 Front Deck Mower SD 82,732 82,732 LC013 - Toro GM 3310 Front Deck Mower SD 82,732 82,732 P74 - McCormick Tractor 91,249 91,249 P174 Amenity Trailer 97,332 97,332 P175 Site Van 72,999 72,999 P168 - VMS Message Board 26,158 26,158 Minor Plant & Equipment 97,350 97 Minor Assets - Administration Office 3,950 19,864 Minor Assets - Blayney Library 19,864 19,864 Minor Assets - Community Centre 6,700 6,700 Blayney Community Centre - Commercial Freezer 5,500 5,500 10	HV003 - Mack Tipper	377,162			377,162	
LC013 - Toro GM 3310 Front Deck Mower SD 82,732 82,732 82,732 P74 - McCormick Tractor 91,249 91,249 91,249 P174 Amenity Trailer 97,332 97,332 97,332 P175 Site Van 72,999 72,999 72,999 P168 - VMS Message Board 26,158 26,158 10 Minor Plant & Equipment 10 10 10 Minor Assets - Administration Office 3,950 3,950 10 10 Minor Assets - Blayney Library 19,864 19,864 10 10 Blayney Community Centre - Commercial Freezer 5,500 5,500 5,500 10 10	TR001 - Sloanbuilt Dog Trailer	109,499			109,499	
P74 - McCormick Tractor 91,249 91,249 91,249 P174 Amenity Trailer 97,332 97,332 97,332 P175 Site Van 72,999 72,999 72,999 P168 - VMS Message Board 26,158 26,158 26,158 Minor Plant & Equipment 1 1 1 Minor Assets - Administration Office 3,950 3,950 1 Minor Assets - Blayney Library 19,864 19,864 1 Minor Assets - Community Centre 6,700 6,700 1 1 Blayney Community Centre - Commercial Freezer 5,500 5,500 1 1 1	LC012 - Toro GM 3310 Front Deck Mower SD					
P174 Amenity Trailer 97,332 97,332 P175 Site Van 72,999 72,999 P168 - VMS Message Board 26,158 26,158 Minor Plant & Equipment 26,158 26,158 Minor Assets - Administration Office 3,950 3,950 Minor Assets - Blayney Library 19,864 19,864 Minor Assets - Community Centre 6,700 6,700 Blayney Community Centre - Commercial Freezer 5,500 5,500	LC013 - Toro GM 3310 Front Deck Mower SD	82,732			82,732	
P175 Site Van72,99972,99972,999P168 - VMS Message Board26,15826,15826,15826,158Minor Plant & Equipment </td <td>P74 - McCormick Tractor</td> <td>91,249</td> <td></td> <td></td> <td>91,249</td> <td></td>	P74 - McCormick Tractor	91,249			91,249	
P168 - VMS Message Board26,15826,15826,158Minor Plant & EquipmentImage: Constraint on the second sec	P174 Amenity Trailer	97,332			97,332	
Minor Plant & EquipmentImage: Constraint of the second	P175 Site Van	72,999			72,999	
Minor Assets - Administration Office3,9503,950Image: Constraint of the second	P168 - VMS Message Board	26,158			26,158	
Minor Assets - Blayney Library19,86419,86419,864Minor Assets - Community Centre6,7006,7006Blayney Community Centre - Commercial Freezer5,5005,5006	Minor Plant & Equipment					
Minor Assets - Community Centre6,7006,700Blayney Community Centre - Commercial Freezer5,5005,500	Minor Assets - Administration Office	3,950	3,950			
Blayney Community Centre – Commercial 5,500 5,500 6	Minor Assets - Blayney Library	19,864		19,864		
Freezer 5,500 5,500	Minor Assets - Community Centre	6,700	6,700			
		5 500	5 500			
	Total Plant & Equipment	3,524,232	1,074,501	19,864	2,429,867	

Capital Expenditure Program 2027/28		Project Funded By			
	Original Budget 2027/28	General	Grants & Contributions	Restriction/ Borrowings	Other
Infrastructure					
Urban Stormwater					
Renewals	74,600	74,600			
Renewals – SV Sustainability Model	135,400				135,400
Shared Pathways & Footpaths					
Footpath Renewals	55,141	55,141			
Clarke St FP to Presidents Walk - Existing - Mitchell St (Blayney AMP AD5)	70,061	70,061			
Olive St FP - Silver St - Copper St (AMP 6)	60,320	60,320			
Crowson St FP Stage 1 - Unwin St - Stabback St (Millthorpe AMP 9A)	36,717	36,717			
Richards Ln FP - Crowson St - Richards Ln (AMP Millthorpe Ad 07)	27,475	27,475			
Park St FP - Existing - Richards Ln (Millthorpe AMP AD8)*	117,393		117,393		
Road Rehabilitation Local Roads					
Newbridge Road*	2,000,000		2,000,000		
Spring Hill Road*	1,500,000		1,500,000		
Renewals - Local Roads	1,407,388	1,407,388			
Renewals - Regional Roads*	900,000	450,000	450,000		
Gravel Resheeting Program	463,198	463,198			
Heavy Patching Program	629,474	629,474			
Renewals - SV Sustainability Model	-				-
Total Infrastructure	7,981,934	3,779,141	4,067,393	-	135,400
Sewerage Infrastructure					
Network Assets					

 Total Sewerage Infrastructure
 8,917,500
 6,242,250
 2,675,250

 TOTAL CAPITAL EXPENDITURE
 21,415,166
 5,235,518
 10,359,507
 5,105,117
 715,024

8,917,500

6,242,250

-

2,675,250

* Funding source and project scope is subject to change dependent on whether grant funding opportunities become available ** Represents gross replacement value of new fleet which is partially funded by sale of existing asset

Treatment Plant Capacity Upgrade

How Council Raises its Revenue from Ratepayers

There are two types of revenue raised from ratepayers. The general approach adopted by Council in its revenue policy for each type of revenue is as follows:

Fees and Charges

These are the fees for particular services provided where the use of the service is discretionary or the charge only applies to the individual ratepayers who use the service. In these cases Council's policy is:

- > where possible, to set the charges to recover the full attributed cost of providing the service; or
- where not possible, and therefore the cost of the service is subsidised by all ratepayers, to clearly show the extent of the subsidy. Some subsidies are unavoidable because of regulatory caps on the fee that can be charged.

Council has embarked on a program aimed at thoroughly investigating the roles and functions undertaken by Council and how these functions are funded. This will include a detailed review of service levels and the setting of fees and charges.

Rates

Rates are levied annually on each registered property owner in the Shire. Council's policy is to set rates at a level that will ensure Council's long term financial sustainability, taking into account:

- the services which the community expects Council to provide;
- the cost of maintaining and replacing assets;
- the expected level of income from grants;
- the servicing of a prudent level of borrowings, to preserve intergenerational equity; and
- the need to cover subsidies in the cost of providing services not fully recouped from fees and charges.

They are tempered by the community's ability to pay as ascertained through formal consultation.

Allocation of rate burden between ratepayers

Council recognises that rates are a tax and should therefore:

- comply with principles of taxation including equity, efficiency, simplicity and sustainability; and
- be applied for the overall public benefit of all ratepayers

In considering the rating structure for the Shire, Council seeks to achieve a reasonable and equitable distribution of the rate burden across all categories of ratepayers. It does this by structuring the rate by:

- a) dividing rateable land into sub-categories having similar characteristics;
- b) dividing the ordinary rate into:
 - i. a base rate; and
 - ii. an ad valorem rate; and
- c) using special rates where appropriate for specific projects or well defined purposes.

Categories of rateable land

Under the Local Government Act there are 4 permissible categories of rateable land: residential, farmland, business and mining. Councils have discretion to divide these categories into sub-categories for the purpose of making the ordinary rates applicable to each of them. Residential sub-categories must be rural residential or based on centres of population and business sub-categories must be based on centres of activity.

Ordinary Rates

Ordinary rates must be levied by Council each year. Each Council may structure its ordinary rate:

- entirely as an ad valorem rate (i.e. cents in the dollar on the Valuer-General's unimproved capital valuation), which may be subject to a minimum amount; or
- as a base amount plus an ad valorem amount, in which case the base amount for a category or sub- category cannot raise more than 50% of the rates for that category or sub-category.

Council has adopted a policy of using the second or two-part rating structure by levying a base amount plus an ad valorem amount, for the reasons explained below.

Ordinary Rates are applied to properties on the basis of independent valuations supplied to Council on all rateable properties within the Shire boundaries by Land and Property Information NSW.

In accordance with s497 of the Local Government Act 1993 the structure of the Ordinary Rate comprises:

- i. a base amount; plus
- ii. an ad valorem component (i.e. a rate levied on the unimproved land value).

Each property is categorised into one of four rating categories. The property is then subcategorised which determines the base amount and the ad valorem rate that is levied on that property.

Base amounts

The base amount, which is a component of the ordinary rate, is a set dollar amount for each subcategory. Council uses a base amount in recognition of the fact that there are basic services provided by Council and general administrative and overhead costs that benefit all properties regardless of rateable value, which in equity should be borne equally by all ratepayers. It also avoids the uneven distribution of the rate burden that would result from a wholly ad valorem rate structure. Base amounts tend to eliminate highs and lows in the total rate burden within each subcategory.

Base rates are used by Councils to reflect the costs of service provision and operational requirements of the organisation. In principle, the base rates should reflect the required costs that need to be met by a Council and its community before other works or services are provided. This includes costs associated with insurance, contributions to the NSW Rural Fire Service and Town Fire Brigades, libraries, museums, electricity and gas and some wages. In setting the base amount for each sub-category Council has sought to achieve a fair and equitable balance between the ratepayers in each sub-category and between sub- categories.

Under Local Government legislation Council is allowed to raise up to 50% of its rates income from base rates and the remainder from ad valorem rates based on the Valuer Generals assessment of a property's Unimproved Capital Value (UCV). In past years Council has set its base rates well below the 50% mark. As the costs of living have increased and government subsidies to Council have reduced, the cost of common services of Council to operate have increased.

Ad valorem rates

Once the base amount is set, the balance of the ordinary rates is calculated as a percentage of the Valuer-General's valuation for each parcel of land. It is a principle of local government rating in NSW that the majority of the rate burden is imposed based on the value of rateable property, so this must remain the primary and predominant determinant of overall rates.

The current base date for all valuations in the local government area is 1 July 2022 and was effective from 1 July 2023.

Special variations to rates

There are no special variations to rates from previous years included in the 2024/25 Operational Plan.

In May 2024, IPART approved Council's application for a special variation to rates for a 33.1% increase (10% p.a. over 3 years). With Council approval at the June 2024 to implement the special variation, it will be levied on all rateable land in the Blayney Shire.

Pensioner rates concessions

In accordance with NSW State government policy, as embodied in s.575 of the Local Government Act 1993, Council allows eligible pensioners a concession of \$250 on their assessments for rates and domestic waste management charges. Some part of this is recouped from government, but a substantial part of this concession falls to be borne by Council or, effectively, non-concessional ratepayers. For the 2023/24 year pensioner concessions were allowed on 487 rate assessments. The rates yield in the tables above is gross revenue before allowing for these concessions.

Hardship policy

Ratepayers who are suffering genuine hardship in payment of their rates may apply to Council for special consideration. This may include agreement to a periodical payment arrangement or in some cases reduction or waiver of interest on overdue rates. Full details are set out in the Pensioner and Rates Hardship Policy (policy 5E) available on Council's website.

Rates and Annual Charges

Rating Structure for the 2024/25 Rating Year

As an organisation, Council is committed to providing revenue-raising policies, which are simple, fair, uniform and more importantly acceptable to the wider community. Council, at all times, strives to make more effective, efficient and economic use of all available resources by fostering a co-operative approach within the organisation specifically and the broader community generally.

Following is the form of charges that Council will be levying on properties in the 2024/25 Financial Year.

Name of Category/ Subcategory	No. of Assessment	Base Rate	Ad Valorem	Land Value	Total Yield	Average Rate	Average Land Value	% Yield from Base
Residential								
Ordinary Rate	1,194	\$405	0.00124281	\$407,747,000	\$990,322	\$829.42	\$341,497	48.83%
Blayney & Carcoar	1,468	\$405	0.00253536	\$246,694,700	\$1,220,000	\$831.06	\$168,048	48.73%
Millthorpe	351	\$405	0.00121112	\$119,811,500	\$287,261	\$818.41	\$341,343	49.49%
Business								
Ordinary Rate	142	\$523	0.00393601	\$32,407,670	\$201,823	\$1,421.29	\$228,223	36.80%
Business Blayney	173	\$523	0.00668638	\$25,109,000	\$258,367	\$1,493.45	\$145,139	35.02%
Business Millthorpe & Carcoar	56	\$523	0.00356320	\$14,756,900	\$81,870	\$1,461.96	\$263,516	35.77%
Farmland		· · · · · ·						
Ordinary Rate	707	\$660	0.00140135	\$1,515,829,430	\$2,590,828	\$3,664.54	\$2,144,030	18.01%
Mining								
Ordinary Rate	1	\$1,320	0.04066333	\$564,000	\$24,254	\$24,254.12	\$564,000	5.44%
Mining Gold		\$1,320	0.04793790					
Mining Gold / Copper Combined	1	\$1,320	0.04594300	\$116,400,000	\$5,349,086	\$5,349,085.65	\$116,400,000	0.02%
Total Yield	4,093			\$2,479,320,200	\$11,003,811			

Rating Structure for the 2024/25 Rating Year

Pursuant to s.405 of the Local Government Act, Council must have for inspection at its office a map that shows the parts of its area to which each category, and sub-category, of the ordinary rate and each special rate included in the draft operational plan applied during a period of public exhibition.

These maps are available for inspection at Council's Administration Office at 91 Adelaide Street, Blayney. They may also be accessed from Council website on the Understanding Your Rates webpage: <u>https://maps.blayney.nsw.gov.au/IntraMaps22B/?configId=561849fa-a453-4901-9724-786542cd0886</u>

For Residential Properties

A uniform sewerage charge is applied to all residential customers in accordance with the Department of Environment, Climate Change and Water Best Practice sewer pricing guidelines. Sewerage Charges have been set to meet the requirements of the State Government Best-Practice Management of Water and Sewerage guidelines that requires prices to be set based on long term strategic business planning and full cost recovery. The following wastewater (sewerage) service charges for 2024/25 are proposed:

Residential

	Access Charge	No. of Properties	Total Yield
Connected	\$832	1,564	\$1,301,248
Vacant (Unconnected)	\$428	185	\$79,180
Estimated Total Yield			\$1,380,428

For Non-Residential Properties

A two-part tariff, being a Connection Charge and a Usage Charge will be applied. Non-Residential properties include multiple occupancies, such as non-strata flats and units, and those properties which are categorised as "Business" for rating purposes.

The **Connection Charge** is determined by multiplying the access charge applicable to the water service connection size, by the Sewerage Discharge Factor (SDF).

The **Usage Charge** is the estimated % of a customer's water consumption that is discharged into the sewer. It is determined by multiplying the number of kilolitres of water consumed, by the SDF, and then by the scheduled per kilolitre usage charge determined by Council.

Council issues sewer usage charges every three months in arrears and are included on the rates instalment notice. The SDF is a customer's estimated volume discharged into the sewerage system to the customer's total water consumption. For non-residential properties the SDF varies based on the usage requirements of a customer's enterprise.

Proposed Non-Res Sewer Charges for 2024/25

	Annual Charge			
	(Prior to SDF	No. of	Quarter Charge	Min. quarterly
	Factor)	Properties	before SDF applied	amount charged
20mm Water Service	\$696	162	\$ 174	\$208
25mm Water Service	\$1060	21	\$ 265	\$208
32mm Water Service	\$1,728	18	\$ 432	\$208
40mm Water Service	\$2,708	11	\$ 677	\$208
50mm Water Service	\$4,220	24	\$1,055	\$208
80mm Water Service	\$10,796	1	\$2,699	
100mm Water Service	\$16,924	6	\$4,231	
150mm Water Service	\$38,084	2	\$9,521	
Vacant/Unmetered	\$428	57		
Usage Charge (per kl)	\$1.78			
Estimated Total Yield				\$470,303

Future Sewerage Infrastructure Subsidy Charges

Council has prepared a Sewerage Development Servicing Plan which informs Council of the Developer Charges to be applied to new development. The Developer Charges are levied under s.64 of the Local Government Act and contribute to funding Council's future expansion of the sewerage infrastructure as a result of the new development.

The Development Servicing Plan is prepared in accordance with the 2016 Developer Charges Guidelines for Water Supply, Sewerage and Stormwater issued by the Minister for Lands and Water, pursuant to s.306(3) of the Water Management Act.

Council has elected to levy Developer Charges lower than the calculated Developer Charges for the 2 service areas, Blayney and Millthorpe. The Developer Charges have been set in consideration of financial, social and environmental factors to determine a Developer Charge which is balanced, fair and meets Council's objectives. The cross-subsidy, resulting from capping of Developer Charges, must be disclosed in Council's DSP, annual Operational Plan and Annual Report.

The amount determined per Typical Residential Bill (TRB) is disclosed below and will apply to all properties as follows:

Developer Services Subsidy Charge

	Access Charge	No. of Properties	Total Yield
Connected - Residential	\$55	1534	\$84,370
Connected - Business	\$55	243	\$13,365
Vacant (Unconnected)	\$55	185	\$10,175
Estimated Total Yield			\$107,910

Liquid Trade Waste Charges for 2024/25

Commercial (Non-Residential)

		No. of
	Annual Fee	Properties
Annual Trade Waste Fee	\$129	67
Annual Trade Waste Fee (Large Dischargers Category 3)	\$475	1
Liquid Trade Waste User Charges with Trade Waste Agreement (Category 1, Category 2/2s)	\$2.57	55
Liquid Trade Waste User Charges with No Trade Waste Agreement	\$25.70	12
Excess Mass Chargers for Category (3 Dischargers)	\$ As per the table in fees and charges	3
Water Testing Charges (if required)	\$333.00 per quarter	1
Estimated Total Yield		\$75,254

Annual Charges – Waste Management

Domestic Waste Management services are provided to the residents of Blayney, Millthorpe, Carcoar, Lyndhurst, Neville, Panuara, Newbridge, Hobbys Yards, Barry, Forest Reefs and specific rural areas. The service includes a weekly garbage collection service and a fortnightly recycling collection service.

Domestic Waste Management Charge and the Non-Domestic Waste Management Charge reflect the cost to provide this service.

A Waste Management Levy is applied to all properties in the Blayney Shire to create an equitable contribution by all residents towards the operation of the Blayney Waste Facility, in particular management and processing of recycling and green waste, which will incur a significant increase in costs.

Charge Category and Description	Annual Charge	No. of Properties
Waste Management Levy	2024	-
Waste Management Levy This is waste management charge is applied to all properties funding waste disposal services for the Blayney Shire	\$62	4,198
Domestic Waste Management		
Domestic Waste Management Service Charge This is applied to properties that have a residence within the waste collection area.	\$390	2,699
Domestic Waste Management Availability Charge This charge is applied to properties within the waste collection area that do not have a service but it is available i.e. vacant land	\$70	369
Commercial (Non-Domestic) Waste Management		
Non-Domestic Waste Management Service Charge This is applied to properties for non-domestic properties within the waste collection area	\$504	334
Non-Domestic Waste Management Availability Charge This charge is applied to properties within the waste collection area that do not have a service but it is available i.e. vacant land	\$70	92
Non-Domestic Waste Service Management Charge for Charity and Not Profit Organisations This is applied to the above properties for non-domestic properties within the waste collection area	\$138	15
Extra Services		
Additional Garbage Charge – per red bin	\$358	95
Additional Recycling Charge – per yellow bin	\$146	33
Total Yield		\$1,554,390

Proposed Borrowings

Council determines borrowing requirements in conjunction with the review of its 10-year Long Term Financial Plan (LTFP). The borrowing of funds, if required, will be in accordance with Part 12 - Loans (sections 621,622,623 and 624) of the Local Government Act and the Minister of Local Government Borrowing Order.

The 2024/25 Operational Plan does not allow for any borrowings.

Pricing Policy

The delivery of goods and services within available resources provides the framework behind the determination of Council pricing structure. The recovery of costs in the provision of goods and services is considered central to the efficient operation of the organisation. Adherence to Council's pricing obligations under the Local Government Act 1993, the Local Government Regulations and other legislation may dilute Council's attempt to recover costs in the provision of some goods and services.

Council reserves the right to discount fees and charges below the cost of providing the product where it considers the benefits of this action represent the best interests of the community. Council has specifically identified that the use of the Community Centre and Sporting Facilities will be subsidised.

Council remains responsive to, but not bound by, the recommendations of other government authorities and other interested parties in relation to setting fees and charges. When determining costs Council recognises that the true costs include costs associated with the product such as administrative or supervisory costs. The true cost may also involve the recovery from current customers for future costs.

Generally, Council endeavours to recover the cost of providing the goods and services, recognising its community service obligations and the ability to pay.

In accordance with s.608 of the Local Government Act 1993 and other applicable legislation, Council charges and recovers approved fees for any services it provides as contained within its schedule of fees and charges.

All of Council's fees and charges are reviewed on an annual basis prior to the finalisation of Council's Annual Operational Plan. From time to time, other state agencies may alter statutory fees and these will be automatically updated on the Council's website. Council is authorised pursuant to s.608 to charge and recover an approved fee for any service it provides other than a service provided on an annual basis for which it makes an annual charge under s.501.

In determining its fees under s.608, Council has taken into consideration the following factors as prescribed:

- > The cost to Council of providing the service
- The price suggested for that service by a relevant industry body or in any schedule of charges published from time to time by the department
- > The importance of the service to the community
- > Any factors specified in the regulations

Also, in accordance with s.404(5) of the Local Government Act, Council is not required to and does not provide any information in its Schedule of Fees of its pricing policy, which could confer a commercial advantage on a competition in respect to Council's business enterprises.

The Fees and Charges are provided as attachment to this document. The following are a summary of Council's pricing policy applied to its Fees and Charges:

Ref.	Pricing Policy	Description
S	Statutory	This is the amount required to be charged by legislation for this activity. Where this principle applies, Council has no discretionary power to alter the amount.
R	Regulatory	Where this principle applies fee received covers up to the maximum amount recommended by the Office of Local Government.
FC	Full Cost Recovery	Priced as to return a total cost recovery of all direct and indirect for the activities provided, including in some cases, making provision for future capital expenditure and commercial mark-ups.
PC	Partial Cost Recovery	Subsidised operations, priced well below the cost of providing this activity, which are of benefit to the community as a whole and undertaken voluntarily by Council or as a requirement of the Act. It is considered that charging at full cost recovery would deprive members of the community of the ability to participate / enjoy these activities.
PG	Public Good	Service provides a broad community benefit at zero cost recovery. It is considered impractical or inconceivable to charge for service on a user basis.
СР	s.711 Contributions Pricing	To ensure s.7.11 developer contributions reflect the costs incurred in providing infrastructure, community facilities / services, open space and recreational facilities, required to meet the additional needs of the community created by new development and by doing so, ensure the local amenity does not diminish.

Goods and Services Tax

Goods and Services Tax (GST) of 10% is payable on several services provided by the Council. In general, GST will not be payable on regulated fees and charges, unless contestable. Fees and Charges regulated under the Local Government Act include planning and development fees, zoning, development application fees and dog registration fees. GST will be generally payable on non-regulated fees unless a specific exemption applies. This document identifies where GST is applicable or is not applicable.

Activity	Fee Name	Pricing Principle		Fotal Fee 2024/25	GST Incl
Administration	Dishonoured Payments				
Administration	- Fee for returned payments (each instance) in addition to bank charge.	PC	\$	23.00	±
Administration	Black & White Photocopying	DC	ć	4.00	-
Administration Administration	 - A4 Copies (each) - A3 Copies (each) 	PC PC	\$ \$	4.00 5.00	
Administration	- A3 Copies (each) - A2 Copies (each)	PC PC	\$ \$	26.00	±
Administration	- A2 Copies (each) - A1 Copies (each)	PC PC	ې S	30.00	±
Administration	- Double Sided - Above fee PLUS 50%	PC	Ş	30.00	<u> </u>
Administration	Colour Photocopying	r C			
Administration	- A4 Copies (each)	РС	\$	5.00	±
Administration	- A3 Copies (each)	PC	Ś	7.00	
Administration	- A2 Copies (each)	PC	\$	40.00	±
Administration	- A1 Copies (each)	PC	\$	64.00	±
Administration	- Double Sided – Above fee PLUS 50%	PC			
Administration	GIS Search and Retrieve Information				
Administration	- A4 Sheet	РС	\$	77.00	±
Administration	- A3 Sheet	РС	\$	92.00	±
Administration	- A2 Sheet	PC	\$	125.00	±
Administration	- A1 Sheet	PC	\$	174.00	±
Administration	- A0 Sheet	РС	\$	193.00	±
Administration	PA System Hire (Community Groups and Agencies Only)				
Administration	- PA System (per day)	PC	\$	144.00	±
Administration	- Security Deposit (Refundable)	PC	\$	100.00	
Administration	Computer Projector Hire (Community Groups and Agencies Only)				
Administration	- Projector (per day)	PC	\$	230.00	±
Administration	- Security Deposit (Refundable)	PC	\$	100.00	
Administration	Section 603 Certificates	- 4 4	4		
Administration	- Certificate Fee	S**	\$	100.00	
Administration	- Additional Urgent Fee (within 48hrs)	FC	\$	79.00	
Administration	- Refund / Cancellation Fee	FC	\$	36.00	±
Administration	- Duplicate Certificate Fee	FC	\$	72.00	±
Administration	Subpoena Charges	50	ć	261.00	
Administration	- Ordinary Hours (per hour)	FC FC	\$	361.00 484.00	
Administration Administration	 Overtime Hours (per hour) Urgency Fee (<5 working days notice) 	FC FC	\$ \$	128.00	
Administration	*This fee includes the supply of information under the Workplace Injury Management		Ş	128.00	<u> </u>
Administration	and Workers Compensation Act 1998**				
Administration	Rate enquiry / Property enquiry / Valuation enquiry (fee per property)	FC	\$	135.00	±
Administration Administration	 Written (per hour) Per 15 mins 	FC FC	ې \$	86.00	±
Administration	Staff Costs		Ş	80.00	<u> </u>
Administration	- General Manager/Directors per hour	FC	Ś	374.00	±
Administration	- Managers per hour	FC	\$	297.00	
Administration	- Clerical/Admin Staff per hour	FC	Ś	222.00	±
			- T	Full Cost	
Administration	- Works Staff per hour	FC		+ 30% Full Cost	±
Administration	- Scanning and Emailing of Documents	FC		+ 30%	±
Administration	Access to Information – Government Information (Public Access) Act				
Administration	Formal Application				
Administration	- Processing Fee	S**	\$	30.00	
Administration	- Processing Charge (per hour)	S**	\$	30.00	
Administration	Internal Review				
Administration	- Processing Fee	S**	\$	40.00	
Administration	*Note: Applicants are entitled to a 50% reduction of processing charges on financial hardship grounds or if the information required is of special benefit to the public				
Administration	generally. Rucinoss Paper Supply				
Administration	Business Paper Supply				
Administration	 Supply of Business Paper per month (other than current month's Council meeting) 	PC	\$	45.00	±
Administration	- Additional Postage & Handling Charge	РС	\$	34.00	±
Administration	Corporate Plan Supply	r C		54.00	<u>.</u>
	- Supply of either Community Strategic Plan, Delivery Program or				
Administration	Operational Plan	PC	\$	71.00	±
Administration	Rates				
	Hardship provisions apply per Council policy (s.566 Local Government Act)				
Administration	- Copy of rates/instalment notice	PC	\$	28.00	±
Administration	- Processing fee - refund overpayment of rates	PC	\$	40.00	±
Administration	 Accrual of Interest on Overdue Rates and Charges 	S**		10.5%	
Administration	- Debt Recovery charges on Overdue Rates and Charges (s.712)				

Function/ Activity	Fee Name	Pricing Principle	Total Fee 2024/25
Administration	Sundry Debtors		
	- Debt Recovery charges on Sundry Debtors including late stage		
Administration	intervention and service fee.	FC	Full Cost
Engineering	Application for Change of Street Number and Address		
	- Application Fee	FC	\$ 495.00
Engineering			
Engineering	- Administration Fee (if approved)	FC	\$ 231.00
Engineering	Permanent Road Closure		
Lingineering	Applicant to pay all fees to external parties		
Engineering	- Application for Closing of Public Road	R	\$ 402.00
Engineering	Temporary Road Closure		
		_	Full Cost
Engineering	 Advertising fee for temporary closures for festivals etc. 	R	+ 30%
Engineering	Driveway Access Levels		
<u> </u>	- Inspection Fee	FC	\$ 175.00
Engineering			•
Engineering	- Design Fee	FC	\$ 292.00
Engineering	- Rural Address Numbers	PC	\$ 37.00
	Kerb and Gutter Security Deposit		
	•Where a concrete kerb and gutter or footpath exists outside a development site (per		
	lineal metre).		
Engineering	•Where remediation is to be undertaken by Council, works will be charged at the		
	applicable Private Works rate. Private Works is <u>not exempt</u> .		
	•Works charge under section 247 of the Roads Act may recover the cost of paving,		
	kerb, gutter and footpath. Contribution is 50% and is GST exempt and not allocated to		
	trust.		
Engineering	- Kerb and Gutter (per lineal metre)	FC	\$ 152.00
	- Minimum Charge	FC	\$ 606.00
Engineering			
Engineering	- Footpaths (per square metre)	FC	<i>♀</i> ±00.00
Engineering	- Minimum Charge	FC	\$ 606.00
Function	Inspections – Road Construction		
Engineering	Charge for inspections in respect of road construction by private developers.		
Engineering	- Inspection of Construction Site (per lineal metre)	FC	\$ 18.00
	Bond – Civil Construction	10	Ŷ 10.00
Engineering			
Engineering	Bond for civil construction works to be included in Councils Asset Register, to be held	FC	At GM Discretion
Lingilicering	per time frame specified in Development Application.		At GWI Disci Ction
Engineering	Street Signs		
Engineering	- Provision and installation of each sign	FC	\$ 564.00
Lingineering		IC IC	\$ 504.00
Engineering	Street Trees		
Engineering	Street Trees		
Engineering	Street Trees - Provision and installation of street trees per lot	РС	\$ 298.00
	- Provision and installation of street trees per lot		
Engineering Emergency Services &		PC PC	\$ 298.00 \$ 64.00
Engineering Emergency Services & Fire Protection	- Provision and installation of street trees per lot Receive Annual Fire Safety Statement	PC	\$ 64.00
Engineering Emergency Services & Fire Protection Emergency Services &	- Provision and installation of street trees per lot		
Engineering Emergency Services &	- Provision and installation of street trees per lot Receive Annual Fire Safety Statement	PC	\$ 64.00
Engineering Emergency Services & Fire Protection Emergency Services &	- Provision and installation of street trees per lot Receive Annual Fire Safety Statement	PC	\$ 64.00
Engineering Emergency Services & Fire Protection Emergency Services &	 Provision and installation of street trees per lot Receive Annual Fire Safety Statement Follow-up/Reminder Overdue Fire Safety Certificate Companion Animal Registration 	PC	\$ 64.00
Engineering Emergency Services & Fire Protection Emergency Services & Fire Protection	 Provision and installation of street trees per lot Receive Annual Fire Safety Statement Follow-up/Reminder Overdue Fire Safety Certificate Companion Animal Registration Fees set by legislation for lifetime of animal. 	PC	\$ 64.00
Engineering Emergency Services & Fire Protection Emergency Services &	 Provision and installation of street trees per lot Receive Annual Fire Safety Statement Follow-up/Reminder Overdue Fire Safety Certificate Companion Animal Registration Fees set by legislation for lifetime of animal. Fees set under clause 18 or 27 of the Companion Animals Regulation are adjustable 	PC	\$ 64.00
Engineering Emergency Services & Fire Protection Emergency Services & Fire Protection	 Provision and installation of street trees per lot Receive Annual Fire Safety Statement Follow-up/Reminder Overdue Fire Safety Certificate Companion Animal Registration Fees set by legislation for lifetime of animal. Fees set under clause 18 or 27 of the Companion Animals Regulation are adjustable annually by advice from the Office of Local Government. If such fees are adjusted 	PC	\$ 64.00
Engineering Emergency Services & Fire Protection Emergency Services & Fire Protection	 Provision and installation of street trees per lot Receive Annual Fire Safety Statement Follow-up/Reminder Overdue Fire Safety Certificate Companion Animal Registration Fees set by legislation for lifetime of animal. Fees set under clause 18 or 27 of the Companion Animals Regulation are adjustable 	PC	\$ 64.00
Engineering Emergency Services & Fire Protection Emergency Services & Fire Protection Animal Control	 Provision and installation of street trees per lot Receive Annual Fire Safety Statement Follow-up/Reminder Overdue Fire Safety Certificate Companion Animal Registration Fees set by legislation for lifetime of animal. Fees set under clause 18 or 27 of the Companion Animals Regulation are adjustable annually by advice from the Office of Local Government. If such fees are adjusted following the adoption of these fees and charges, then the adjusted fees prevail. 	PC PC	\$ 64.00 \$ 64.00
Engineering Emergency Services & Fire Protection Emergency Services & Fire Protection Animal Control	 Provision and installation of street trees per lot Receive Annual Fire Safety Statement Follow-up/Reminder Overdue Fire Safety Certificate Companion Animal Registration Fees set by legislation for lifetime of animal. Fees set under clause 18 or 27 of the Companion Animals Regulation are adjustable annually by advice from the Office of Local Government. If such fees are adjusted following the adoption of these fees and charges, then the adjusted fees prevail. - Dog - Registration (by 12 weeks or when sold if earlier than 12wk)	PC PC S**	\$ 64.00 \$ 64.00 \$ 78.00
Engineering Emergency Services & Fire Protection Emergency Services & Fire Protection Animal Control Animal Control Animal Control	 Provision and installation of street trees per lot Receive Annual Fire Safety Statement Follow-up/Reminder Overdue Fire Safety Certificate Companion Animal Registration Fees set by legislation for lifetime of animal. Fees set under clause 18 or 27 of the Companion Animals Regulation are adjustable annually by advice from the Office of Local Government. If such fees are adjusted following the adoption of these fees and charges, then the adjusted fees prevail. Dog - Registration (by 12 weeks or when sold if earlier than 12wk) Dog - Additional Fee (dog not desexed by 6 months)	PC PC \$** \$**	\$ 64.00 \$ 64.00 \$ 578.00 \$ 184.00
Engineering Emergency Services & Fire Protection Emergency Services & Fire Protection Animal Control	 Provision and installation of street trees per lot Receive Annual Fire Safety Statement Follow-up/Reminder Overdue Fire Safety Certificate Companion Animal Registration Fees set by legislation for lifetime of animal. Fees set under clause 18 or 27 of the Companion Animals Regulation are adjustable annually by advice from the Office of Local Government. If such fees are adjusted following the adoption of these fees and charges, then the adjusted fees prevail. - Dog - Registration (by 12 weeks or when sold if earlier than 12wk)	PC PC \$** \$** \$** \$**	\$ 64.00 \$ 64.00 \$ 78.00
Engineering Emergency Services & Fire Protection Emergency Services & Fire Protection Animal Control Animal Control Animal Control	 Provision and installation of street trees per lot Receive Annual Fire Safety Statement Follow-up/Reminder Overdue Fire Safety Certificate Companion Animal Registration Fees set by legislation for lifetime of animal. Fees set under clause 18 or 27 of the Companion Animals Regulation are adjustable annually by advice from the Office of Local Government. If such fees are adjusted following the adoption of these fees and charges, then the adjusted fees prevail. Dog - Registration (by 12 weeks or when sold if earlier than 12wk) Dog - Additional Fee (dog not desexed by 6 months)	PC PC \$** \$**	\$ 64.00 \$ 64.00 \$ 578.00 \$ 184.00
Engineering Emergency Services & Fire Protection Emergency Services & Fire Protection Animal Control Animal Control Animal Control Animal Control	 Provision and installation of street trees per lot Receive Annual Fire Safety Statement Follow-up/Reminder Overdue Fire Safety Certificate Companion Animal Registration Fees set by legislation for lifetime of animal. Fees set under clause 18 or 27 of the Companion Animals Regulation are adjustable annually by advice from the Office of Local Government. If such fees are adjusted following the adoption of these fees and charges, then the adjusted fees prevail. Dog - Registration (by 12 weeks or when sold if earlier than 12wk) Dog - Additional Fee (dog not desexed by 6 months) Dog - Registration Combined (for not desexing dog by 6 months) 	PC PC \$** \$** \$** \$**	\$ 64.00 \$ 64.00 \$ 78.00 \$ 184.00 \$ 262.00
Engineering Emergency Services & Fire Protection Emergency Services & Fire Protection Animal Control Animal Control Animal Control Animal Control Animal Control Animal Control Animal Control	 Provision and installation of street trees per lot Receive Annual Fire Safety Statement Follow-up/Reminder Overdue Fire Safety Certificate Companion Animal Registration Fees set by legislation for lifetime of animal. Fees set under clause 18 or 27 of the Companion Animals Regulation are adjustable annually by advice from the Office of Local Government. If such fees are adjusted following the adoption of these fees and charges, then the adjusted fees prevail. Dog - Registration (by 12 weeks or when sold if earlier than 12wk) Dog - Registration Combined (for not desexing dog by 6 months) Dog - Desexed (eligible pensioner) Dog - Desexed (sold by pound)	PC PC S** S** S** S** S** S** S**	\$ 64.00 \$ 64.00 \$ 78.00 \$ 184.00 \$ 262.00 \$ 34.00 \$ -
Engineering Emergency Services & Fire Protection Emergency Services & Fire Protection Animal Control Animal Control Animal Control Animal Control Animal Control Animal Control Animal Control Animal Control Animal Control	 Provision and installation of street trees per lot Receive Annual Fire Safety Statement Follow-up/Reminder Overdue Fire Safety Certificate Companion Animal Registration Fees set by legislation for lifetime of animal. Fees set under clause 18 or 27 of the Companion Animals Regulation are adjustable annually by advice from the Office of Local Government. If such fees are adjusted following the adoption of these fees and charges, then the adjusted fees prevail. Dog - Registration (by 12 weeks or when sold if earlier than 12wk) Dog - Additional Fee (dog not desexed by 6 months) Dog - Registration Combined (for not desexing dog by 6 months) Dog - Desexed (eligible pensioner) Dog - Desexed (sold by pound) Dog - Not Desexed (not recommended) 	PC PC S** S** S** S** S** S** S** S** S**	\$ 64.00 \$ 64.00 \$ 184.00 \$ 184.00 \$ 262.00 \$ 34.00 \$ - \$ 78.00
Engineering Emergency Services & Fire Protection Emergency Services & Fire Protection Animal Control Animal Control Animal Control Animal Control Animal Control Animal Control Animal Control Animal Control Animal Control Animal Control	 Provision and installation of street trees per lot Receive Annual Fire Safety Statement Follow-up/Reminder Overdue Fire Safety Certificate Companion Animal Registration Fees set by legislation for lifetime of animal. Fees set under clause 18 or 27 of the Companion Animals Regulation are adjustable annually by advice from the Office of Local Government. If such fees are adjusted following the adoption of these fees and charges, then the adjusted fees prevail. Dog - Registration (by 12 weeks or when sold if earlier than 12wk) Dog - Additional Fee (dog not desexed by 6 months) Dog - Desexed (eligible pensioner) Dog - Desexed (sold by pound) Dog - Not Desexed (not recommended) Dog - Not Desexed (recognised breeder) 	PC PC S** S** S** S** S** S** S** S** S** S*	\$ 64.00 \$ 64.00 \$ 184.00 \$ 184.00 \$ 262.00 \$ 34.00 \$ - \$ 78.00 \$ 78.00
Engineering Emergency Services & Fire Protection Emergency Services & Fire Protection Animal Control Animal Control	 Provision and installation of street trees per lot Receive Annual Fire Safety Statement Follow-up/Reminder Overdue Fire Safety Certificate Companion Animal Registration Fees set by legislation for lifetime of animal. Fees set under clause 18 or 27 of the Companion Animals Regulation are adjustable annually by advice from the Office of Local Government. If such fees are adjusted following the adoption of these fees and charges, then the adjusted fees prevail. Dog - Registration (by 12 weeks or when sold if earlier than 12wk) Dog - Additional Fee (dog not desexed by 6 months) Dog - Desexed (eligible pensioner) Dog - Desexed (sold by pound) Dog - Not Desexed (recognised breeder) Dog - Not Desexed (eligible pensioner not reccommended) 	PC PC S** S** S** S** S** S** S** S** S** S*	\$ 64.00 \$ 64.00 \$ 184.00 \$ 184.00 \$ 262.00 \$ 34.00 \$ - \$ 78.00 \$ 78.00 \$ 34.00 \$ 34.00
Engineering Emergency Services & Fire Protection Emergency Services & Fire Protection Animal Control Animal Control Animal Control Animal Control Animal Control Animal Control Animal Control Animal Control Animal Control Animal Control	 Provision and installation of street trees per lot Receive Annual Fire Safety Statement Follow-up/Reminder Overdue Fire Safety Certificate Companion Animal Registration Fees set by legislation for lifetime of animal. Fees set under clause 18 or 27 of the Companion Animals Regulation are adjustable annually by advice from the Office of Local Government. If such fees are adjusted following the adoption of these fees and charges, then the adjusted fees prevail. Dog - Registration (by 12 weeks or when sold if earlier than 12wk) Dog - Additional Fee (dog not desexed by 6 months) Dog - Desexed (eligible pensioner) Dog - Desexed (sold by pound) Dog - Not Desexed (not recommended) Dog - Not Desexed (recognised breeder) 	PC PC S** S** S** S** S** S** S** S** S** S*	\$ 64.00 \$ 64.00 \$ 184.00 \$ 184.00 \$ 262.00 \$ 34.00 \$ - \$ 78.00 \$ 78.00
Engineering Emergency Services & Fire Protection Emergency Services & Fire Protection Animal Control Animal Control	 Provision and installation of street trees per lot Receive Annual Fire Safety Statement Follow-up/Reminder Overdue Fire Safety Certificate Companion Animal Registration Fees set by legislation for lifetime of animal. Fees set under clause 18 or 27 of the Companion Animals Regulation are adjustable annually by advice from the Office of Local Government. If such fees are adjusted following the adoption of these fees and charges, then the adjusted fees prevail. Dog - Registration (by 12 weeks or when sold if earlier than 12wk) Dog - Additional Fee (dog not desexed by 6 months) Dog - Desexed (eligible pensioner) Dog - Desexed (sold by pound) Dog - Not Desexed (recognised breeder) Dog - Not Desexed (eligible pensioner not reccommended) 	PC PC S** S** S** S** S** S** S** S** S** S*	\$ 64.00 \$ 64.00 \$ 184.00 \$ 184.00 \$ 262.00 \$ 34.00 \$ - \$ 78.00 \$ 78.00 \$ 34.00 \$ 34.00
Engineering Emergency Services & Fire Protection Emergency Services & Fire Protection Animal Control Animal Control	 Provision and installation of street trees per lot Receive Annual Fire Safety Statement Follow-up/Reminder Overdue Fire Safety Certificate Companion Animal Registration Fees set by legislation for lifetime of animal. Fees set under clause 18 or 27 of the Companion Animals Regulation are adjustable annually by advice from the Office of Local Government. If such fees are adjusted following the adoption of these fees and charges, then the adjusted fees prevail. Dog - Registration (by 12 weeks or when sold if earlier than 12wk) Dog - Additional Fee (dog not desexed by 6 months) Dog - Desexed (eligible pensioner) Dog - Desexed (sold by pound) Dog - Not Desexed (not recommended) Dog - Not Desexed (recognised breeder) Dog - Not Desexed (eligible pensioner not reccommended) Dog - Working Dog - Service of the State 	PC PC S** S** S** S** S** S** S** S** S** S*	\$ 64.00 \$ 64.00 \$ 64.00 \$ 64.00 \$ 184.00 \$ 184.00 \$ 262.00 \$ 34.00 \$ 78.00 \$ 78.00 \$ 78.00 \$ 78.00 \$ 78.00 \$ 78.00 \$ 78.0
Engineering Emergency Services & Fire Protection Emergency Services & Fire Protection Animal Control Animal Control	 Provision and installation of street trees per lot Receive Annual Fire Safety Statement Follow-up/Reminder Overdue Fire Safety Certificate Companion Animal Registration Fees set by legislation for lifetime of animal. Fees set under clause 18 or 27 of the Companion Animals Regulation are adjustable annually by advice from the Office of Local Government. If such fees are adjusted following the adoption of these fees and charges, then the adjusted fees prevail. Dog - Registration (by 12 weeks or when sold if earlier than 12wk) Dog - Additional Fee (dog not desexed by 6 months) Dog - Desexed (eligible pensioner) Dog - Desexed (sold by pound) Dog - Not Desexed (not recommended) Dog - Not Desexed (recognised breeder) Dog - Not Desexed (eligible pensioner not reccommended) Dog - Working Dog - Service of the State Dog - Service of the State Dog - Assistance Animal 	PC PC S** S** S** S** S** S** S** S** S** S*	\$ 64.00 \$ 64.00 \$ 78.00 \$ 184.00 \$ 262.00 \$ 262.00 \$ 34.00 \$ - \$ 78.00 \$ 78.00 \$ 78.00 \$ 78.00 \$ 78.00 \$ 78.00 \$ - \$ 78.00 \$ - \$ 78.00 \$ - \$ 78.00 \$ - \$ - \$ 78.00 \$ - \$ - \$ 78.00 \$ - \$ - \$ - \$ - \$ - \$ - \$ - \$ -
Engineering Emergency Services & Fire Protection Emergency Services & Fire Protection Animal Control Animal Control	 Provision and installation of street trees per lot Receive Annual Fire Safety Statement Follow-up/Reminder Overdue Fire Safety Certificate Companion Animal Registration Fees set by legislation for lifetime of animal. Fees set under clause 18 or 27 of the Companion Animals Regulation are adjustable annually by advice from the Office of Local Government. If such fees are adjusted following the adoption of these fees and charges, then the adjusted fees prevail. Dog - Registration (by 12 weeks or when sold if earlier than 12wk) Dog - Degexed (eligible pensioner) Dog - Desexed (sold by pound) Dog - Not Desexed (not recommended) Dog - Not Desexed (recognised breeder) Dog - Not Desexed (ligible pensioner not reccommended) Dog - Service of the State Dog - Service of the State Dog - Assistance Animal - Cat - Registration (by 12 weeks or when sold if earlier than 12 wk)	PC PC S** S** S** S** S** S** S** S** S** S*	\$ 64.00 \$ 64.00 \$ 64.00 \$ 64.00 \$ 78.00 \$ 78.00 \$ 262.00 \$ 262.00 \$ 34.00 \$ - \$ 78.00 \$ 78.00 \$ 78.00 \$ - \$ 78.00 \$ 78.00 \$ - \$ 68.00 \$ 68.00
Engineering Emergency Services & Fire Protection Emergency Services & Fire Protection Animal Control Animal Control	 Provision and installation of street trees per lot Receive Annual Fire Safety Statement Follow-up/Reminder Overdue Fire Safety Certificate Companion Animal Registration Fees set by legislation for lifetime of animal. Fees set under clause 18 or 27 of the Companion Animals Regulation are adjustable annually by advice from the Office of Local Government. If such fees are adjusted following the adoption of these fees and charges, then the adjusted fees prevail. Dog - Registration (by 12 weeks or when sold if earlier than 12wk) Dog - Registration Combined (for not desexing dog by 6 months) Dog - Desexed (eligible pensioner) Dog - Not Desexed (not recommended) Dog - Not Desexed (recognised breeder) Dog - Not Desexed (eligible pensioner not reccommended) Dog - Service of the State Dog - Assistance Animal Cat - Registration (by 12 weeks or when sold if earlier than 12 wk) Cat - Registration (eligible pensioner) 	PC PC S** S** S** S** S** S** S** S** S** S*	\$ 64.00 \$ 64.00 \$ 64.00 \$ 64.00 \$ 78.00 \$ 78.00 \$ 262.00 \$ 262.00 \$ 262.00 \$ 34.00 \$ 78.00 \$ 78.00 \$ 78.00 \$ 78.00 \$ 78
Engineering Emergency Services & Fire Protection Emergency Services & Fire Protection Animal Control Animal Control	 Provision and installation of street trees per lot Receive Annual Fire Safety Statement Follow-up/Reminder Overdue Fire Safety Certificate Companion Animal Registration Fees set by legislation for lifetime of animal. Fees set under clause 18 or 27 of the Companion Animals Regulation are adjustable annually by advice from the Office of Local Government. If such fees are adjusted following the adoption of these fees and charges, then the adjusted fees prevail. Dog - Registration (by 12 weeks or when sold if earlier than 12wk) Dog - Degexed (eligible pensioner) Dog - Desexed (sold by pound) Dog - Not Desexed (not recommended) Dog - Not Desexed (recognised breeder) Dog - Not Desexed (ligible pensioner not reccommended) Dog - Service of the State Dog - Service of the State Dog - Assistance Animal - Cat - Registration (by 12 weeks or when sold if earlier than 12 wk)	PC PC S** S** S** S** S** S** S** S** S** S*	\$ 64.00 \$ 64.00 \$ 64.00 \$ 64.00 \$ 78.00 \$ 78.00 \$ 262.00 \$ 262.00 \$ 34.00 \$ - \$ 78.00 \$ 78.00 \$ 78.00 \$ - \$ 78.00 \$ 78.00 \$ - \$ 68.00 \$ 68.00
Engineering Emergency Services & Fire Protection Emergency Services & Fire Protection Animal Control Animal Control	 Provision and installation of street trees per lot Receive Annual Fire Safety Statement Follow-up/Reminder Overdue Fire Safety Certificate Companion Animal Registration Fees set by legislation for lifetime of animal. Fees set under clause 18 or 27 of the Companion Animals Regulation are adjustable annually by advice from the Office of Local Government. If such fees are adjusted following the adoption of these fees and charges, then the adjusted fees prevail. Dog - Registration (by 12 weeks or when sold if earlier than 12wk) Dog - Registration Combined (for not desexing dog by 6 months) Dog - Desexed (eligible pensioner) Dog - Not Desexed (not recommended) Dog - Not Desexed (recognised breeder) Dog - Not Desexed (eligible pensioner not reccommended) Dog - Service of the State Dog - Assistance Animal Cat - Registration (by 12 weeks or when sold if earlier than 12 wk) Cat - Registration (eligible pensioner) 	PC PC S** S** S** S** S** S** S** S** S** S*	\$ 64.00 \$ 64.00 \$ 64.00 \$ 64.00 \$ 78.00 \$ 78.00 \$ 262.00 \$ 262.00 \$ 262.00 \$ 34.00 \$ 78.00 \$ 78.00 \$ 78.00 \$ 78.00 \$ 78
Engineering Emergency Services & Fire Protection Emergency Services & Fire Protection Animal Control Animal Control	 Provision and installation of street trees per lot Receive Annual Fire Safety Statement Follow-up/Reminder Overdue Fire Safety Certificate Companion Animal Registration Fees set by legislation for lifetime of animal. Fees set under clause 18 or 27 of the Companion Animals Regulation are adjustable annually by advice from the Office of Local Government. If such fees are adjusted following the adoption of these fees and charges, then the adjusted fees prevail. Dog - Registration (by 12 weeks or when sold if earlier than 12wk) Dog - Additional Fee (dog not desexed by 6 months) Dog - Registration Combined (for not desexing dog by 6 months) Dog - Desexed (eligible pensioner) Dog - Not Desexed (not recommended) Dog - Not Desexed (ligible pensioner not reccommended) Dog - Service of the State Dog - Assistance Animal Cat - Registration (by 12 weeks or when sold if earlier than 12 wk) Cat - Registration (eligible pensioner) 	PC PC S** S** S** S** S** S** S** S** S** S*	\$ 64.00 \$ 64.00 \$ 64.00 \$ 64.00 \$ 64.00 \$ 78.00 \$ 78.00 \$ 262.00 \$ 262.00 \$ 262.00 \$ 34.00 \$ - \$ 78.00 \$ 78.00 \$ 78.00 \$ - \$ 68.00 \$ - \$ 68.00 \$ 34.00 \$ - \$ 68.00 \$ 34.00 \$ - \$ 68.00 \$ 34.00 \$ - \$ 68.00 \$ 34.00 \$ - \$ 68.00 \$ 34.00 \$ - \$ 68.00 \$ 34.00 \$ - \$ 68.00 \$ - \$ 68.00 \$ - \$ 68.00 \$ - \$ 68.00 \$ - \$ 68.00 \$ - \$ 68.00 \$ - \$ 68.00 \$ - \$ 68.00 \$ - \$ 68.00 \$ - \$ 68.00 \$ 65.00 \$ 65
Engineering Emergency Services & Fire Protection Emergency Services & Fire Protection Animal Control Animal Control	 Provision and installation of street trees per lot Receive Annual Fire Safety Statement Follow-up/Reminder Overdue Fire Safety Certificate Companion Animal Registration Fees set by legislation for lifetime of animal. Fees set under clause 18 or 27 of the Companion Animals Regulation are adjustable annually by advice from the Office of Local Government. If such fees are adjusted following the adoption of these fees and charges, then the adjusted fees prevail. Dog - Registration (by 12 weeks or when sold if earlier than 12wk) Dog - Registration Combined (for not desexing dog by 6 months) Dog - Desexed (eligible pensioner) Dog - Not Desexed (not recommended) Dog - Not Desexed (ligible pensioner not reccommended) Dog - Service of the State Dog - Sestitation (by 12 weeks or when sold if earlier than 12 wk) Cat - Registration (by 12 weeks or when sold if earlier than 12 wk) Cat - Registration (eligible pensioner) Cat - Registration (eligible pensioner) Cat - Registration (by 12 weeks or when sold if earlier than 12 wk) Cat - Registration - Not desexed (not recommended) Cat - Registration (eligible pensioner) Cat - Registration - Not desexed (eligible pensioner not recommended) Cat - Registration - Not desexed (eligible pensioner not recommended) 	PC PC S** S** S** S** S** S** S** S** S** S*	\$ 64.00 \$ 64.00 \$ 64.00 \$ 64.00 \$ 64.00 \$ 78.00 \$ 184.00 \$ 262.00 \$ 184.00 \$ 262.00 \$ 34.00 \$ 78.00 \$ 78.00 \$
Engineering Emergency Services & Fire Protection Emergency Services & Fire Protection Animal Control Animal Control	 Provision and installation of street trees per lot Receive Annual Fire Safety Statement Follow-up/Reminder Overdue Fire Safety Certificate Companion Animal Registration Fees set by legislation for lifetime of animal. Fees set under clause 18 or 27 of the Companion Animals Regulation are adjustable annually by advice from the Office of Local Government. If such fees are adjusted following the adoption of these fees and charges, then the adjusted fees prevail. Dog - Registration (by 12 weeks or when sold if earlier than 12wk) Dog - Registration Combined (for not desexing dog by 6 months) Dog - Desexed (eligible pensioner) Dog - Not Desexed (not recommended) Dog - Not Desexed (recognised breeder) Dog - Service of the State Dog - Service of the State Dog - Service of the State Dog - Assistance Animal Cat - Registration (by 12 weeks or when sold if earlier than 12 wk) Cat - Registration - Not desexed (not recommended) Cat - Registration (eligible pensioner) Cat - Registration (eligible pensioner) Cat - Registration - Not desexed (not recommended) Cat - Registration (eligible pensioner) Cat - Registration - Not desexed (not recommended) Cat - Registration - Not desexed (eligible pensioner not recommended) Cat - Registration - Not desexed (eligible pensioner not recommended) Cat - Registration (recognised breeder) 	PC PC PC S** S** S** S** S** S** S** S** S** S*	\$ 64.00 \$ 64.00 \$ 64.00 \$ 64.00 \$ 64.00 \$ 78.00 \$ 78.00 \$ 262.00 \$ 184.00 \$ 262.00 \$ 34.00 \$ 78.00 \$
Engineering Emergency Services & Fire Protection Emergency Services & Fire Protection Animal Control Animal Control	 Provision and installation of street trees per lot Receive Annual Fire Safety Statement Follow-up/Reminder Overdue Fire Safety Certificate Companion Animal Registration Fees set by legislation for lifetime of animal. Fees set under clause 18 or 27 of the Companion Animals Regulation are adjustable annually by advice from the Office of Local Government. If such fees are adjusted following the adoption of these fees and charges, then the adjusted fees prevail. Dog - Registration (by 12 weeks or when sold if earlier than 12wk) Dog - Registration Combined (for not desexing dog by 6 months) Dog - Desexed (eligible pensioner) Dog - Not Desexed (not recommended) Dog - Not Desexed (recognised breeder) Dog - Service of the State Dog - Service of the State Dog - Assistance Animal Cat - Registration (by 12 weeks or when sold if earlier than 12 wk) Cat - Registration - Not desexed (eligible pensioner) Cat - Registration (by 12 weeks or when sold if earlier than 12 wk) Cat - Registration - Not desexed (eligible pensioner) Cat - Registration (by 12 weeks or when sold if earlier than 12 wk) Cat - Registration (eligible pensioner) Cat - Registration (eligible pensioner) Cat - Registration - Not desexed (eligible pensioner not recommended) Cat - Registration - Not desexed (eligible pensioner not recommended) Cat - Registration - Not desexed (eligible pensioner not recommended) Cat - Registration - Not desexed (eligible pensioner not recommended) Cat - Registration - Not desexed (eligible pensioner not recommended) Cat - Registration - Not desexed (eligible pensioner not recommended) Cat - Registration - Not desexed (eligible pensioner not recommended) Cat - Registration - Not desexed (eligible pensioner not recommended) Cat - Registration late fee 	PC PC S** S** S** S** S** S** S** S** S** S*	\$ 64.00 \$ 64.00 \$ 64.00 \$ 64.00 \$ 64.00 \$ 78.00 \$ 184.00 \$ 262.00 \$ 184.00 \$ 262.00 \$ 34.00 \$ 78.00 \$ 78.00 \$ 78.00 \$ 78.00 \$ 78.00 \$ 78.00 \$ 78.00 \$ 78.00 \$ 65.00 \$ 34.00 \$ - \$ 65.00 \$ 34.00 \$ 34.00 \$ - \$ 65.00 \$ 34.00 \$ 34.00 \$ - \$ 65.00 \$ 34.00 \$ 34.00 \$ - \$ 65.00 \$ 34.00 \$ 34.00 \$ - \$ 65.00 \$ 34.00 \$ - \$ 65.00 \$ 34.00 \$ - \$ 65.00 \$ 34.00 \$ - \$ 65.00 \$ 34.00 \$ - \$ 65.00 \$ 34.00 \$ 65.00 \$ 34.00 \$ 65.00 \$ 34.00 \$ 5 65.00 \$ 34.00 \$ 5 65.00 \$ 34.00 \$ 5 65.00 \$ 34.00 \$ 5 65.00 \$ 34.00 \$ 5 65.00 \$ 34.00 \$ 5 65.00 \$ 34.00 \$ 5 65.00 \$ 34.00 \$ 5 65.00 \$ 34.00 \$ 5 65.00 \$ 34.00 \$ 5 65.00 \$ 34.00 \$ 5 65.00 \$ 34.00 \$ 5 65.00 \$ 34.00 \$ 5 65.00 \$ 34.00 \$ 5 65.00 \$ 34.00 \$ 5 65.00 \$ 34.00 \$ 5 65.00 \$ 5 65.00 \$ 5 6
Engineering Emergency Services & Fire Protection Emergency Services & Fire Protection Animal Control Animal Control	 Provision and installation of street trees per lot Receive Annual Fire Safety Statement Follow-up/Reminder Overdue Fire Safety Certificate Companion Animal Registration Fees set by legislation for lifetime of animal. Fees set under clause 18 or 27 of the Companion Animals Regulation are adjustable annually by advice from the Office of Local Government. If such fees are adjusted following the adoption of these fees and charges, then the adjusted fees prevail. Dog - Registration (by 12 weeks or when sold if earlier than 12wk) Dog - Registration Combined (for not desexing dog by 6 months) Dog - Desexed (eligible pensioner) Dog - Not Desexed (not recommended) Dog - Not Desexed (recognised breeder) Dog - Service of the State Dog - Service of the State Dog - Service of the State Dog - Assistance Animal Cat - Registration (by 12 weeks or when sold if earlier than 12 wk) Cat - Registration - Not desexed (not recommended) Cat - Registration (eligible pensioner) Cat - Registration (eligible pensioner) Cat - Registration - Not desexed (not recommended) Cat - Registration (eligible pensioner) Cat - Registration - Not desexed (not recommended) Cat - Registration - Not desexed (eligible pensioner not recommended) Cat - Registration - Not desexed (eligible pensioner not recommended) Cat - Registration (recognised breeder) 	PC PC PC S** S** S** S** S** S** S** S** S** S*	\$ 64.00 \$ 64.00 \$ 64.00 \$ 64.00 \$ 64.00 \$ 78.00 \$ 78.00 \$ 262.00 \$ 184.00 \$ 262.00 \$ 34.00 \$ 78.00 \$
Engineering Emergency Services & Fire Protection Emergency Services & Fire Protection Animal Control Animal Control	 Provision and installation of street trees per lot Receive Annual Fire Safety Statement Follow-up/Reminder Overdue Fire Safety Certificate Companion Animal Registration Fees set by legislation for lifetime of animal. Fees set under clause 18 or 27 of the Companion Animals Regulation are adjustable annually by advice from the Office of Local Government. If such fees are adjusted following the adoption of these fees and charges, then the adjusted fees prevail. Dog - Registration (by 12 weeks or when sold if earlier than 12wk) Dog - Additional Fee (dog not desexed by 6 months) Dog - Registration Combined (for not desexing dog by 6 months) Dog - Desexed (eligible pensioner) Dog - Not Desexed (not recommended) Dog - Not Desexed (legible pensioner not reccommended) Dog - Service of the State Dog - Assistance Animal Cat - Registration (by 12 weeks or when sold if earlier than 12 wk) Cat - Registration - Not desexed (not recommended) Cat - Registration - Not desexed (not recommended) Cat - Registration (by 12 weeks or when sold if earlier than 12 wk) Cat - Registration (by 12 weeks or when sold if earlier than 12 wk) Cat - Registration (by 12 weeks or when sold if earlier than 12 wk) Cat - Registration (by 12 weeks or when sold if earlier than 12 wk) Cat - Registration (by 12 weeks or when sold if earlier than 12 wk) Cat - Registration (by 12 weeks or when sold if earlier than 12 wk) Cat - Registration (by 12 weeks or when sold if earlier than 12 wk) Cat - Registration (by 12 weeks or when sold if earlier than 12 wk) Cat - Registration (eligible pensioner) Cat - Registration (eligible pensioner) Cat - Registration (by 12 weeks or when sold if earlier than 12 wk) Cat - Registration is the desexed (not recommended) Cat - Registration is the desexed (not recomm	PC PC PC S** S** S** S** S** S** S** S** S** S*	\$ 64.00 \$ 64.00 \$ 64.00 \$ 64.00 \$ 64.00 \$ 78.00 \$ 184.00 \$ 262.00 \$ 34.00 \$ 78.00 \$ 78.00 \$ 78.00 \$ 78.00 \$ 78.00 \$ 78.00 \$ 68.00 \$ 34.00 \$ 68.00 \$ 34.00 \$ 22.00 \$
Engineering Emergency Services & Fire Protection Emergency Services & Fire Protection Animal Control Animal Control	 Provision and installation of street trees per lot Receive Annual Fire Safety Statement Follow-up/Reminder Overdue Fire Safety Certificate Companion Animal Registration Fees set by legislation for lifetime of animal. Fees set under clause 18 or 27 of the Companion Animals Regulation are adjustable annually by advice from the Office of Local Government. If such fees are adjusted following the adoption of these fees and charges, then the adjusted fees prevail. Dog - Registration (by 12 weeks or when sold if earlier than 12wk) Dog - Additional Fee (dog not desexed by 6 months) Dog - Registration Combined (for not desexing dog by 6 months) Dog - Desexed (leigible pensioner) Dog - Dog - Desexed (sold by pound) Dog - Not Desexed (not recommended) Dog - Not Desexed (eligible pensioner not reccommended) Dog - Service of the State Dog - Service of the State Dog - Assistance Animal Cat - Registration (by 12 weeks or when sold if earlier than 12 wk) Cat - Registration - Not desexed (not recommended) Cat - Registration (by pound/shelter) Cat - Registration (by pound/shelter) Cat - Registration - Not desexed (leigible pensioner not recommended) Cat - Registration - Not desexed (leigible pensioner not recommended) Cat - Registration - Not desexed (leigible pensioner not recommended) Cat - Registration - Not desexed (leigible pensioner not recommended) Cat - Registration - Not desexed (leigible pensioner not recommended) Cat - Registration for desexed (leigible pensioner) Cat - Registration - Not desexed (leigible pensioner not recommended) Cat - Registration for desexed (leigible pensioner not recommended) Cat - Registration for desexed (leigible pensioner not recommended) Cat - Registration for desexed (leigible pensioner not recommended) Cat - Registrat	PC PC S** S** S** S** S** S** S** S** S** S*	\$ 64.00 \$ 64.00 \$ 64.00 \$ 64.00 \$ 64.00 \$ 78.00 \$ 78.00 \$ 262.00 \$ 262.00 \$ 262.00 \$ 34.00 \$ 78.00 \$
Engineering Emergency Services & Fire Protection Emergency Services & Fire Protection Animal Control Animal Control	 Provision and installation of street trees per lot Receive Annual Fire Safety Statement Follow-up/Reminder Overdue Fire Safety Certificate Companion Animal Registration Fees set by legislation for lifetime of animal. Fees set under clause 18 or 27 of the Companion Animals Regulation are adjustable annually by advice from the Office of Local Government. If such fees are adjusted following the adoption of these fees and charges, then the adjusted fees prevail. Dog - Registration (by 12 weeks or when sold if earlier than 12wk) Dog - Additional Fee (dog not desexed by 6 months) Dog - Registration Combined (for not desexing dog by 6 months) Dog - Desexed (eligible pensioner) Dog - Not Desexed (not recommended) Dog - Not Desexed (legible pensioner not reccommended) Dog - Service of the State Dog - Assistance Animal Cat - Registration (by 12 weeks or when sold if earlier than 12 wk) Cat - Registration - Not desexed (not recommended) Cat - Registration - Not desexed (not recommended) Cat - Registration (by 12 weeks or when sold if earlier than 12 wk) Cat - Registration (by 12 weeks or when sold if earlier than 12 wk) Cat - Registration (by 12 weeks or when sold if earlier than 12 wk) Cat - Registration (by 12 weeks or when sold if earlier than 12 wk) Cat - Registration (by 12 weeks or when sold if earlier than 12 wk) Cat - Registration (by 12 weeks or when sold if earlier than 12 wk) Cat - Registration (by 12 weeks or when sold if earlier than 12 wk) Cat - Registration (by 12 weeks or when sold if earlier than 12 wk) Cat - Registration (eligible pensioner) Cat - Registration (eligible pensioner) Cat - Registration (by 12 weeks or when sold if earlier than 12 wk) Cat - Registration is the desexed (not recommended) Cat - Registration is the desexed (not recomm	PC PC PC S** S** S** S** S** S** S** S** S** S*	\$ 64.00 \$ 64.00 \$ 64.00 \$ 64.00 \$ 64.00 \$ 78.00 \$ 184.00 \$ 262.00 \$ 34.00 \$ 78.00 \$ 78.00 \$ 78.00 \$ 78.00 \$ 78.00 \$ 78.00 \$ 68.00 \$ 34.00 \$ 68.00 \$ 34.00 \$ 22.00 \$

Function/ Activity	Fee Name	Pricing Principle	Total Fee 2024/25	GST Incl
Animal Control	Impounding of Dogs			
Animal Control	- per dog for first impounding	PC	\$ 73.00	±
Animal Control	- for any subsequent impounding	РС	\$ 145.00	±
Animal Control	- Sustenance of Dogs whilst impounded (per day or part thereof)	PC	\$ 21.00	±
Animal Control	- Surrender Animal	PC	\$ 248.00	±
Animal Control	Sale of Impounded Animals (all microchipped, vaccinated and wormed) The General Manager has authority to reduce fees for the sale of impounded animals		Ş 248.00	<u> </u>
	if this is in the interests of rehoming the animal.			
Animal Control	- Pups under 6 months	FC	\$ 166.00	±
Animal Control	- Dogs over 6 months	FC	\$ 94.00	±
Animal Control	- Cat/Kitten	PC	\$ 90.00	ŧ
Animal Control	- Council Microchipping Fee This is subject to change if Vet Pricing Schedule changes.	FC	\$ 36.00	±
Animal Control	Cat Trap / Dog Trap			
Animal Control	- Weekly Hire	FC	\$ 34.00	±
Animal Control	- Deposit (Refundable)	FC	\$ 100.00	
Animal Control	- Trap Replacement – in the event that the trap is lost or needs to be replaced	FC	\$ 364.00	±
Animal Control	Straying Livestock			
Animal Control	 Per incident of impounding PLUS transport fee below (small stock) 	FC	\$ 225.00	±
Animal Control	- Per incident of impounding without transport (large stock plus carrier fees)	FC	\$ 86.00	±
	Livestock Impounding			
Animal Control	- Horses & Cattle - Sustenance whilst impounded per head per day	FC	Full Cost + 30%	±
Animal Control	- Sheep - Sustenance whilst impounded per head per day	FC	Full Cost + 30%	±
		FC	Full Cost + 30%	±
Animal Control	- All Other Animals - Sustenance whilst impounded per head per day			
Animal Control	- Veterinary Costs whilst impounded	FC	Full Cost + 30%	±
Animal Control	 Loss or Damage caused by straying stock including repairs 	FC	Full Cost + 30%	±
Animal Control	Impounding Articles			
Animal Control	- Per incident of impounding PLUS transport fee	FC	\$ 370.00	±
Animal Control	- Storage fee – per article per day	FC	\$ 34.00	±
Animal Control	- Notification / incident	FC	\$ 123.00	±
Animal Control	Transport Fee			
Animal Control	- Transport of any article or animal	FC	Full Cost + 30%	±
Animal Control	Ranger / Staff Duties			
Animal Control	- Per Hour (incl. vehicle cost)	FC	\$ 222.00	±
Animal Control	Dangerous / Menacing Dogs		<i>Ş 222.00</i>	-
Animal Control	- Dangerous Dog Collar	FC	\$ 48.00	±
Animal Control		FC		±
	- Dangerous Dog Sign	FL	\$ 45.00	I
Environmental Health	Health Act		51 ¹¹	
Environmental Health	- Registration under the Public Health Act & Regulation		Nil	
Environmental Health	- Inspection of Barber/Hairdressers, Beauty Salon & Skin Penetration Premises	PC	\$ 157.00	
Environmental Health	- Inspection of Cooling Tower	PC	\$ 168.00	
Environmental Health	- Reinspection Fee	PC	\$ 84.00	
Environmental Health	Food Act			
Environmental Health	- Annual Administration Charge	R	\$ 200.00	
Environmental Health	- Inspection fee - Low Risk Food Premises	PC	\$ 101.00	
Environmental Health	- Inspection fee - Medium & High Risk Food Premises	РС	\$ 208.00	
Environmental Health	- Reinspection fee - high, medium and low risk food premises	PC	\$ 101.00	
Environmental Health	- Improvement Notice	R	\$ 330.00	
	Events (markets, shows etc.)	i i i i i i i i i i i i i i i i i i i	÷ 530.00	
Environmental Health	Annual registration of a single individual food stall for 12 months (1 Jan - 31 Dec) operating at multiple events within Blayney	PC	\$ 33.00	
	Shire under the Local Government Act - Inspection of temporary food premises (whole event, multiple			
Environmental Health	premises) maximum of 20 stalls - Inspection of temporary food premises	PC	\$ 68.00	
Environmental Health Environmental Health	(whole event, multiple premises) 21 or more stalls Giving Effect to an Order	PC	\$ 519.00	
Environmental Health	- Administration Fee	PC	\$ 643.00	
	Protection of Environment Operations Act 1997			
Environmental Health	- Registration Inspection Fee - Underground Petroleum Storage System	R	\$ 162.00	
Environmental Health	- Registration Reinspection Fee - Underground Petroleum Storage Systems	R	\$ 81.00	
Local Government Act	Activities Requiring Approval under S.68 Local Government Act	i.	, 01.00	
Local Government Act	Part A – Structures or places of public entertainment			
Local Government Act	- Install a manufactured home on an allotment (includes certificate of completion)	FC	\$ 1,056.00	
Local Government Act	Part B – Water supply, sewerage & stormwater drainage work			
Local Government Act	- General	FC	\$ 416.00	
Local Government Act	- General - Drainage works for new dwellings and dwelling alterations in a area serviced by sewer mains	FC	\$ 416.00	
Local Government Act	- Drainage works for new dwellings and dwelling alterations not in an	FC	\$ 674.00	
	area serviced by sewer mains including new geotech system		φ 074.00	

Function/ Activity	Fee Name	Pricing Principle	Total Fee 2024/25	GST Incl
	- Drainage works for new dwellings and dwelling alterations not in			Inci
Local Government Act	an area serviced by sewer mains (no new geotech system required)	FC	\$ 416.00	
Local Government Act	- Drainage works for commercial and/or industrial development	FC	\$ 416.00	
Local Government Act	PLUS fee for additional drainage works charged per item	FC	\$ 33.00	
	i.e. closet, urinal, sanitary fitting, kitchen/laundry sink, shower		Ŷ 55.00	
Local Government Act	Part C – Management of waste		¢	
Local Government Act	- General	FC	\$ 337.00	
Local Government Act	Part D – Community Land - General	EC.	\$ 337.00	
Local Government Act Local Government Act	Part E – Public Roads	FC	\$ 337.00	
Local Government Act	- General	FC	\$ 337.00	
Local Government Act	Part F – Other		φ 337.00	
Local Government Act	- General	FC	\$ 337.00	
Local Government Act	- Approval to operate Caravan Park, camping ground or manufactured home	РС	¢ 674.00	
Local Government Act	estate (does not include State Govt. levy of \$2.70 per site)	PC	\$ 674.00	
Local Government Act	PLUS per site	PC	\$6 per site	
	- Approval to operate primitive camping ground		4	
Local Government Act	(does not include State Govt. Levy of \$2.70 per site)	PC	\$ 674.00	
		DC.	¢C non site	
Local Government Act	PLUS per site	PC	\$6 per site	
Local Government Act	- Manufactured Homes Estates	PC	\$ 674.00	
Local Government Act	PLUS per site	PC	\$6 per site	
			ço per site	
Local Government Act	- Application for renewal of an approval or for annual inspection of	PC	\$ 674.00	
	Caravan Park, camping ground or manufactured home estate	DC.		
Local Government Act	PLUS per site	PC PC	\$6 per site \$ 124.00	
Local Government Act	- s68 Modification after approval - minor			
Local Government Act	- s68 Modification after approval - major	PC	50% of orignal fee	
Local Government Act	Permanent Structure within Footpaths - Local Government Act			
Local Government Act	- Per square metre per annum	PC	\$ 112.00	
Local Government Act	Local Government Act Section 68 Part F	DC.	ć 212.00	
Local Government Act Local Government Act	- Inspection - Caravan Parks	PC PC	\$ 213.00 \$ 101.00	
	- Reinspection - Caravan park On Site Management System & Approval to Operate	PL	\$ 101.00	
Local Government Act	- Inspection Fee	PC	\$ 213.00	
Local Government Act	- Reinspection fee	PC	\$ 213.00	
	- Issuing an approval to operate - Transfer of Ownership (upon		+	
Local Government Act	inspection and approval or within 3 months <90 days> of inspection	PC	\$ 101.00	
	and approval for change of owner)			
Local Government Act	Hard copy consent (Administration, Printing and Postage)	PC	\$ 71.00	
Local Government Act	Local Government Act Section 611 Fees			
Local Government Act	Annual fee on rails, pipes etc. under or over public place - Jemena Gas Networks (AGL)	R	0.75% of the average annual gross receipts from sale of gas in the LGA over the past 5 years.	
Local Government Act	- Other Utilities	R	As determined by General Manager.	
· · · · · · · · · · · · · · · · · · ·	Section 10.7 Planning Certificates (Sch 4, Part 9 REG)			
Development	- Standard Certificate	S**	\$ 66.00	
Development	- Certificate requiring additional information	S**	\$ 101.00	
Development	- Additional Urgent Fee (within 48hrs)	FC	\$ 202.00	±
	Planning Proposal	50	ć 44.000.00	
Development	- Consistent with strategy	FC	\$ 11,232.00 \$ 22,464.00	
Development	- Inconsistent with strategy	FC	\$ 22,464.00	
	General - Records Search of Building Records (per hour or part thereof)	Llcor Poy	\$ 223.00	±
Development Development	 Records Search of Building Records (per hour or part thereof) Written confirmation Development Consent has commenced 	User Pay User Pay	\$ 223.00 \$ 618.00	±
Development	- Building Entitlement (Existing Holding Search)	User Pay	\$ 618.00	±
•	Planning Advice for a property for sale (or about to be sold)	User Pdy	φ 01810	Ţ
Development	By owner prior to being placed on the market			
Development	- Minor Advice	РС	\$ 129.00	±
Development	- Major Advice	PC	\$ 618.00	±
	Clause 4.6 variation to Development Standard		7 010.00	-
Development	- Less than 10%	FC	\$ 2,246.00	
	- Greater than 10%	FC	\$ 4,493.00	

Function/ Activity	Fee Name	Pricing Principle	Total Fee 2024/25	GS Inc
Development	Application under Section 8.2 EPA Act			
Development	- Review of Council Decision	R	As prescribed in the EP&A Regulation (Sch 4, Part 7)	
Development	Erection of a building or carrying out work (based on cost of development) (Sch 4, Part 7 REG) Fees set under Schedule 4 of the Environmental Planning and Assessment Regulation are adjustable annually by advice from the Planning Secretary and public notice being given on an appropriate NSW Government Website. If such fees are adjusted following the adoption of these fees and charges, then the adjusted fees prevail and Council's Fees and Charges document may changed without further public notice.			
Development	(a) Development up to \$5,000 estimated cost	S**	\$ 138.00	
Development	(b) Development \$5,001 to \$50,000	S**	\$212 + \$3.00 per \$1,000 (or part thereof) of the estimated cost	
Development	(c) Between \$50,001 to \$250,000	S**	\$442 + \$3.64 per \$1,000 (or part thereof) over \$50,001	
Development	(d)**Between \$250,001 to \$500,000	S**	\$1,455 + \$2.34 per \$1,000 (or part thereof) over \$250,001	
Development	(e)**Between \$500,001 to \$1,000,000	S**	\$2,190 + \$1.64 per \$1,000 (or part thereof) over \$500,001	
Development	(f) **Between \$1,000,001 to \$10,000,000	S**	\$3,281 + \$1.44 per \$1,000 (or part thereof) over \$1,000,001	
Development	(g) **Over \$10,000,000	S**	\$19,917 + \$1.19 per \$1,000 (or part thereof) over \$10,000,001	
Development	** INCLUDES an additional DA fee imposed by the State Government of 0.064 cents in the dollar (or \$64.00 per \$100,000) on developments valued at over \$50,000 (for implementation of Planning NSW 'PLAN FIRST' scheme).			
Development	Dwelling House and not exceeding \$100,000 (Sch 4, Part 2 REG)	S**	\$ 571.00	
Development Development	Development not involving building work or subdivision (Cl.250 REG) Referral to Heritage Advisor (outside monthly visit) Construction Certificate File Maintenance and Compliance Inspection Fees Apply	S** PC	\$ 357.00 \$ 348.00	÷
Development	Subdivision of Land (EP & A Reg. Sch 4, Part 2)			
Development	(a)(i) Subdivision (opening of public road)	S**	\$ 834.00	
Development Development	PLUS per additional lot (ii) Subdivision (not involving opening of public road)	S** S**	\$ 65.00 \$ 414.00	
Development	PLUS per additional lot	S**	\$ 414.00 \$ 53.00	
Development	(b) Strata	S**	\$ 414.00	
Development	PLUS per additional lot	S**	\$ 65.00	
Development	(c) Registration & Release fee	РС	\$ 177.00	
Development	(d) Subdivision and or strata certificate	PC	\$ 292.00	
Development	PLUS per lot numbered on the plan	PC	\$ 68.00	
Development	Designated Development (EP & A Reg. Sch 4, Part 3)	S**	\$ 1,154.00	
Development	Integrated Development Referral fee (Per Agency) (EP & A Reg. Sch 4, Part 3)	S**	\$ 401.00	
Development	Concurrence Fee (Additional) (EP & A Reg. Sch 4, Part 3)	S**	\$ 401.00	
Development	Processing Fee (EP & A Sch 4, Part 3)	S**	\$ 176.00	
Development	Development requiring advertising or notification (EP & A Reg. Sch 4, Part 3)			
Development	(a) Designated Development	S**	\$ 2,785.00	
Development	(b) Prohibited & Other Advertised Development	S**	\$ 1,386.00	
Development	(c) Development Requiring Notice (d) Community Participation Plan Notified Development	S** PC	\$ 1,386.00 \$ 213.00	
Development	(d) Community Participation Plan Notified Development	PC PC	\$ 213.00 \$ 1,441.00	

Function/ Activity	Fee Name	Pricing Principle	Total Fee 2024/25	GST Incl
Development	Section 4.55 Modification (EP & A Reg. Sch 4, Part 4) Application Fee			
Development	(a) Section 4.55(1) of the Act (EP & A REG Sch 4, Part 4) - Minor	S**	\$ 89.00	
Development	 (b) Section4.55(1A) of the Act (Sch 4, Part 4 EPA REG) - involving minimal environmental impact 	S**	Lesser of 50 % of the original fee OR \$809.00	
Development	(c) Section 4.55(2) or Section 4.56 of the Act (Sch 4, Part 4 EPA REG) - Major		OK 3803.00	
Development	(d) If original fee less than 1 fee unit under the EPA&A Regulations	S**	50% of original fee	
Development		3	50% of original lee	
Development	(e) If the fee for the original application was 1 fee unit or more and the original development application did not involve the erection of a building, the carrying out of a work or the demolition of a work or building	S**	50% of original fee	
Development	(f) If the fee for the original development application was 1 fee unit or more under the EP&A Regulations, and the original development application involved the erection of a dwelling house with an estimated cost of \$100,000 or less	S**	\$ 238.00	
Development	PLUS an additional amount if notice of the application is required to be given under Section 4.55(2) or 4.56 of the Act	S**	\$ 835.00	
Development	Section 4.55(2) or 4.56(1) that does not involve minimal environmental impact, if the fee for the original application was 1 fee unit or more and the application relates to an original development application, other than original development application specified in item 4.3 or 4.4 of Sch 4 part 4 of the Regulations	S**	See sliding scale in Schedule 4. Part 4 of the EP&A Regulations	
Development	Refund of Fees: DA, CC, CDC, s68			
Development	(a) After issue of consent or approval (No refund)	PC	No Refund Lesser of 50% or	
Development	(b) After lodgement, but prior to issue of consent or approval	PC	\$270	
Development	(c) Compliance Certificate fees where inspections are not carried out	PC	\$ 1.00	
Development	(d) Construction Certificate fee after lodgement, but prior	PC	Lesser of 50% or	
Development	to issue of construction certificate (e) Septic Tank/Sewer after Approval (No refund)	PC	\$270 Nil	
Development	(f) Septic Tank/Sewer prior to Approval	PC PC	50%	
Development	(g) Compliance Certificate fees where inspections are not carried out	PC	100%	
Construction	Long Service Levy - Payable to Long Service Corporation	PC		
Construction	Construction Certificates (includes engineering construction certificates) Note: The General Manager can authorise reduced fees for construction certificates and complying development on an individual basis where the value of development exceeds \$1,000,000			
Construction	(a) Less than \$12,000	FC	\$ 168.00	±
Construction	 (b) Between \$12,001 and \$100,000 PLUS \$5.00 per \$1,000 over \$12,000 	FC	\$ 225.00	±
Construction	(c) Between \$100,001 and \$500,000 PLUS \$20.00 per \$5,000 over \$100,000	FC	\$ 730.00	±
Construction	(d) Between \$500,001 and \$1,000,000 PLUS \$15.00 per \$5,000 over \$500,000	FC	\$ 2,920.00	±
Construction	 (e) Greater than \$1,000,000 PLUS \$75.00 per \$50,000 over \$1,000,000 	FC	\$ 5,841.00	±
Construction	(f) Subdivision Works Certificate (minimum charge)	FC	\$ 449.00	±
Construction	(g) Alternate Solution	FC	By Assessment	
Construction	(h) Construction Certificate Modification after approval - minor change	FC	\$ 124.00	±
Construction	(i) Construction Certificate Modification after approval- major change	FC	\$500 or 50% of original fee whichever is the greater	±
Construction	Complying Development Certificate			
Construction	(a) Less than \$12,000	FC	\$ 433.00	±
Construction	(b) Between \$12,001 and \$50,000	FC	\$ 735.00	<u>+</u>
Construction	(c) Between \$50,001 and \$100,000	FC	\$ 1,460.00 \$ 2,246.00	1
Construction	(d) Between \$100,001 and \$500,000	FC	\$ 2,246.00	1
Construction Construction	(e) Between \$500,001 and \$1,000,000 (f) Greater than \$1,000,001 and \$2,000,000	FC FC	\$ 3,707.00 \$ 5,616.00	1
Construction	(f) Greater than \$1,000,001 and \$2,000,000 (g) Greater than \$2,000,000	FC	S 5,616.00 By Assessment	
Construction	PLUS Compliance Certificate Fees		by Assessment	
Construction	 (h) Modification after certificate issued - updated documents supplied (no reassessment involved) 	PG	Nil	
Construction	(i) Modification after certificate issued - minor change	FC	\$ 168.00	±
Construction	(j) Modification after certificate issued - major change	FC	\$500 or 50% of original fee whichever is the greater	±

Function/	Fee Name	Pricing Principle	Total Fee	GST
Activity Construction	Construction Inspections		2024/25	Incl
Construction	Construction Inspections (a) Per inspection - Council PCA	FC	\$ 225.00	±
Construction	(b) Package of 4 inspections	FC	\$ 742.00	±
Construction	(c) Re-Inspection	FC	\$ 225.00	±
Construction	(d) Per Inspection - Private PCA	FC	\$ 449.00	±
Construction	(e) Inspection of a building to be relocated	FC	By Assessment - hourly rate - In addition to any other applicable fee - Full cost recovery	
Construction	Accredited Certifiers			
Construction	 Engagement of accredited certifiers from private sector or other councils to undertake Council Certification Functions 	FC	Full Cost + 30%	
Construction	- Private Certifier Fee (EP & A Reg. 263)		\$ 36.00	
Construction	Building Information Certificate		+ 00.00	
Construction	 (a) Floor area of building or part < 200m² 	FC	\$ 281.00	
Construction	(b) Floor area of building > $200m^2$ and < $2,000m^2$	FC	\$ 281.00	
Construction	PLUS: If $> 200m^2$ (per m ²)	FC	\$ 0.55	
Construction	(c) Floor area > 2,000m ²	FC	\$ 1,308.00	
Construction	PLUS: If $> 2000m^2$ (per m ²)	FC	\$ 0.80	
Construction	(d) Unauthorised building works	FC	Fee calculated using Construction Certificate fee, using estimated value of construction works	
Construction	Swimming Pools			
Construction	- Swimming Pool Compliance Certificate Application	S**	\$ 150.00	
Construction	- Registering Pool on Behalf of Owner	S**	\$ 10.00	
Construction	- Initial Inspection Fee	S**	\$ 150.00	
Construction	- Reinspection fee resulting from initial inspection	S**	\$ 100.00	
Waste Management	Residential and Small Business waste		+	
Waste Management	- 20L Drum	РС	\$ 2.00	±
Waste Management	- Bag of Waste - per bag	PC	\$ 5.00	±
Waste Management	- 240L wheelie bin	PC	\$ 9.00	±
Waste Management	- Timber Waste (processed timber inc. builders timber and furniture (per m ³)	PC	\$ 23.00	±
Waste Management	 Timber Waste (processed timber inc. builders timber and furniture (per ½m³) 	РС	\$ 11.00	±
Waste Management	 Timber Waste (processed timber inc. builders timber and furniture (per 250L/Kg) 	PC	\$ 5.00	±
Waste Management	- Unsorted waste (per m ³)	PC	\$ 69.00	±
Waste Management	- Sorted waste (per m ³)	PC	\$ 34.00	±
Wasta Managamont		PC	\$ 34.00	±
Waste Management	- Bricks & Concrete (sorted no other waste)(per m ³)			
Waste Management	- Skip Bin unsorted waste (per m ³)	PC PC	\$ 48.00	±
	 Skip Bin unsorted waste (per m³) Resource Recovery Items (provided they are not contaminated; already separated; and do not go into landfill.) 		\$ 48.00 Nil	
Waste Management	 Skip Bin unsorted waste (per m³) Resource Recovery Items (provided they are not contaminated; 	PC		
Waste Management Waste Management	 Skip Bin unsorted waste (per m³) Resource Recovery Items (provided they are not contaminated; already separated; and do not go into landfill.) Residential Green Waste (organic material including grass 	PC PG	Nil	
Waste Management Waste Management Waste Management	 Skip Bin unsorted waste (per m³) Resource Recovery Items (provided they are not contaminated; already separated; and do not go into landfill.) Residential Green Waste (organic material including grass clippings and branches etc.) 	PC PG PG	Nil	
Waste Management Waste Management Waste Management Waste Management	 Skip Bin unsorted waste (per m³) Resource Recovery Items (provided they are not contaminated; already separated; and do not go into landfill.) Residential Green Waste (organic material including grass clippings and branches etc.) Clean Fill 	PC PG PG PG	Nil Nil Nil	
Waste Management Waste Management Waste Management Waste Management Waste Management	 Skip Bin unsorted waste (per m³) Resource Recovery Items (provided they are not contaminated; already separated; and do not go into landfill.) Residential Green Waste (organic material including grass clippings and branches etc.) Clean Fill Light and Heavy Steel 	PC PG PG PG PG PG	Nil Nil Nil Nil	
Waste Management Waste Management Waste Management Waste Management Waste Management	 Skip Bin unsorted waste (per m³) Resource Recovery Items (provided they are not contaminated; already separated; and do not go into landfill.) Residential Green Waste (organic material including grass clippings and branches etc.) Clean Fill Light and Heavy Steel Motor Vehicles 	PC PG PG PG PG PG PG	Nil Nil Nil Nil Nil Nil	
Waste Management Waste Management Waste Management Waste Management Waste Management Waste Management Waste Management	 Skip Bin unsorted waste (per m³) Resource Recovery Items (provided they are not contaminated; already separated; and do not go into landfill.) Residential Green Waste (organic material including grass clippings and branches etc.) Clean Fill Light and Heavy Steel Motor Vehicles Glass containers 	PC PG PG PG PG PG PG PG	Nil Nil Nil Nil Nil Nil Nil	
Waste Management Waste Management Waste Management Waste Management Waste Management Waste Management Waste Management Waste Management	 Skip Bin unsorted waste (per m³) Resource Recovery Items (provided they are not contaminated; already separated; and do not go into landfill.) Residential Green Waste (organic material including grass clippings and branches etc.) Clean Fill Light and Heavy Steel Motor Vehicles Glass containers Aluminium Cans 	PC PG PG PG PG PG PG PG PG PG	Nil Nil Nil Nil Nil Nil Nil Nil	
Waste Management Waste Management Waste Management Waste Management Waste Management Waste Management Waste Management Waste Management Waste Management	 Skip Bin unsorted waste (per m³) Resource Recovery Items (provided they are not contaminated; already separated; and do not go into landfill.) Residential Green Waste (organic material including grass clippings and branches etc.) Clean Fill Light and Heavy Steel Motor Vehicles Glass containers Aluminium Cans Plastic Bottles 	PC PG PG PG PG PG PG PG PG PG PG	Nil Nil Nil Nil Nil Nil Nil Nil Nil	
Waste Management Waste Management Waste Management Waste Management Waste Management Waste Management Waste Management Waste Management Waste Management Waste Management	 Skip Bin unsorted waste (per m³) Resource Recovery Items (provided they are not contaminated; already separated; and do not go into landfill.) Residential Green Waste (organic material including grass clippings and branches etc.) Clean Fill Light and Heavy Steel Motor Vehicles Glass containers Aluminium Cans Plastic Bottles Cardboard and Paper 	PC PG PG PG PG PG PG PG PG PG PG PG	Nil Nil Nil Nil Nil Nil Nil Nil Nil Nil	
Waste Management Waste Management	 Skip Bin unsorted waste (per m³) Resource Recovery Items (provided they are not contaminated; already separated; and do not go into landfill.) Residential Green Waste (organic material including grass clippings and branches etc.) Clean Fill Light and Heavy Steel Motor Vehicles Glass containers Aluminium Cans Plastic Bottles Cardboard and Paper E-Waste Items (all computer, ancillary computer items and televisions) 	PC PG PG PG PG PG PG PG PG PG PG PG	Nil Nil Nil Nil Nil Nil Nil Nil Nil Nil	
Waste Management Waste Management	 Skip Bin unsorted waste (per m³) Resource Recovery Items (provided they are not contaminated; already separated; and do not go into landfill.) Residential Green Waste (organic material including grass clippings and branches etc.) Clean Fill Light and Heavy Steel Motor Vehicles Glass containers Aluminium Cans Plastic Bottles Cardboard and Paper E-Waste Items (all computer, ancillary computer items and televisions) 	PC PG PG PG PG PG PG PG PG PG PG PG PG PG	Nil Nil Nil Nil Nil Nil Nil Nil Nil Nil	±
Waste Management Waste Management	 Skip Bin unsorted waste (per m³) Resource Recovery Items (provided they are not contaminated; already separated; and do not go into landfill.) Residential Green Waste (organic material including grass clippings and branches etc.) Clean Fill Light and Heavy Steel Motor Vehicles Glass containers Aluminium Cans Plastic Bottles Cardboard and Paper E-Waste Items (all computer, ancillary computer items and televisions) Commercial green/timber waste requiring mulching (per m³) Commercial waste per tonne (weighbridge receipt provided) 	PC PG PG PG PG PG PG PG PG PG PG PG PG PG	Nil S 33.00 \$	±
Waste Management Waste Management	 Skip Bin unsorted waste (per m³) Resource Recovery Items (provided they are not contaminated; already separated; and do not go into landfill.) Residential Green Waste (organic material including grass clippings and branches etc.) Clean Fill Light and Heavy Steel Motor Vehicles Glass containers Aluminium Cans Plastic Bottles Cardboard and Paper E-Waste Items (all computer, ancillary computer items and televisions) Commercial green/timber waste requiring mulching (per m³) Commercial waste per tonne (weighbridge receipt provided) Commercial waste (per m³) 	PC PG PG PG PG PG PG PG PG PG PG PG PG PG	Nil S 33.00 \$ 281.00	±
Waste Management Waste Management	 Skip Bin unsorted waste (per m³) Resource Recovery Items (provided they are not contaminated; already separated; and do not go into landfill.) Residential Green Waste (organic material including grass clippings and branches etc.) Clean Fill Light and Heavy Steel Motor Vehicles Glass containers Aluminium Cans Plastic Bottles Cardboard and Paper E-Waste Items (all computer, ancillary computer items and televisions) Commercial green/timber waste requiring mulching (per m³) Commercial waste (per m³) Commercial waste (per m³) Commercial construction & demolition waste (per m³) 	PC PG PG PG PG PG PG PG PG PG PG PG PG PG	Nil S 33.00 \$	±
Waste Management Waste Management	 Skip Bin unsorted waste (per m³) Resource Recovery Items (provided they are not contaminated; already separated; and do not go into landfill.) Residential Green Waste (organic material including grass clippings and branches etc.) Clean Fill Light and Heavy Steel Motor Vehicles Glass containers Aluminium Cans Plastic Bottles Cardboard and Paper E-Waste Items (all computer, ancillary computer items and televisions) Commercial Waste Commercial waste per tonne (weighbridge receipt provided) Commercial waste (per m³) Commercial construction & demolition waste (per m³) Tyres (Residential) 	PC PG PG PG PG PG PG PG PG PG PG PG PG PG	Nil S 33.00 \$ 281.00 \$ 76.00	±
Waste Management Waste Management	 Skip Bin unsorted waste (per m³) Resource Recovery Items (provided they are not contaminated; already separated; and do not go into landfill.) Residential Green Waste (organic material including grass clippings and branches etc.) Clean Fill Light and Heavy Steel Motor Vehicles Glass containers Aluminium Cans Plastic Bottles Cardboard and Paper E-Waste Items (all computer, ancillary computer items and televisions) Commercial Waste Commercial waste per tonne (weighbridge receipt provided) Commercial construction & demolition waste (per m³) Tyres (Residential) Car 	PC PG PG PG PG PG PG PG PG PG PG PG PG PG	Nil S 33.00 \$ 202.00 \$ 76.00 \$ 17.00	± ± ± ± ±
Waste Management Waste Management	 Skip Bin unsorted waste (per m³) Resource Recovery Items (provided they are not contaminated; already separated; and do not go into landfill.) Residential Green Waste (organic material including grass clippings and branches etc.) Clean Fill Light and Heavy Steel Motor Vehicles Glass containers Aluminium Cans Plastic Bottles Cardboard and Paper E-Waste Items (all computer, ancillary computer items and televisions) Commercial Waste Commercial waste per tonne (weighbridge receipt provided) Commercial waste (per m³) Commercial construction & demolition waste (per m³) Tyres (Residential) 	PC PG PG PG PG PG PG PG PG PG PG PG PG PG	Nil S 33.00 \$ 281.00 \$ 76.00	±

Function/ Activity	Fee Name	Pricing Principle		Total Fee 2024/25	GST Incl	
Waste Management	Lounges & mattresses			•		
Waste Management	- Single lounge or mattress	PC	\$	12.00	±	
Waste Management	- Double lounge or mattress	PC	\$	20.00	±	
Waste Management	Animals					
Waste Management	- Small carcasses (cats, dogs, sheep, goats)	PC	\$	17.00	±	
Waste Management	- Large carcasses (cattle and horses)	PC	\$	79.00	±	
Waste Management	Asbestos (must be triple wrapped in black plastic and sealed)	50	~	56.00		
Waste Management	- Minimal (no more than a wheel-barrow)	FC FC	\$	56.00	±	
Waste Management Waste Management	- Within the local government area (per m ³) Waste generated from outside the Local Government Area	FC		449.00 Subject to	± ±	
Waste Management	- Contaminated Material	FC		ssessment Subject to	±	
Cemeteries	Monumental Works		a	ssessment	_	
Cemetenes						
Cemeteries	Supply of plaques / interments are performed by Funeral Directors. Council only provides for allocation of plots / niches & keeps records of reservations / interments.					
Cemeteries	Cemetery Fees					
Cemeteries	- Reservation Fee (Fee deducted from final plot fee)	РС	\$	666.00		
Cemeteries	- Monument Burial Plot Permit and Grave Fee	PC	\$	3,387.00	±	
Cemeteries	- Lawn Cemetery Burial Plot	РС	\$	3,387.00	±	
Cemeteries	- Re-Opening Fee	PC	\$	817.00	±	
Cemeteries	- Inspection Fee	PC	\$	385.00	±	
Cemeteries	- Interment of Child (under 16 years)	PC	\$	1,694.00	±	
Cemeteries	- Exhumation Administration Fees	PC	\$	8,176.00	±	
Cemeteries	 Niche Walls (Blayney, Carcoar, Hobbys Yards, Lyndhurst, Neville and Millthorpe) 	PC	\$	666.00	±	
Cemeteries	- Internment of ashes into existing grave fee (max 4 per lot)		\$	666.00	±	
Cemeteries	- Ash Internment Levy	S**	\$	63.00		
Cemeteries	- Bodily Internment Levy	S**	\$	156.00		
Cemeteries	Search Fees Cemetery Information required for Family Trees, locating graves, etc.					
Cemeteries	- Per hour	PC	\$	250.00	±	
Cemeteries	- Per 15 min (or part thereof)	PC	\$	61.00	±	
Sewerage Services	Liquid Trade Waste Council will issue Category 1 and 2/2S trade waste usage every three months in					
Sewerage Services	- Application Fee	FC	\$	295.00		
Sewerage Services	- Application Fee (Large Dischargers - Category 3)	FC	\$	497.00		
Sewerage Services	- Re-Inspection Fee	FC	\$	110.00		
Sewerage Services	- Trade Waste Usage Charges for Category 1 with Prescribed Pre-Treatment (per KL)	PG	~	Nil		
Sewerage Services	Total mass charges as calculated using individual parameter charges (U):					
Sewerage Services	- Aluminium	FC	\$	1.00		
Sewerage Services	- Ammonia (as Nitrogen)	FC	\$	3.00		
Sewerage Services	- Arsenic	FC	\$	110.00		
Sewerage Services	- Barium	FC	\$	55.00		
Sewerage Services	- Biochemical Oxygen Demand (BOD)	FC	\$	1.00		
Sewerage Services	- Boron	FC	\$	1.00		
Sewerage Services	- Bromine	FC	\$	23.00		
Sewerage Services	- Cadmium	FC	\$	512.00		
Sewerage Services	- Chloride	PG		Nil		
Sewerage Services	- Chlorinated Hydrocarbons	FC	\$	53.00		
Sewerage Services	- Chlorinated phenolic	FC	\$	2,124.00		
Sewerage Services	- Chlorine	FC	\$	2.00		
Sewerage Services	- Chromium	FC	\$	37.00		
Sewerage Services	- Cobalt	FC	\$	23.00		
Sewerage Services	- Copper	FC	\$	23.00		
Sewerage Services	- Cyanide	FC	\$	111.00		
Sewerage Services	- Fluoride	FC	\$	5.00		
Sewerage Services Sewerage Services	- Formaldehyde - Oil and Grease (Total O & G)	FC FC	\$ \$	2.00		
Sewerage Services	- Herbicides/defoliants	FC	\$	1,106.00		
Sewerage Services	- Iron	FC	\$	2.00		
Sewerage Services	- Lead	FC	\$	55.00		
Sewerage Services	- Lithium	FC	\$	11.00		
Sewerage Services	- Manganese	FC	\$	11.00		
Sewerage Services	- Mercaptans	FC	\$	111.00		
Sewerage Services	- Mercury	FC	\$	3,682.00		
Sewerage Services	- Methylene Blue Active Substances	FC	\$	1.00		
Sewerage Services	- Molybdenum	FC	\$	1.00		
Sewerage Services	- Nickel	FC	\$	37.00		
Sewerage Services	- Nitrogen (as TKN – Total Kjeldahl Nitrogen)	FC	\$	1.00		

Function/ Activity	Fee Name	Pricing Principle	Total Fee 2024/25	G Ir
Sewerage Services	- Pesticides General (excludes organochlorines and organophosphates)	FC	\$ 1,104.00	
Sewerage Services	- Petroleum Hydrocarbons (non-flammable)	FC	\$ 3.00	
Sewerage Services	- Phenolic Compounds (non-chlorinated)	FC	\$ 11.00	
Sewerage Services	- Phosphorous (Total Phosphorous)	FC	\$ 2.00	
Sewerage Services	- Polynuclear aromatic hydrocarbons	FC	\$ 23.00	
Sewerage Services	- Selenium	FC	\$ 78.00	
Sewerage Services	- Silver	FC	\$ 2.00	
Sewerage Services	- Sulphate (SO4)	FC	\$ 1.00	
Sewerage Services	- Sulphide	FC	\$ 2.00	
Sewerage Services	- Sulphite	FC	\$ 2.00	
Sewerage Services	- Suspended Solids (SS)	FC	\$ 1.00	
Sewerage Services	- Thiosulphate	FC	\$ 1.00	
Sewerage Services	- Tin	FC	\$ 11.00	
Sewerage Services	- Total Dissolved Solids (TDS)	FC	\$ 0.05	
Sewerage Services	- Uranium	FC	\$ 11.00	
Sewerage Services	- Zinc	FC	\$ 23.00	
Sewerage Services	Liquid Trade Waste Excess Mass Charge (\$) = (S - D) x Q x U 1000 Where: S = Concentration (mg/L) of substance in sample. D = Concentration (mg/L) of substance deemed to be present in domestic sewerage. Q = Volume (kl) of liquid trade waste discharged to the sewerage system. U = Unit prices (\$/kg) for disposal of substance to the sewerage system.			
Sewerage Services	Non Compliance			
Sewerage Services	Non compliance PH charge	FC	K = 0.5	
Sewerage Services	(K = pH coefficient) Food Waste Disposal Charge			
Sewerage Services	for an existing hospital, nursing home or other eligible facility. The following additional food waste disposal charge will be payable annually. Food Waste Disposal Charge (\$) = B x UF Where: B = Number of beds in hospital or nursing home. UF = Annual unit price (\$/bed) for a food waste disposal unit at a hospital or nursing home. Where: UF = \$21.00/bed			
Sewerage Services	Treated Recycled Water			
Sewerage Services	- per kilolitre	FC	\$ 4.00	
Sewerage Services	Supply of Drainage Diagram			
Sewerage Services	- Domestic/Commercial Premises (Solicitor Enquiry Per Property)	PC	\$ 94.00	
Sewerage Services	- Sewer Diagram (new)	PC	\$ 175.00	
Sewerage Services	- Septic Tank (if required)	PC	\$ 175.00	
-			•	
Sewerage Services	- Amendment to Drainage Diagram	PC	\$ 175.00	
Village Bore	Village Bore Access			
Village Bore	- Village bore user access charge - Paid upfront for 12 months	PC	\$ 145.00	
Villege Deve	(not pro-rata if key returned within 12 months)	50	ć 150.00	
Village Bore	- Village bore Key deposit – refundable on return of the key	FC	\$ 150.00	F
Public Halls	Community Centre Hire for Local entertainment, concerts, public meetings, trade exhibitions, school functions (other than dinners), religious services, etc. where NO door charge is made (does not incl. use of kitchen or bar). Hire of facility is subject to terms and conditions. Community Centre furniture is not available for external hire. Community Centre furniture is not available for external hire.			
Public Halls	- Evening Hire (between 5.00pm & 1.00am)	PC	\$ 375.00	
Public Halls	- Day Hire (between 9.00am & 5.00pm)	PC	\$ 206.00	
Public Halls	- School & Sporting Presentations	PG	Nil	
Public Halls	Community Centre Hire for balls, weddings, luncheons, dinners etc. where food and beverages are served (includes use of the kitchen, bar & stage & a maximum of 48 hours hire). Hire of facility is subject to terms and conditions. Community Centre furniture is not available for external hire.			
Public Halls	- Hire	PC	\$ 761.00	
Public Halls	- School Age Dances / Disco's	PC	\$ 206.00	
Public Halls	Community Centre Meeting Room Hire (per day)			
Public Halls	- Meeting room (Chambers or Cadia Room)	PC	\$ 139.00	
Public Halls	- Shire charitable organisations and Service Clubs (Chambers or Cadia Room)	PC	\$ 57.00	
		DC	¢ 100.00	
Public Halls	- Hire of both Cadia Room and Chambers	PC	\$ 196.00	

Function/ Activity	Fee Name	Pricing Principle		Total Fee 2024/25	C II
Public Halls	Community Centre Meeting Room Hire (per annum)			2021/20	
Public Halls	- Meeting room (Chambers or Cadia Room) - School terms only	PC	\$	2,280.00	
Public Halls	- Shire charitable organisations and Service Clubs	PC	\$	627.00	
Public Halls	Community Centre Hire of Other Areas (per day)				
Public Halls	- Kitchen Hire	PC	\$	122.00	
Public Halls	- Bar Hire	PC	\$	60.00	
Public Halls	Rehearsals & Prior Entry				
Public Halls	- Up to 4 hours	PC	\$	49.00	
Public Halls	- 4 to 8 hours	PC	\$	60.00	
Public Halls	Cleaning		Ť		
Public Halls	- Cleaning Cost chargeable if facility is not left in a clean state by the Hirer.	FC	\$	532.00	
Public Halls	Security Deposit - Refundable				
Public Halls	- Security Deposit (Excl. Shire Charitable Organisations/ Pensioner Groups/Schools) or as otherwise determined by the General Manager	FC	\$	500.00	
Public Halls	- Security Deposit (Shire Charitable Organisations/ Pensioner Groups/Schools) or as otherwise determined by the General Manager	FC	\$	100.00	
Public Libraries	Blayney Library Fees as recommended by Central West Libraries				
Public Libraries	- Photocopies B&W (per copy)	PC	\$	0.20	
Public Libraries	- Photocopies A4 Colour (per copy)	PC	\$	1.00	
Public Libraries	- Photocopies A3 Colour (per copy)	PC	\$	2.00	
Public Libraries	- East Borrower Card	PC PC	\$	2.00	
					_
Public Libraries	- Lost or damaged material – replacement cost and processing fee	PC	\$	25.00	
Public Libraries	- Inter Library Loans: Search fee	PC	\$	5.50	
Public Libraries	- Local studies research - first hour free then per hour	PC	\$	40.00	
Public Libraries	- Exam Invigilation - per hour	PC	\$	75.00	
CentrePoint	CentrePoint The General Manager has the authority to reduce fees for promotional campaigns				
CentrePoint	Casual Admission Fees				
CentrePoint	Casual Swim				
CentrePoint	- Adult	РС	\$	7.00	
CentrePoint	- Concession	PC	\$	5.00	_
CentrePoint	- Child (under 18)	PC	\$	5.00	
CentrePoint	- Child (under 3 with a paying adult)	PG		No charge	
			-	18.00	
CentrePoint	- Family (Up to 2 adults and all children at one address)	PC	\$	18.00	
CentrePoint	Gym & Classes Casual Entry		-	10.00	
CentrePoint	- Adult	PC	\$	16.00	
CentrePoint	- Concession (Student & Senior)	PC	\$	11.00	
CentrePoint	- Healthy Life for Life & Gentle Tai Chi	PC	\$	8.00	
CentrePoint	Dry Courts Casual Entry				
CentrePoint	- All Ages per person	PC	\$	4.00	
CentrePoint	Gym Induction/Fitness Assessment				
CentrePoint	Complimentary when signing up - includes one 30 minute induction	PG			
CentrePoint	Gym Program & or PT (One Hour)				
CentrePoint	- All Ages	PC	\$	68.00	
CentrePoint	Group Training Rate - 60 Mins (max 4 clients)		+	00.00	
CentrePoint	- 2 Client (per person)	PC	\$	33.00	
CentrePoint		PC PC	\$	28.00	
	- 3 Client (per person)				-
CentrePoint	- 4 Client (per person)	PC	\$	23.00	
CentrePoint	Crèche (per session)		4		
CentrePoint	- Per Child	PC	\$	4.00	
CentrePoint	Short Term Options (Valid to 30 June 2022)		1		
	Pool Access - Includes Aqua Aerobics				
CentrePoint		РС	\$	71.00	
CentrePoint CentrePoint	Pool Access - Includes Aqua Aerobics	PC PC	\$ \$	71.00 48.00	
CentrePoint CentrePoint CentrePoint	Pool Access - Includes Aqua Aerobics - Adult - 10 Visit Pass				
CentrePoint CentrePoint CentrePoint CentrePoint	Pool Access - Includes Aqua Aerobics - Adult - 10 Visit Pass - Concession (Child, Student & Senior)				
CentrePoint CentrePoint CentrePoint CentrePoint CentrePoint	Pool Access - Includes Aqua Aerobics - Adult - 10 Visit Pass - Concession (Child, Student & Senior) Full Centre Access (Gym, Classes, Pool and Dry Courts) - Adult - 10 Visit Pass	РС	\$ \$	48.00	
CentrePoint CentrePoint CentrePoint CentrePoint CentrePoint CentrePoint CentrePoint	Pool Access - Includes Aqua Aerobics - Adult - 10 Visit Pass - Concession (Child, Student & Senior) Full Centre Access (Gym, Classes, Pool and Dry Courts) - Adult - 10 Visit Pass - Concession (Child, Student & Senior)	PC PC	\$	48.00 163.00	
CentrePointCentrePointCentrePointCentrePointCentrePointCentrePointCentrePointCentrePointCentrePointCentrePointCentrePoint	Pool Access - Includes Aqua Aerobics - Adult - 10 Visit Pass - Concession (Child, Student & Senior) Full Centre Access (Gym, Classes, Pool and Dry Courts) - Adult - 10 Visit Pass - Concession (Child, Student & Senior) Gym & Class Access	PC PC PC	\$ \$ \$	48.00 163.00 118.00	
CentrePoint CentrePoint CentrePoint CentrePoint CentrePoint CentrePoint CentrePoint CentrePoint CentrePoint	Pool Access - Includes Aqua Aerobics - Adult - 10 Visit Pass - Concession (Child, Student & Senior) Full Centre Access (Gym, Classes, Pool and Dry Courts) - Adult - 10 Visit Pass - Concession (Child, Student & Senior) Gym & Class Access - Adult - 10 Visit Pass - Concession (Child, Student & Senior) Gym & Class Access - Adult - 10 Visit Pass	PC PC PC PC	\$ \$ \$ \$ \$	48.00 163.00 118.00 118.00	
CentrePointCentrePointCentrePointCentrePointCentrePointCentrePointCentrePointCentrePointCentrePointCentrePointCentrePointCentrePointCentrePointCentrePointCentrePoint	Pool Access - Includes Aqua Aerobics - Adult - 10 Visit Pass - Concession (Child, Student & Senior) Full Centre Access (Gym, Classes, Pool and Dry Courts) - Adult - 10 Visit Pass - Concession (Child, Student & Senior) Gym & Class Access - Adult - 10 Visit Pass - Concession (Child, Student & Senior) Gym & Class Access - Adult - 10 Visit Pass - Concession (Child, Student & Senior)	PC PC PC	\$ \$ \$	48.00 163.00 118.00	
CentrePoint CentrePoint CentrePoint CentrePoint CentrePoint CentrePoint CentrePoint CentrePoint CentrePoint CentrePoint CentrePoint	Pool Access - Includes Aqua Aerobics - Adult - 10 Visit Pass - Concession (Child, Student & Senior) Full Centre Access (Gym, Classes, Pool and Dry Courts) - Adult - 10 Visit Pass - Concession (Child, Student & Senior) Gym & Class Access - Adult - 10 Visit Pass - Concession (Child, Student & Senior) Gym & Class Access - Adult - 10 Visit Pass - Concession (Child, Student & Senior)	PC PC PC PC PC PC	\$ \$ \$ \$ \$	48.00 163.00 118.00 118.00 96.00	
CentrePoint	Pool Access - Includes Aqua Aerobics - Adult - 10 Visit Pass - Concession (Child, Student & Senior) Full Centre Access (Gym, Classes, Pool and Dry Courts) - Adult - 10 Visit Pass - Concession (Child, Student & Senior) Gym & Class Access - Adult - 10 Visit Pass - Concession (Child, Student & Senior) Gym & Class Access - Adult - 10 Visit Pass - Concession (Child, Student & Senior) Concession (Child, Student & Senior) Concession - Class only membership - Concession - 3 months	PC PC PC PC	\$ \$ \$ \$ \$	48.00 163.00 118.00 118.00	
CentrePoint CentrePoint CentrePoint CentrePoint CentrePoint CentrePoint CentrePoint CentrePoint CentrePoint CentrePoint CentrePoint CentrePoint CentrePoint CentrePoint	Pool Access - Includes Aqua Aerobics - Adult - 10 Visit Pass - Concession (Child, Student & Senior) Full Centre Access (Gym, Classes, Pool and Dry Courts) - Adult - 10 Visit Pass - Concession (Child, Student & Senior) Gym & Class Access - Adult - 10 Visit Pass - Concession (Child, Student & Senior) Gym & Class Access - Adult - 10 Visit Pass - Concession (Child, Student & Senior) Concession - Class only membership - Concession - 3 months Memberships	PC PC PC PC PC PC	\$ \$ \$ \$ \$	48.00 163.00 118.00 118.00 96.00	
CentrePoint	Pool Access - Includes Aqua Aerobics - Adult - 10 Visit Pass - Concession (Child, Student & Senior) Full Centre Access (Gym, Classes, Pool and Dry Courts) - Adult - 10 Visit Pass - Concession (Child, Student & Senior) Gym & Class Access - Adult - 10 Visit Pass - Concession (Child, Student & Senior) Gym & Class Access - Adult - 10 Visit Pass - Concession (Child, Student & Senior) Concession (Child, Student & Senior) Concession - Class only membership - Concession - 3 months	PC PC PC PC PC PC	\$ \$ \$ \$ \$	48.00 163.00 118.00 118.00 96.00	
CentrePoint CentrePoint CentrePoint CentrePoint CentrePoint CentrePoint CentrePoint CentrePoint CentrePoint CentrePoint CentrePoint CentrePoint CentrePoint CentrePoint	Pool Access - Includes Aqua Aerobics - Adult - 10 Visit Pass - Concession (Child, Student & Senior) Full Centre Access (Gym, Classes, Pool and Dry Courts) - Adult - 10 Visit Pass - Concession (Child, Student & Senior) Gym & Class Access - Adult - 10 Visit Pass - Concession (Child, Student & Senior) Gym & Class Access - Adult - 10 Visit Pass - Concession (Child, Student & Senior) Concession - Class only membership - Concession - 3 months Memberships	PC PC PC PC PC PC	\$ \$ \$ \$ \$	48.00 163.00 118.00 118.00 96.00	
CentrePoint	Pool Access - Includes Aqua Aerobics - Adult - 10 Visit Pass - Concession (Child, Student & Senior) Full Centre Access (Gym, Classes, Pool and Dry Courts) - Adult - 10 Visit Pass - Concession (Child, Student & Senior) Gym & Class Access - Adult - 10 Visit Pass - Concession (Child, Student & Senior) Gym & Class Access - Adult - 10 Visit Pass - Concession (Child, Student & Senior) Concession - Class only membership - Concession - 3 months Memberships Aquatic Membership - Includes Aqua Aerobics	PC PC PC PC PC PC	\$ \$ \$ \$ \$ \$ \$ \$ \$ \$ \$ \$ \$ \$ \$ \$ \$ \$ \$	48.00 163.00 118.00 118.00 96.00 146.00	
CentrePoint	Pool Access - Includes Aqua Aerobics - Adult - 10 Visit Pass - Concession (Child, Student & Senior) Full Centre Access (Gym, Classes, Pool and Dry Courts) - Adult - 10 Visit Pass - Concession (Child, Student & Senior) Gym & Class Access - Adult - 10 Visit Pass - Concession (Child, Student & Senior) Gym & Class Access - Adult - 10 Visit Pass - Concession (Child, Student & Senior) Concession - Class only membership - Concession - Class only membership - Concession - 3 months Memberships Aquatic Membership - Includes Aqua Aerobics - Concession (Child, Student & Senior) Upfront p.a - Concession (Child, Student & Senior) FN Direct Debit	PC PC PC PC PC PC PC PC PC	\$ \$ \$ \$ \$ \$ \$ \$ \$ \$ \$ \$ \$ \$ \$ \$ \$ \$ \$	48.00 163.00 118.00 118.00 96.00 146.00 584.00 23.00	
CentrePoint	Pool Access - Includes Aqua Aerobics - Adult - 10 Visit Pass - Concession (Child, Student & Senior) Full Centre Access (Gym, Classes, Pool and Dry Courts) - Adult - 10 Visit Pass - Concession (Child, Student & Senior) Gym & Class Access - Adult - 10 Visit Pass - Concession (Child, Student & Senior) Gym & Class Access - Adult - 10 Visit Pass - Concession (Child, Student & Senior) Concession - Class only membership - Concession - Class only membership - Concession - 3 months Memberships Aquatic Membership - Includes Aqua Aerobics - Concession (Child, Student & Senior) Upfront p.a - Concession (Child, Student & Senior) FN Direct Debit - Adult - Upfront	PC PC PC PC PC PC PC PC PC PC	\$ \$ \$ \$ \$ \$ \$ \$ \$ \$ \$ \$ \$ \$ \$ \$ \$ \$ \$	48.00 163.00 118.00 118.00 96.00 146.00 584.00 23.00 697.00	
CentrePoint	Pool Access - Includes Aqua Aerobics - Adult - 10 Visit Pass - Concession (Child, Student & Senior) Full Centre Access (Gym, Classes, Pool and Dry Courts) - Adult - 10 Visit Pass - Concession (Child, Student & Senior) Gym & Class Access - Adult - 10 Visit Pass - Concession (Child, Student & Senior) Gym & Class Access - Adult - 10 Visit Pass - Concession (Child, Student & Senior) Concession - Class only membership - Concession - Class only membership - Concession - 3 months Memberships Aquatic Membership - Includes Aqua Aerobics - Concession (Child, Student & Senior) Upfront p.a - Concession (Child, Student & Senior) FN Direct Debit	PC PC PC PC PC PC PC PC PC	\$ \$ \$ \$ \$ \$ \$ \$ \$ \$ \$ \$ \$ \$ \$ \$ \$ \$ \$	48.00 163.00 118.00 118.00 96.00 146.00 584.00 23.00	

Function/ Activity	Fee Name	Pricing Principle		Total Fee 2024/25	GST Incl
CentrePoint	Fitness Membership (Gym and classes)				
CentrePoint	- Concession (Child, Student & Senior) Upfront p.a	PC	\$	651.00	±
CentrePoint	- Concession (Child, Student & Senior) Direct Debit	PC	\$	24.00	±
CentrePoint	- Adult - Upfront p.a	PC	\$	809.00	±
CentrePoint	- Adult - FN Direct Debit	PC	\$	31.00	±
CentrePoint	- Family (2 adults and 3 children) Upfront p.a	PC	\$	1,629.00	±
CentrePoint	- Family (2 adults and 3 children) FN Direct Debit	PC	\$	62.00	±
CentrePoint	CentrePoint Membership (Gym, Pool, Classes, Dry Courts)				
CentrePoint	- Concession (Child, Student & Senior) Upfront p.a	PC	\$	842.00	±
CentrePoint	- Concession (Child, Student & Senior) FN Direct Debit	PC	\$	31.00	±
CentrePoint	- Adult - Upfront p.a	PC	\$	1,179.00	±
CentrePoint	- Adult - FN Direct Debit	PC	\$	45.00	±
CentrePoint	- Family (2 adults and 3 children) Upfront p.a	PC	\$	2,022.00	±
CentrePoint	- Family (2 adults and 3 children) FN Direct Debit	PC	\$	79.00	±
CentrePoint	Joining Fee	D C	ć	22.00	
CentrePoint	- Fitness & CentrePoint Memberships	PC	\$	23.00	±
CentrePoint	Fob fee & replacement Fob	FC	\$	11.00	±
CentrePoint	Fitness Passport	D C			
CentrePoint	- Swim/Gym/Class per visit per holder	PC			±
CentrePoint	Swimming Lessons				
CentrePoint	Swimming Lessons (includes entry fee for child)		6	245.00	
CentrePoint	- Swimming Lessons - Per Child for 12 week block - Upfront	PC	\$	215.00	±
CentrePoint	- Swimming Lessons - Per Child for 12 week block - FN Direct Debit	PC	\$	36.00	±
CentrePoint	Swim Squad - School Term (12 weeks)	D C	ć	100.00	
CentrePoint	- 1 Session per week - Upfront	PC	\$	108.00	±
CentrePoint	- 1 Session per week - FN Direct Debit	PC	\$	18.00	±
CentrePoint	- 2 Sessions per week - Upfront	PC	\$	215.00	±
CentrePoint	- 2 Sessions per week - FN Direct Debit	PC	\$	36.00	±
CentrePoint	Private Lessons 1:1 (12 weeks)	DC.	ć	606.00	
CentrePoint	- Learn to swim per half hour - Upfront	PC	\$	606.00	±
CentrePoint	- Learn to swim per half hour - FN Direct Debit	PC	\$	101.00	±
CentrePoint	Miscellaneous	DC.			
CentrePoint	Promotion / memberships specials - as approved by General Manager	PC			
CentrePoint	Instructors	DC.	ć	FC 00	-
CentrePoint	- LTS instructor per hour	PC	\$	56.00	±
CentrePoint	Venue Hire				
CentrePoint	Scout Hall and Aerobic Room Venue Hire	DC	ć	22.00	-
CentrePoint	- Per Hour	PC	\$	33.00 112.00	±
CentrePoint CentrePoint	- Half Day (3-5hours)	PC PC	\$ \$	225.00	± ±
CentrePoint	- Full Day Dry Courts Hire	PC	Ş	225.00	-
CentrePoint	- Per 1/2 Court per hour	PC	\$	28.00	±
CentrePoint	- Per Court per hour	PC PC	ې د	56.00	±
CentrePoint	- Per Court per 1/2 day	PC PC	\$ \$	135.00	±
CentrePoint	- Per Court per full day	PC	\$	225.00	÷ ±
CentrePoint	Lane Hire	FC	ې	225.00	<u> </u>
CentrePoint	- 1 Lane per hour	РС	\$20) + Pool Entry	±
Centrer Onit	CentrePoint Birthday Parties	FC	720	5 FOOTENTLY	- -
CentrePoint	Minimum 15 Children per Booking				
CentrePoint	- Catered per child	PC	\$	25.00	±
CentrePoint	- Non catered per child	PC PC	\$ \$	18.00	- +
CentrePoint	NSW Companion Card Entry		Ŷ	10.00	<u> </u>
CentrePoint	- Entry for person who shows NSW Companion Card	PG		No charge	
CentrePoint	NDIS Fees				
CentrePoint	- Services and prices as per NDIS support catalogue	PG		No charge	
centrer onne	Definitions				
CentrePoint	Deminicions				
CentrePoint	Family: Members must reside at the same address, must be immediate family				
CentrePoint CentrePoint	Family: Members must reside at the same address, must be immediate family, children must be under 18 years of age				
CentrePoint	children must be under 18 years of age				
CentrePoint CentrePoint	children must be under 18 years of age Concession: Must hold and present a valid concession card				
CentrePoint	children must be under 18 years of ageConcession: Must hold and present a valid concession cardStudent: A full time high school, tertiary/uni or TAFE student. Valid student card must				
CentrePoint CentrePoint CentrePoint	children must be under 18 years of age Concession: Must hold and present a valid concession card Student: A full time high school, tertiary/uni or TAFE student. Valid student card must be presented.				
CentrePoint CentrePoint CentrePoint Sporting Grounds	 children must be under 18 years of age Concession: Must hold and present a valid concession card Student: A full time high school, tertiary/uni or TAFE student. Valid student card must be presented. Sporting Grounds 				
CentrePoint CentrePoint CentrePoint Sporting Grounds Sporting Grounds	 children must be under 18 years of age Concession: Must hold and present a valid concession card Student: A full time high school, tertiary/uni or TAFE student. Valid student card must be presented. Sporting Grounds All Schools 	PC	\$	280.00	
CentrePoint CentrePoint CentrePoint Sporting Grounds Sporting Grounds Sporting Grounds	 children must be under 18 years of age Concession: Must hold and present a valid concession card Student: A full time high school, tertiary/uni or TAFE student. Valid student card must be presented. Sporting Grounds All Schools St Joseph's Primary School 	PC PC	\$		
CentrePoint CentrePoint CentrePoint Sporting Grounds Sporting Grounds Sporting Grounds Sporting Grounds	children must be under 18 years of age Concession: Must hold and present a valid concession card Student: A full time high school, tertiary/uni or TAFE student. Valid student card must be presented. Sporting Grounds All Schools - St Joseph's Primary School - Heritage Schools Group	РС	\$	280.00	±
CentrePoint CentrePoint CentrePoint Sporting Grounds Sporting Grounds Sporting Grounds Sporting Grounds Sporting Grounds	 children must be under 18 years of age Concession: Must hold and present a valid concession card Student: A full time high school, tertiary/uni or TAFE student. Valid student card must be presented. Sporting Grounds All Schools St Joseph's Primary School Heritage Schools Group Blayney High School 	PC PC	\$ \$	280.00 1,051.00	± ±
CentrePoint CentrePoint CentrePoint Sporting Grounds Sporting Grounds Sporting Grounds Sporting Grounds Sporting Grounds Sporting Grounds	 children must be under 18 years of age Concession: Must hold and present a valid concession card Student: A full time high school, tertiary/uni or TAFE student. Valid student card must be presented. Sporting Grounds All Schools St Joseph's Primary School Heritage Schools Group Blayney High School Millthorpe Public School (Redmond Oval) 	РС	\$	280.00	±
CentrePoint CentrePoint CentrePoint Sporting Grounds Sporting Grounds Sporting Grounds Sporting Grounds Sporting Grounds Sporting Grounds Sporting Grounds	 children must be under 18 years of age Concession: Must hold and present a valid concession card Student: A full time high school, tertiary/uni or TAFE student. Valid student card must be presented. Sporting Grounds All Schools St Joseph's Primary School Heritage Schools Group Blayney High School Millthorpe Public School (Redmond Oval) King George Oval Seasonal Hire 	PC PC PC	\$ \$ \$	280.00 1,051.00 563.00	± ± ±
CentrePoint CentrePoint CentrePoint Sporting Grounds Sporting Grounds Sporting Grounds Sporting Grounds Sporting Grounds Sporting Grounds Sporting Grounds Sporting Grounds	children must be under 18 years of age Concession: Must hold and present a valid concession card Student: A full time high school, tertiary/uni or TAFE student. Valid student card must be presented. Sporting Grounds All Schools - St Joseph's Primary School - Heritage Schools Group - Blayney High School - Millthorpe Public School (Redmond Oval) King George Oval Seasonal Hire - Cricket	PC PC PC PC	\$ \$ \$ \$	280.00 1,051.00 563.00 785.00	± ± ±
CentrePoint CentrePoint CentrePoint Sporting Grounds Sporting Grounds Sporting Grounds Sporting Grounds Sporting Grounds Sporting Grounds Sporting Grounds Sporting Grounds Sporting Grounds	 children must be under 18 years of age Concession: Must hold and present a valid concession card Student: A full time high school, tertiary/uni or TAFE student. Valid student card must be presented. Sporting Grounds All Schools St Joseph's Primary School Heritage Schools Group Blayney High School Millthorpe Public School (Redmond Oval) King George Oval Seasonal Hire Cricket Junior Rugby League 	PC PC PC PC PC PC	\$ \$ \$ \$ \$	280.00 1,051.00 563.00 785.00 1,058.00	± ± ± ±
CentrePoint CentrePoint CentrePoint Sporting Grounds Sporting Grounds Sporting Grounds Sporting Grounds Sporting Grounds Sporting Grounds Sporting Grounds Sporting Grounds	children must be under 18 years of age Concession: Must hold and present a valid concession card Student: A full time high school, tertiary/uni or TAFE student. Valid student card must be presented. Sporting Grounds All Schools - St Joseph's Primary School - Heritage Schools Group - Blayney High School - Millthorpe Public School (Redmond Oval) King George Oval Seasonal Hire - Cricket	PC PC PC PC	\$ \$ \$ \$	280.00 1,051.00 563.00 785.00	± ± ±

Function/ Activity	Fee Name	Pricing Principle	Total Fee 2024/25		GST Incl
Sporting Grounds	Redmond Oval Seasonal Hire				
Sporting Grounds	- Senior Cricket	PC	\$	760.00	±
Sporting Grounds	- Junior Cricket	PC	\$	760.00	±
Sporting Grounds	- Junior Soccer	PC	\$	1,058.00	±
Sporting Grounds	- Senior Soccer	PC	\$	1,137.00	±
Sporting Grounds	- Millthorpe Junior Rugby Union (inc. Blayney based-Gala Day)	РС	\$	699.00	±
Sporting Grounds	Dakers/Napier Oval Seasonal Hire				
	Per facility (Dakers Oval or Napier Oval)	DC	ć	F 2F 00	-
Sporting Grounds	- Cricket	PC	\$	535.00	± +
Sporting Grounds	- Junior Soccer	PC	\$	1,058.00	±
Sporting Grounds	- Senior Soccer	PC	\$	1,137.00	±
Sporting Grounds	Stillingfleet Courts Seasonal Hire	DC	ć	1 1 2 1 0 0	-
Sporting Grounds	- Blayney Netball Association Blayney Tennis Courts Seasonal Hire	PC	\$	1,121.00	±
Sporting Grounds		PC	\$	1,121.00	±
Sporting Grounds	- Blayney Tennis Courts (Blayney Tennis Club) Millthorpe Tennis Courts	PC	Ş	1,121.00	<u> </u>
Sporting Grounds	- Millthorpe Tennis Courts (Millthorpe Tennis Club)	PC	\$	1 1 2 1 0 0	±
Sporting Grounds		PC PC	\$ \$	1,121.00	±
Sporting Grounds	- Coaching Clinics Seasonal Hire	PC		1,520.00 ice at GM	I
Sporting Grounds	- Coaching Clinics Casual Hire	PC		iscretion	±
	Other Blavney Shire Pecreation Grounds			scretion	
Sporting Grounds	Other Blayney Shire Recreation Grounds				
	(Excludes Blayney and Millthorpe Grounds)	DC	ć	E2E 00	+
Sporting Grounds	- Annual Fee per Ground Specific Event - Redmond Oval	PC	\$	535.00	±
Sporting Grounds		DC	ć	2,666,00	-
Sporting Grounds	- Millthorpe Markets Incl. cleaning of amenities, line marking etc.	PC	\$	2,666.00	±
Sporting Grounds	Casual Hire (per day or part thereof) Redmond Oval	DC	6	702.00	+
Sporting Grounds	- Casual Hire (incl. Toilets/Change rooms/Canteen)	PC	\$	703.00	I
Sporting Grounds	PLUS Cleaning Deposit	FC	\$	208.00	
Sporting Grounds	PLUS Key Deposit	FC	\$	100.00	
Sporting Grounds	PLUS Power & Lighting (as requested)	РС	\$	240.00	±
Sporting Grounds	King George Oval Casual Hire (per day or part thereof)		4	704.00	
Sporting Grounds	- Casual Hire (inc Toilets/Change rooms/Canteen)	PC	\$	704.00	±
Sporting Grounds	PLUS Cleaning Deposit	FC	\$	208.00	
Sporting Grounds	PLUS Key Deposit	FC	Ş	100.00	
Sporting Grounds	PLUS Power & Lighting (as requested)	PC	\$	240.00	±
Sporting Grounds	Napier Oval Casual Hire (per day or part thereof)				
Sporting Grounds	- Casual Hire (incl. Toilets/Change rooms)	PC	\$	653.00	±
Sporting Grounds	PLUS Cleaning Deposit	FC	\$	208.00	
Sporting Grounds	PLUS Key Deposit	FC	\$	100.00	
Sporting Grounds	PLUS Power & Lighting (as requested)	PC	\$	240.00	±
Sporting Grounds	Dakers Oval Casual Hire (per day or part thereof)				
Sporting Grounds	- Casual Hire	PC	\$	520.00	±
Sporting Grounds	PLUS Cleaning Deposit	FC	\$	208.00	
Sporting Grounds	PLUS Key Deposit	FC	\$	100.00	
Sporting Grounds	Blayney Shire Recreation Grounds Casual Hire (per day or part thereof)				
Sporting Grounds	Excludes Blayney and Millthorpe Grounds				
Sporting Grounds	- Casual Hire (inc Toilets)	PC	\$	520.00	±
Sporting Grounds	PLUS Cleaning Deposit	FC	\$	100.00	
Sporting Grounds	PLUS Key Deposit	FC	\$	100.00	
Sporting Grounds	All Recreational Facilities / Open Space e.g. Heritage Park				
Sporting Grounds	- Booking Cancellation Fee (all facilities)	PC	\$	116.00	±
Sporting Grounds	- Personal Training Facility Access Charge for all Parks, Gardens &	РС	\$	162.00	±
	Outdoor Facilities (excluding King George Oval & Redmond Oval)	FC	Ŷ	102.00	-
Sporting Grounds	PLUS Key Deposit	FC	\$	100.00	
Sporting Grounds	- Not for profit Community Service events (at GM discretion)	PC	Con	itract Price	±
Sporting Grounds	- Fobs (King George Oval, Dakers Oval, CWELC & Redmond Oval)	FC	ć	52.00	±
Sporting Grounds	also available for the tank to refill at the water recycle plant.	FC	\$	52.00	Ŧ
	Blayney Showground Seasonal Hire (includes Pavilion)				
	*Security Deposit is refundable as per Conditions of Hire.				
	**Includes provision of one annual event so long as collectively this does not exceed				
Blayney Showground	the permitted number of days allowed under the user agreement. Other costs				
	associated with provision of an annual event remain subject to additional costs if				
	applicable in accordance with the scheduled fees below.				
Blayney Showground	- Annual Hire Fee: Junior groups (includes Gator & Rake Fee) (to 30 June)**	PC	\$	1,197.00	±
Playpay Shawaraund		DC	ć	1 060 00	-
Blayney Showground	- Annual Hire Fee: Senior Groups (includes Gator & Rake Fee) (to 30 June)**	PC	\$	1,969.00	±
Blayney Showground	- Blayney Harness Racing Trainers	РС	\$	314.00	±
Blayney Showground	- Individual/Group Horse Riders (Outdoor Arena's only)	РС	Con	tract Price	±
, , ,	PLUS Security Deposit at GM discretion	50		tro at Data	
Blayney Showground	(keys, cleaning, utilities or Damages)*	FC	Con	tract Price	
Blayney Showground	PLUS Additional Gator and Rake Fee	РС	\$	463.00	±
<u> </u>	- Additional Hire Days	PC	\$	145.00	±
Blayney Showground					

Function/ Activity	Fee Name	Pricing Principle	Total Fee 2024/25	GST Incl
Blayney Showground	Casual Hire (per day of part thereof)			
Blayney Showground	Central West Equestrian and Livestock Centre			
Blayney Showground	- Livestock/Equestrian Sales and Shows	PC	\$ 2,634.00	±
Blayney Showground	- Individual Accredited Coaching Clinics	PC	\$ 301.00	±
Blayney Showground	- Surface Preparation (Watering and Raking Only)	PC	\$ 602.00	±
Blayney Showground	- Surface (Fill, Refill, Spreading and Removal) - Hire of Gator (per hour)	PC PC	Contract Price \$ 161.00	± ±
Blayney Showground Blayney Showground	- Hire of Rake (per hour)	PC PC	\$ 36.00	±
Blayney Showground	- Lights (per hour)	PC	\$ 30.00	±
Blayney Showground	- Pavilion Hire	PC	\$ 486.00	±
Blayney Showground	- Individual/Group Horse Riders (per hour minimum 2 hours) for up to 5 Horse Riders	PC	\$ 116.00	±
Blayney Showground	PLUS Security Deposit at GM discretion (keys, cleaning, utilities or Damages)*	FC	Contract Price	
Blayney Showground	Special Events			
Blayney Showground	- Blayney A & P Association Show	РС	\$ 2,185.00	±
Blayney Showground	- Blayney Harness Racing	PC	\$ 993.00	±
Blayney Showground	- Special Events hosted by Seasonal Hire User Groups (Regional)	РС	\$ 2,185.00	±
	PLUS Security Deposit at GM discretion	50		
Blayney Showground	(keys, cleaning, utilities or Damages)*	FC	Contract Price	±
Blayney Showground	- Other Events (National, State and Regional)	РС	Contract Price	±
All Ovals and Facilities	All Ovals and Facilities	РС		
All Ovals and Facilities	- Other Event (at GM Discretion)	РС	Contract Price	±
Mining, Manufacturing & Construction	Outstanding Notice s.735A Certificate			
Mining, Manufacturing & Construction	- Outstanding Notices Certificate	S**	\$ 120.00	
Transport & Communication	Contributions to Works – Council Programmed Works			
Transport & Communication	- Kerb & Guttering (per lineal metre)	R	50% of cost	
Transport & Communication	- Foot paving (per square metre)	R	50% of cost	
Transport & Communication	Recovery of Costs from adjacent owners in accordance with s.217 of the Roads Act, 1993.			
Transport &	Road Opening Permit			
Communication Transport &	- Minor works (Standard Design & TGS)	РС	\$ 87.00	
Communication Transport &	- When Council is PCA and applied for in conjunction other approval (plus 1	РС	\$ 87.00	
Communication Transport &	inspection) - When applied for when Council is not PCA or not in conjunction with other	PC	\$ 175.00	
Communication Transport &	approval (plus 1 inspection)			
Communication Transport &	- Non-standard works (Design and TGS by others) plus 1 inspection	PC	\$ 168.00	
Communication	- Per Inspection / Re Inspection	PC	\$ 140.00	±
Transport & Communication	- Assessment of filming event request (minor)	FC	\$ 458.00	±
Transport & Communication	- Assessment of filming event request (major (more than 1 day))	FC	\$ 2,288.00	±
Transport & Communication	Restoration Charge - Minimum Charge 5m ²			
Transport & Communication	- Concrete Road Pavements (per m ²)	FC	\$ 501.00	
Transport & Communication	- Concrete Footpaths (per m ²)	FC	\$ 201.00	
Transport & Communication	- Residential Driveways (per m ²)	FC	\$ 271.00	
Transport &	- Bitumen surface on all bases (per m ²)	FC	\$ 222.00	
Communication Transport &	- Gravel Roads / Footpaths (per m ²)	FC	\$ 142.00	
Communication Transport &	- Kerb & Gutter (per m)	FC	\$ 222.00	
Communication Transport &				
Communication Transport &	- Turfed Footpaths (per m ²)	FC	\$ 135.00	
Communication	Block paved Footpaths (per m ²) Visitor Information Contro Cofé (Per Loase Agreement)	FC	\$ 328.00	-
Economic Affairs	Visitor Information Centre Café (Per Lease Agreement)	FC	Market Rental	±

Function/ Activity	Fee Name	Pricing Principle	Total Fee 2024/25	GST Incl
	Private Works			
Economic Affairs	- Direct Costs including labour on-costs + 30% surcharge	FC	Full Cost + 30%	±
Economic Affairs	Gravel Sales			
Economic Affairs	- Uncrushed material (All Quarries)			
Economic Affairs	- Ex Pit (per tonne)	FC	\$ 15.00	±
Economic Affairs	- 0-9km (per tonne)	FC	\$ 24.00	- ±
Economic Affairs	- 10-19km (per tonne)	FC	\$ 30.00	±
Economic Affairs	- 20-29km (per tonne)	FC	\$ 35.00	±
Economic Affairs		гс	Ş 55.00	<u> </u>
	Crushed material inc. Rubble (Whites and Cadia)	50	ć 27.00	
Economic Affairs	- Ex Pit (per tonne)	FC	\$ 27.00	±
Economic Affairs	- 0-9km (per tonne)	FC	\$ 35.00	±
Economic Affairs	- 10-19km (per tonne)	FC	\$ 40.00	±
Economic Affairs	- 20-29km (per tonne)	FC	\$ 46.00	±
Economic Affairs	Wet Plant Hire Rates for Private Works (per hour during normal hours)			
Economic Affairs	- Water Cart	FC	\$ 206.00	±
Economic Affairs	- Grader Cat 12 Series	FC	\$ 274.00	±
Economic Affairs	- Loader	FC	\$ 215.00	±
Economic Affairs	- Backhoe	FC	\$ 236.00	±
Economic Affairs	- Roller Dynapac	FC	\$ 218.00	±
Economic Affairs	- Roller Multi Tyred	FC	\$ 264.00	±
Economic Affairs	- 2.7 Tonne Excavator + trailer	FC	\$ 139.00	±
Economic Affairs	- 5 Tonne Excavator hire	FC	\$ 145.00	±
			\$ 192.00	±
Economic Affairs	- Wing Mower (+tractor)	FC	•	
Economic Affairs	- Flail (+tractor)	FC	\$ 163.00	±
Economic Affairs	- Slasher (+tractor)	FC	\$ 193.00	±
Economic Affairs	- Tractor only	FC	\$ 141.00	±
Economic Affairs	- Front Deck Mower	FC	\$ 141.00	±
Economic Affairs	- Street Sweeper	FC	\$ 170.00	±
Economic Affairs	- Sewer Jetta (2 x Works Operators)	FC	\$ 363.00	±
Economic Affairs	- Pipe CTV Crawler (2x Works Operators)	FC	\$ 365.00	±
Economic Affairs	Truck Hire Rates			
Economic Affairs	- 12 Tonne Tipper	FC	\$ 220.00	±
Economic Affairs	- Truck + Dog Trailer (30tonne)	FC	\$ 263.00	±
	2013 Contributions Plan (repealed 13 January 2023. Only applies to developments		φ <u> </u>	
	where DA's were lodged prior to this date and contributions were imposed in the			
	subsequent development consent)			
Developer Contributions	Section 7.11 Contributions			
Developer Contributions	 Residential accommodation development resulting in additional dwelling or lot (per new dwelling or allotment) 	СР	\$ 7,721.00	
Developer Contributions	Heavy haulage developments			
Developer Contributions	- Regional Sealed Road (per ESA per km)	СР	\$ 0.25	
Developer Contributions	- Local Sealed Road (per ESA per km)	СР	\$ 0.56	
Developer Contributions	- Local Gravel Road (per ESA per km)	СР	\$ 0.28	
Developer Contributions	Section 7.12 Levies			
	- Development that is not type A or B and where the proposed cost of			
Developer Contributions	carrying out the development is more than \$100,000 and up to	СР	0.5% of that cost	
Developer Contributions	and including \$200,000 - Development that is not type A or B and where the proposed cost of	СР	1% of that cost	
	carrying out the development is more than \$200,000 2022 Contributions Plan (commenced 13 January 2023)		170 01 that cost	
	Note - 7.11 and Heavy Haulage Contributions are subject to change following			
	publication of the June Quarter CPI figures			
Developer Contributions	Section 7.11 Contributions			
Developer Contributions	 Residential accommodation development resulting in additional dwelling or lot (per new dwelling or allotment) 	СР	\$ 9,677.00	

Function/ Activity	Fee Name	Pricing Principle	Total Fee 2024/25	GST Incl
Developer Contributions	Heavy haulage developments			
Developer Contributions	- Regional Sealed Road (per ESA per km)	СР	\$ 0.54	
Developer Contributions	- Local Sealed Road (per ESA per km)	СР	\$ 0.69	
Developer Contributions	- Local Gravel Road (per ESA per km)	СР	\$ 0.54	
Developer Contributions	Section 7.12 Levies			
Developer Contributions	 Development that is not type A or B and where the proposed cost of carrying out the development is more than \$100,000 and up to and including \$200,000 	СР	0.5% of that cost	
Developer Contributions	 Development that is not type A or B and where the proposed cost of carrying out the development is more than \$200,000 	СР	1% of that cost	
Developer Contributions	LGA Sect. 64 - Water Management Act 2000 - s305 - Contributions for water supply Infrastructure			
Developer Contributions	 Developer Charges for Millthorpe Sewerage Scheme (per new dwelling or lot) 	СР	\$ 8,840.00	
Developer Contributions	- Developer Charges for Blavney Sewerage Scheme	СР	\$ 5,303.00	
Developer Contributions	 Notes to Developer Contributions 1. The development and implementation of a new Contribution Plan for Blayney Shire, under the provision of s.7.11 and s.7.12 of the Environmental Planning and Assessment Act 1979 was undertaken by Council in 2022. The Blayney Local Infrastructure Contribution Plan 2012 was adopted by Council on 12 September 2013. The Blayney Shire Local Infrastructure Contribution Plan 2022 was adopted by Council on 19 December 2022. 			

BLAYNEY SHIRE COUNCIL 91 Adelaide Street, Blayney PO Box 62 BLAYNEY NSW 2799 Email: council@blayney.nsw.gov.au